Vertical Cavity Surface Emitting Laser in Ceramic SOT-23 Package




Features

- 850nm VCSEL Technology
- High thermal stability
- Low drive current/high output intensity
- Narrow and concentric beam angle
- Ceramic SOT-23 Style Flat Lens Package



Technical Data



Absolute Maximum Ratings (T_A = 25° C unless otherwise noted)

Maximum Forward Peak Current	30 mA
Maximum Reverse Voltage	5 Volts
Storage Temperature	-40 to +125°C
Operating Temperature	-40 to +85° C
Soldering Lead Temperature	260° C for 10 Seconds
Max. Continuous Optical Power at 70°C	1.1 mW



Additional laser safety information can be found on the Optek website. See application #221. Classification is not marked on the device due to space limitations. See package outline for centerline of optical radiance. Operating devices beyond maximum rating may cause devices to exceed rated classification

Description

The OPV240 is a high performance 850nm VCSEL packaged for sensing applications. This product's combination of features including high speed, high output power and concentric beam makes it an ideal transmitter for integration into all types of position sensing equipment.

Applications include:

- Photoelectric Sensors
- Light Curtains
- Position Sensors
- Encoders

OPV240 Technical Data



SYMBOL	PARAMETER	MIN	ТҮР	МАХ	UNITS	TEST CONDITION
P _{OT}	Total Power Out	1.4		4.5	mW	I _F = 12 mA
I _{TH}	Threshold Current	2.0		5.5	mA	Note 1
V _F	Forward Voltage			2.15	V	I _F = 12 mA
I _R	Reverse Current			30	nA	V _R = 5 V
R _s	Series Resistance	14		40	ohms	Note 2
η	Slope Efficiency	0.17			mW/mA	Note 3
λ	Wavelength	830		860	nm	
Δλ	Optical Bandwidth			0.85	nm	
$\Delta\eta/\Delta T$	Temp Coefficient of Slope Efficiency		-0.40		%/°C	
θ	Beam Divergence		12		Degree	
$\Delta\lambda/\Delta T$	Temp Coefficient of Wavelength		0.06		nm/°C	(0° - 70° C)
$\Delta I_{TH} / \Delta T$	Temp Coefficient of Threshold Current		±1.5		mA	(0° - 70° C)
N _{ri}	Relative Intensity Noise		-123		dB/Hz	
$\Delta V_{\text{F}} / \Delta T$	Temperature Coefficient for V_{F}		-2.5		mV/°C	

Electrical/Optical Characteristics (at 25 °C unless otherwise specified)

NOTES:

Optek Technology, Inc.

(1) Threshold Current is based on the two line intersection method specified in Telcordia GR-468-Core. Line 1 from 6 mA to 8 mA. Line 2 from 0 mA to 2 mA.

(2) Series Resistance is the slope of the Voltage-Current line from 8 to 12 mA.

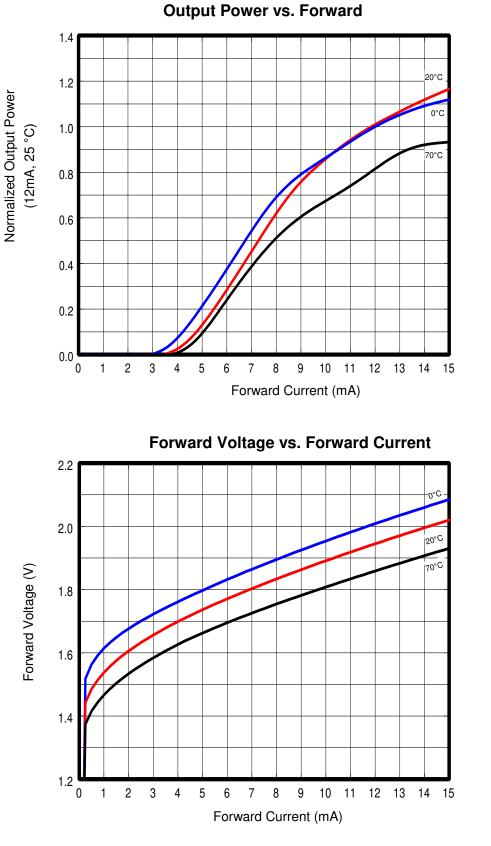
(3) Slope efficiency, is the slope of the best fit LI line from 8 mA above threshold to 12 mA.

Carrollton, Texas 75006

(972) 323-2200

OPV240 Technical Data



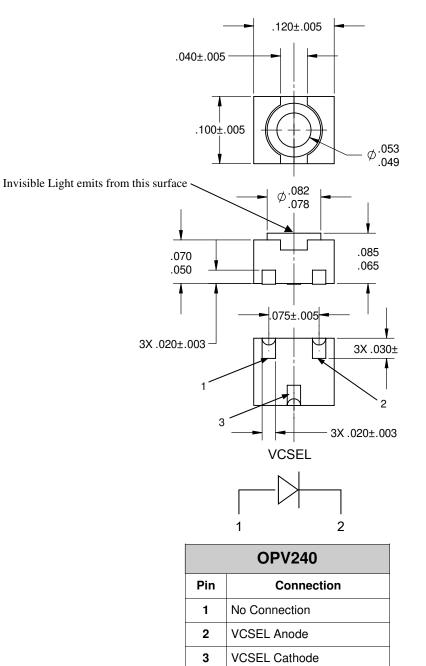


www.optekinc.com

OPV240 Technical Data



Mechanical Dimensions:



April 2005 Issue 3.3