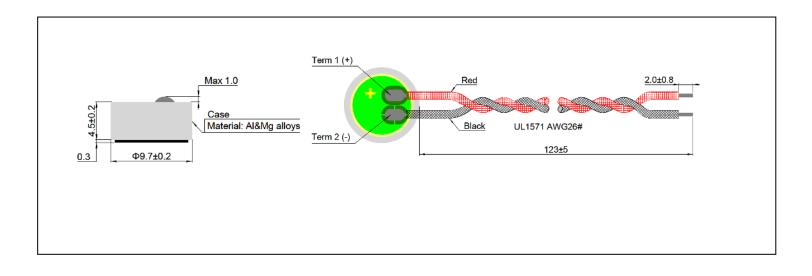


# Specification Part Number: TM141044



(Size 9.7mm x 4.5mm)

**RoHS Compliant** 



Revision	Date	Comments
Α	July 29, 2018	Initial Release

www.topshelfacoustics.com Please contact Top Shelf Acoustics for sales inquiries or integration assistance of your microphone at sales@tsacoustics.com or Miranda Ullrich at (P) 317.512.4569

#### 1. ELECTRICAL SPECIFICATIONS

Standard Conditions		Basic Test Conditions	
Temperature	5 to 35°C	Temperature	20 ± 2°C
Humidity	45 to 85%	Humidity	63 to 67%
Air Pressure	86 to 106kPa	Air Pressure	86 to 106kPa

	Parameter	SPEC	Unit
	Directional Characteristic	Omni Directional	_
	Sensitivity	-40±3	dB
	Impedance	1.5(Max)	kΩ
S/	N Ratio (A weighted network)	60typical)	dB
Maxir	num Input Sound Pressure Level	110 THD≤3%	dB
Standard Operating Voltage		5.0	Vdc
	Operating Voltage Range	1.0~10	Vdc
Decrease Voltage Characteristics (Vs=2.0 to 1.5V dc)		-3(Max)	dB
	Current Consumption	500	μA
	Standard Test Circuit	See Fig. 1	—
Frequency Response Characteristic		See Fig. 2	—
Memo Standard test condition		RL=1.5kΩ, Vs=5. (@f=1kHz, Pin= 0dB=1V/Pa,L=50	1Pa,

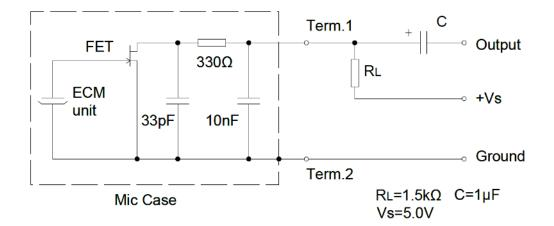
www.topshelfacoustics.com

Please contact Top Shelf Acoustics for sales inquiries or integration assistance of your microphone at sales@tsacoustics.com or Miranda Ullrich at (P) 317.512.4569

## 

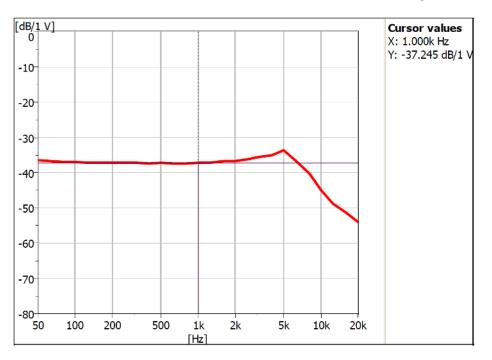
### 2. STANDARD TEST CIRCUIT





#### 3. TYPICAL FREQUENCY RESPONSE





www.topshelfacoustics.com

Please contact Top Shelf Acoustics for sales inquiries or integration assistance of your microphone at sales@tsacoustics.com or Miranda Ullrich at (P) 317.512.4569

#### 4. RELIABILITY

	ltem	Test conditions	Evaluation standard
1	Hi-Temp.Test	The microphone unit must be subjected to +80℃ for 100 hours and exposed to room temperature for 3 hours.	
2	Low-Temp.Test	The microphone unit must be subjected to -40℃ for 100 hours and exposed to room temperature for 3 hours.	
3	Humidity &Heat Test	The microphone unit must be subjected to +55℃, 85% RH-for 100 hours and exposed to room temp for 3 hours.	
4	Thermal Shock Test	The microphone unit must be subjected to following condition [+80 $\degree$ 0.5H $\rightarrow$ room temp 1H $\rightarrow$ -40 $\degree$ 0.5H $\rightarrow$ room temp 1H]at 10 cycles and exposed to room temp for 3 hours	After any of the tests, the sensitivity of the microphone unit shall not change more than $\pm 3$ dB from initial value and
5	Vibration Test	The microphone unit must be subjected to a procedure that it is vibrating for two hours from each of the three directions(x y z) with a frequency of 10-55Hz and a 1.52mm-high amplitude.	shall keep its initial operation and appearance.
6	Drop Test	The microphone unit must be subjected to a procedure that it is dropped on a slippery marble floor for 5 times from a 1.0-meter- height without package.	
7	Storage Temperature	<b>-30</b> ℃ <b>~+60</b> ℃	
8	Operating Temperature	<b>30℃~+60℃</b>	

#### **Additional Notes**

- 1) All the soldering procedures upon microphones must be completed in a heat sink device. The temperature of the soldering iron must be limited to 360°C±10°C and the soldering time should not exceed 3 seconds.
- 2) Operators, the soldering fixture and the soldering iron must be statically grounded under each soldering process.

#### www.topshelfacoustics.com

Please contact Top Shelf Acoustics for sales inquiries or integration assistance of your microphone at sales@tsacoustics.com or Miranda Ullrich at (P) 317.512.4569