

SGX Europe Sp. Z o.o. T: +48 (0) 32 438 4778 Building 11 Ligocka St. 103, 40-568 Katowice, Poland

E: sales.is@sgxsensortech.com www.sgxsensortech.com

# SGX-7H2S-100 Datasheet

# Industrial Hydrogen Sulphide (H<sub>2</sub>S) Sensor

# **PERFORMANCE**

I LIII OIIMANOL		
Output signal	1700 ± 400 nA / ppm	
Typical Baseline Range (pure air)	±0.5 ppm H <sub>2</sub> S equivalent	
T90 Response Time	< 60 seconds	
Measurement Range	0 - 100 ppm	
Maximum Overload	500 ppm	
Linearity	Linear	
Repeatability	< ±1% H₂S equivalent	
Recommended Load Resistor	10 ohms	
Resolution (Electronics dependent)	<0.1 ppm typical	

## **OPERATING CONDITIONS**

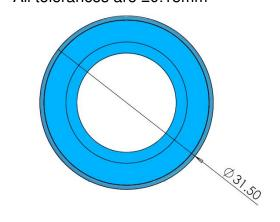
Temperature Range	-40°C to +50°C	
Pressure Range	800 to 1200 mbar	
Operating Humidity Range	15% to 90% RH	

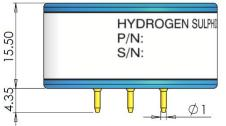
#### **LIFETIME**

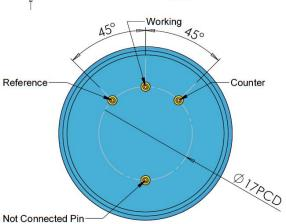
Long Term Output Drift	< 20% per annum	
Recommended Storage Temp	0°C to 20°C	
<b>Expected Operating Life</b>	> 24 months in air	

### **OUTLINE**

All dimensions are in mm All tolerances are ±0.15mm







SGX Europe Sp. Z o.o. Building 11 Ligocka St. 103, 40-568 Katowice, Poland

T: +48 (0) 32 438 4778

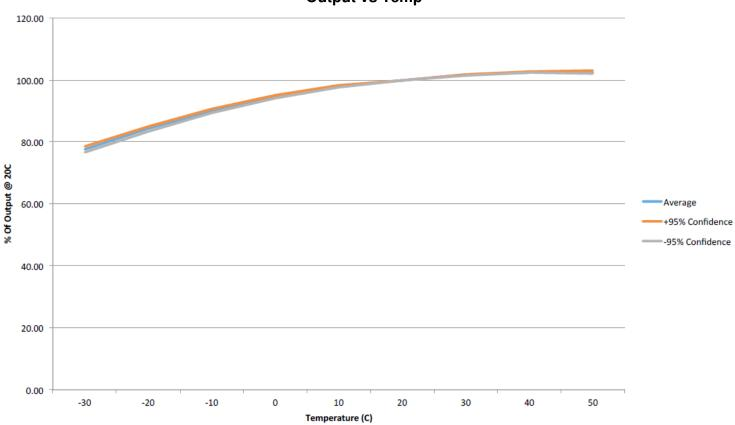
E: sales.is@sgxsensortech.com www.sgxsensortech.com

# **CROSS - SENSITIVITY DATA**

GAS	CONCENTRATION	SGX-7H2S-100
Carbon Monoxide	300ppm	< 3ppm
Sulphur Dioxide	5ppm	<1ppm
Nitrogen Dioxide	5ppm	<±0.5ppm
Nitric Oxide	50ppm	<1ppm
Hydrogen	500ppm	<1ppm
Chlorine	1ppm	0ppm
Ethylene	100ppm	0ppm
Carbon Dioxide	5000ppm	0ppm

<sup>\*</sup> See Important Notes

# **Output vs Temp**





SGX Europe Sp. Z o.o. T: +48 (0) 32 438 4778 Building 11 Ligocka St. 103. 40-568 Katowice, Poland

E: sales.is@sgxsensortech.com www.sgxsensortech.com

#### **IMPORTANT NOTES**

- 1) Do not glue or solder to the connector pins as this may damage the sensor and thereby invalidate the warranty, please use PSB sockets.
- 2) Details on recommended connector pins can be found in the Frequently Asked Questions within the Gas Sensor section of the SGX website.
- 3) All performance specifications are based upon the following environmental conditions: 20°C, 50% relative humidity, 101kPa.
- 4) Cross Sensitivity Data is for information only. Calibration is recommended with target gas as the accuracy of calibration and measurement cannot be ensured.
- 5) The cross sensitivities are including but not limited to the gases stated in the table. It may respond to other gases.
- 6) The cross sensitivities may fluctuate between ± 30% and may differ from batch to batch or across sensor's life time.
- 7) The device is designed to be RoHS compliant.
- 8) Poisoning sensors are designed to operate in a wide range of harsh environments and conditions. However, it is important that exposure to high concentrations of solvent vapours is avoided, both during storage, fitting into instrument and operation.
- 9) When using sensors on printed circuit boards (PCB's), degreasing agents should be used prior to the sensor being fitted.

By the nature of the technology used, any electrochemical gas sensor offered by SGX Europe Sp. z o.o. can potentially fail to meet specification without warning. SGX Europe Sp. z o.o. makes every effort to ensure the reliability of our products of this type, where life safety is a performance requirement of the product, we recommend that all sensors and instruments using these sensors are checked for response to gas before use. SGX Europe Sp. z o.o reserves the right to make product changes without notice. No liability is accepted for any consequential losses, injury or damage resulting from the use of this document or from any omissions or errors herein. The data is given for guidance only. It does not constitute a specification or an offer for sale. The products are always subject to a program of improvement and testing which may result in some changes in the characteristics quoted. As the products may be used by the client in circumstances beyond the knowledge and control of SGX Europe Sp. z o.o, we cannot give any warranty as to the relevance of these particulars to an application. It is the clients' responsibility to carry out the necessary tests to determine the usefulness of the products and to ensure their safety of operation in a particular application. Performance characteristics on this data sheet outline the performance of newly supplied sensors. Output signal can drift below the lower limit over.