

DS1402X 1-Wire Network Cables

BENEFITS AND FEATURES

- Coiled Cables Provide Flexible Connection to Connect <u>i</u>Buttons[®] and Capsule Products to 1-Wire[®] Networks
- Convenient, Off-the-Shelf Connectivity
- Multiple Connectors Maximize Battery Life

Momentary Contact Dwelled Contact Touch and Hold

- Optional Adhesive Pad Simplifies Mounting
- Extension Cable (DS1402-BR8+) Supports a Wider Range of Applications

ORDERING INFORMATION

DS1402D-DB8+	2.4m (8ft) cable
DS1402D-DR8+	2.4m (8ft) cable
DS1402-BP8+	2.4m (8ft) cable
DS1402-RP3+	0.9m (3ft) cable
DS1402-RP8+	2.4m (8ft) cable
DS1402-BR8+	2.4m (8ft) cable

+ Denotes a lead(Pb)-free/RoHS-compliant product.

DESCRIPTION

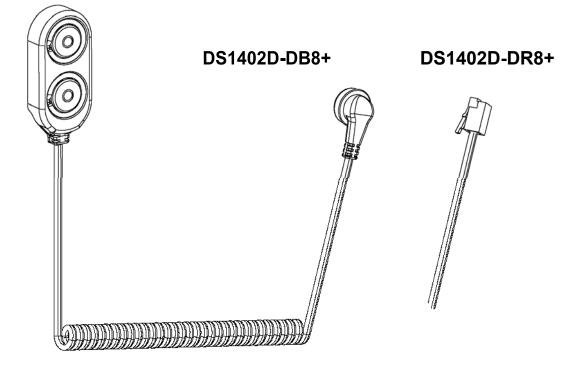
The DS1402 series of 1-Wire network cables provides connectivity to any USB, serial, or parallel port 1-Wire adapter. Both the <u>i</u>Button probe cables and the Blue Dot receptor cables can touch any <u>i</u>Button, but can only hold the F5 version <u>i</u>Buttons. The DS1402-BR8+ is an extension cable for the DS1401 <u>i</u>Button Holder. Applications of the DS1402-series 1-Wire network cables range from software protection and access control to asset management and thermal monitoring through handheld computers.

Connectivity Matrix


Cable Part Number	Connects From	То
DS1402D-DB8+ Blue Dot Receptor Cable	DS1410E, DS1411, DS1413, any version or DS1401	any <u>i</u> Button
DS1402D-DR8+ Blue Dot Receptor Cable	DS9490R, DS9097U (any version), DS9097, DS9097E	any <u>i</u> Button
DS1402-BP8+ <u>i</u> Button Probe Cable	DS1410E, DS1411, DS1413, any version or DS1401	any <u>i</u> Button
DS1402-RP3+, DS1402-RP8+ <u>i</u> Button Probe Cable	DS9490R, DS9097U (any version), DS9097, DS9097E	any <u>i</u> Button
DS1402-BR8+	DS9490R, DS9097U (any version), DS9097, DS9097E	DS1401 Front Panel <u>i</u> Button Holder

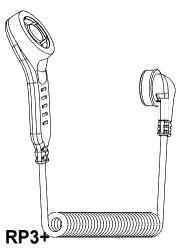
iButton and 1-Wire are registered trademarks of Maxim Integrated Products, Inc.

Blue Dot Receptor Cables



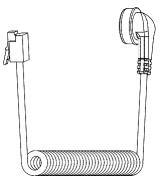
iButton Probe Cables





DS1402-RP8+ DS1402-

iButton Holder Cable DS1402-BR8+



REVISION HISTORY

REVISION DATE	DESCRIPTION	PAGES CHANGED
61809	Conversion to lead free. Added the DS1402-RP3+ to the data sheet	1, 2
10/14	Added DS1402-RC3+ and revised Benefits and Features section	1, 2
2/15	Corrected figure caption	2
7/20	Removed DS1402-RC3+	1, 2



Maxim cannot assume responsibility for use of any circuitry other than circuitry entirely embodied in a Maxim product. No circuit patent licenses are implied. Maxim reserves the right to change the circuitry and specifications without notice at any time. The parametric values (min and max limits) shown in the Electrical Characteristics table are guaranteed. Other parametric values quoted in this data sheet are provided for guidance.

Maxim Integrated 160 Rio Robles, San Jose, CA 95134 USA 1-408-601-1000

© 2020 Maxim Integrated