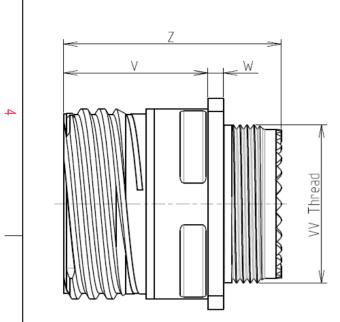
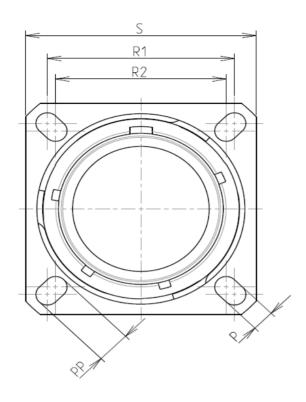
Ŧ	G	нт — — — — — — — — — — — — — — — — — — —	m	0







LAYOUT SHOWN AS

Keying Shown as example

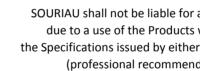
CHARACTERISTICS


ယ

-Standard : Based on MIL-DTL-38999 Series III

	-Shell Material	: Stainless Steel				
	-Shell Plating	: Nickel				
	-Insulator	: Thermoplastic				
	-Contacts	: Copper Alloy				
2	-Seals & Grommet	: Silicon Elastomer				
	-Contact Plating	: Gold over copper Alloy 0.8µm minimum				
	-Durability	: 500 Mating cycles				
	-Delivered without Souriau contacts					
	-Temperature Range	 -65°C to +200°C 				
	-Salt Spray	: 500 hours				
	Salespiay					

Connector	r dimension		
Dim	Nominal		
Р	3.25±0.2		
PP	4.93±0.2		
R1	20.62		
R2	18.26		
S	26.2±0.3		
V	20.83+0/-1.25		
W	2.1/2.5		
Z	31.5 Max		
VV THREAD	M15x1-6g		





-sait spray	. 500 110015								
-Mass	: 28.46 g ± 10%								
			_						
BASIC SERIES:	8D	0 - 2	11 S	99	P N	L			
	are Flange Receptacle						Dr	elivered W/O Contacts	~
SHELL ITPE . SQU	iare Flarige Receptacie						De		5
CONTACT TYPE	: Standard Crimp Contact							ORIENTATION : N	٧
SHELL SIZE : 11							CONTACT TY	PE : PIN(500 Matings)	;)
PLATING : S	= Nickel			_			CON	ITACT LAYOUT : 11-99	9
									-
Н		G		F			E		

C	ס		А				
ſ					4		
S EXAMPL	E				3		
which doe	es not co irties or l chnical n Jurisc	oy a third par	ty trol List		2		
		CUSTOME	R DRAWING	MOD N°			
Steel Receptacle 8D series							
ar :			/ PROJECT 359		1		
J.COM	This document is the property of						
U DRO S99PN		1		SHEET 1/2			
	3		A		J		
		-					

		۵	н п	m		0
		Contact Layout				Panel Cutou
4	-×	$ \begin{array}{c} & & & & \\ & & & & \\ & & & & \\ & & & & $			Å	SQUARE FLANGE RECEPTACLE (TYPE 0) REAR MOUNTING
	Conta positi ID A A B C C D D E F G Shell Arrangement Numb size Arrangement Numb	(mm) (mm) +.065 (1.65) +.113 (2.87) +.130 (3.30) +.000 (0.00) +.065 (1.65) 113 (2.87) 065 (1.65) 113 (2.87) 065 (1.65) +.113 (2.87) 065 (1.65) +.113 (2.87) 065 (1.65) +.113 (2.87) 065 (1.65) +.000 (0.00) 065 (1.65) +.000 (0.00) 065 (1.65) +.000 (0.00) 065 (1.65) +.000 (0.00) 065 (1.65) +.000 (0.00) 065 (1.65) +.000 (0.00) 065 (1.65) 000 (0.00) 006 (0.00) +.000 (0.00)]		~ -	
ω	11 -99 7					Dim ØA ØAA R1 ØT
						SOURIAU shall not be liable for any due to a use of the Products whi the Specifications issued by either of (professional recommendati
N						Country FR
					A 07-10-20	PN: 8D011S
					ISS DATE Designed By:	
					SCALE	Stainless Ste
<u> </u>					NA	Tolerances:
					FORMAT	
					A3	SOURIAU 8D011S9
	Н	G	F	E	D	C

