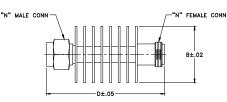
# Coaxial **Precision Fixed Attenuator**

#### 10dB **50**Ω 20W

#### **Maximum Ratings**

| Operating Temperature   | -55°C to 100°C** |  |  |
|---|------------------|--|--|
| Storage Temperature   | -55°C to 100°C   |  |  |
| **85°C with output into open or short.<br>Permanent damage may occur if any of these limits are exceeded. |                  |  |  |

#### **Outline Drawing**



#### Outline Dimensions (inch )

| wt    | Е | D     | С | В     | А |
|-------|---|-------|---|-------|---|
| grams |   | 3.04  |   | 1.50  |   |
| 86.0  |   | 77.22 |   | 38.10 |   |

## DC to 18 GHz

#### **Features**

- DC to 18 GHz
- precise attenuation
- excellent VSWR, 1.30 typ
- stainless steel N male and female connectors

### **Applications**

- matching
- instrumentation • test set-ups
- · high power measurements

# BW-N10W20+



Generic photo used for illustration purposes only CASE STYLE: DC1645 Model Connectors N-Female N-Male BW-N10W20+

+RoHS Compliant The +Suffix identifies RoHS Compliance. See our web site for RoHS Compliance methodologies and qualifications

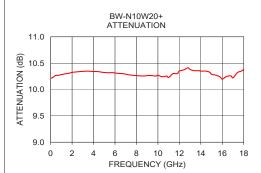
#### Electrical Specifications at 25°C

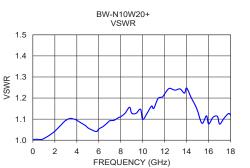
| Parameter                | Condition (GHz) | Min. | Тур. | Max.  | Unit |
|--------------------------|-----------------|------|------|-------|------|
| Frequency Range          |                 | DC   | _    | 18    | GHz  |
| Attenuation              | DC - 18         | _    | 10   | _     |      |
|                          | DC - 12.4       | 9.25 | _    | 10.75 | dB   |
|                          | 12.4 - 18       | 9.0  | _    | 11.0  |      |
|                          | DC - 6          | —    | —    | 1.3   |      |
| VSWR                     | 6 - 12.4        | _    | _    | 1.3   | :1   |
|                          | 12.4 - 18       | _    | _    | 1.4   |      |
| Input Power <sup>1</sup> | DC - 18         | —    | —    | 20    | W    |

1. Max. power at 25°C ambient, derate linearly to 4W at 100°C. Peak power 500W max. 5µsec. pulse with, 100Hz PRF.

#### **Typical Performance Data**

| <b>71</b>          |                     |              |  |  |  |
|--------------------|---------------------|--------------|--|--|--|
| Frequency<br>(GHz) | Attenuation<br>(dB) | VSWR<br>(:1) |  |  |  |
| 0.05               | 10.22               | 1.00         |  |  |  |
| 2.0                | 10.33               | 1.04         |  |  |  |
| 4.0                | 10.34               | 1.09         |  |  |  |
| 6.0                | 10.31               | 1.05         |  |  |  |
| 8.0                | 10.27               | 1.11         |  |  |  |
| 10.0               | 10.27               | 1.10         |  |  |  |
| 12.4               | 10.37               | 1.25         |  |  |  |
| 14.0               | 10.35               | 1.25         |  |  |  |
| 16.0               | 10.20               | 1.08         |  |  |  |
| 18.0               | 10.39               | 1.12         |  |  |  |
|                    |                     |              |  |  |  |





A. Performance and quality attributes and conditions not expressly stated in this specification document are intended to be excluded and do not form a part of this specification document. B. Electrical specifications and performance data contained in this specification document are based on Mini-Circuit's applicable established test performance criteria and measurement ins C. The parts covered by this specification document are subject to Mini-Circuits standard limited warranty and terms and conditions (collective). "Standard Terms": Burshearm of this

Electrical specifications and performance data contained in this specification document are based on Mini-Circuit's applicable established test performance criteria and measurement instructions. The parts covered by this specification document are subject to Mini-Circuits standard limited warranty and terms and conditions (collectively, "Standard Terms"); Purchasers of this part are entitled to the rights and benefits contained therein. For a full statement of the Standard Terms and the exclusive rights and remedies thereunder, please visit Mini-Circuit's website at www.minicircuits.com/MCLStore/terms.jsp

## ☐Mini-Circuits<sup>®</sup>

www.minicircuits.com P.O. Box 350166, Brooklyn, NY 11235-0003 (718) 934-4500 sales@minicircuits.com

REV. C M153260 BW-N10W20+ MD/TD/CP/AM 200504 Page 1 of 1

### **Electrical Schematic**

