### EBR-PN

## Handle with pneumatic valve

Technopolymer

# METRIC



#### MATERIAL

12

13

Z

RĤ

AF

Glass-fibre reinforced polyamide based (PA) technopolymer, grey-black colour, matte finish.

#### PUSH BUTTON

Light-blue technopolymer, glossy finish.

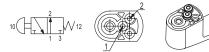
#### SCREW-COVERS

Technopolymer, grey-black colour, matte finish. Supplied assembled, removable by a screwdriver.

#### STANDARD EXECUTIONS

Brass bosses, threaded blind hole.

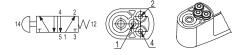
- EBR-PN-3/2-NO: the pneumatic valve is normally open. The actuation of the button stops the air passage.



**EBR-PN-3/2-NC**: the pneumatic valve is normally closed. The actuation of the button opens the air passage.



- EBR-PN-5/2: the actuation of the button switches the output channel of the air, between the two available.



#### FUNCTIONING

The handle is supplied with quick couplings for direct fitting of a tube  $\emptyset$  4 mm for pneumatics.

The handle allows the direct drive of a single-acting pneumatic actuator (execution 3.2) or double acting (execution 5.2). The force to be applied to the button for the actuation of the drive is independent from the operating pressure.

The handle is already set up with discharge function of the pressure chamber.

EBR-PN handle can be assembled with EBR neutral handle.

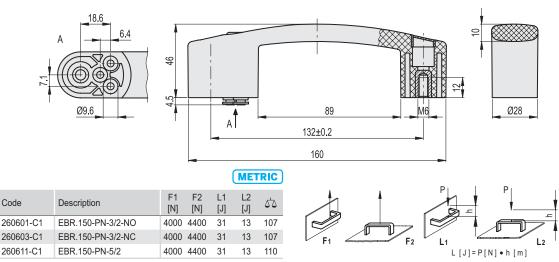


ERGOSTYLE® ELESA Original design

#### TECHNICAL DATA

Tensile stress and impact strength: the values F1, F2, L1 and L2 indicated in the table were obtained during breaking tests carried out with the appropriate dynamometric equipment under the test conditions shown in the figure with ambient temperature.

Technical features	
Functioning	Filtered air
Operating pressure	2 ÷ 10 bar
Working temperature	-20° ÷ +80°C: dry air
	0° ÷ +80°C: lubricated air
Load capacity	130 N/min (6 bar, free exhaust)
Action force	25 N (independent from the operating pressure)
Nominal diameter air passage	Ø 2.5 mm





12/2021

Lift & Pull handles