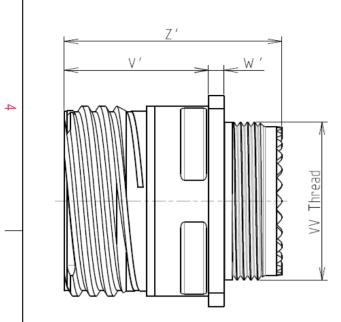

т	۵	н т	m	0







LAYOUT SHOWN AS

Keying Shown as example

CHARACTERISTICS

-Salt Spray

BASIC SERIES:

SHELL SIZE : 09

Н

SHELL TYPE : Square Flange Receptacle

CONTACT TYPE : Standard Crimp Contact

PLATING : J = Olive drab Cadmium

ယ

 \sim

-Standard : Based on MIL-DTL-38999 Series III

-Shell Material	: Composite			
-Shell Plating	: Olive drab Cadmium			
-Insulator	: Thermoplastic			
-Contacts	: Copper Alloy			
-Seals & Grommet	: Silicon Elastomer			
-Contact Plating	: Gold over copper Alloy 0.8µm minimum			
-Durability	: 500 Mating cycles			
-Delivered with Souriau contacts and Accessories				
-Temperature Range	65°C to +175°C			

: 2000 hours

8D 0

G

09

J

35

В

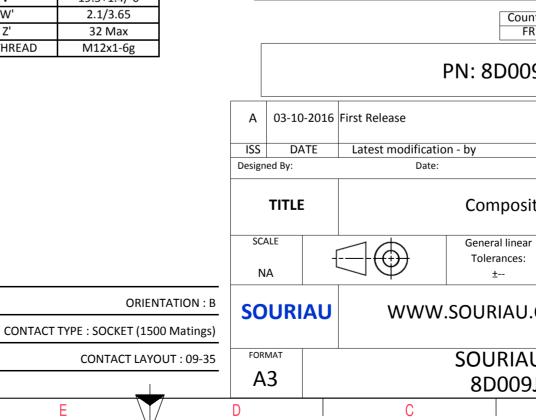
J

F

Connector	Connector dimension			
Dim	Nominal			
Р	3.25±0.2			
PP	5.49±0.2			
R1	18.26			
R2	15.09			
S	23.8±0.3			
۷'	19.5+1.4/-0			
W'	2.1/3.65			
Ζ'	32 Max			
VV THREAD	M12x1-6g			

Е

SOURIAU shall not be liable for due to a use of the Products the Specifications issued by either (professional recommend



triangle in the second seco						
SEXAMPLE 3 any non-conformity or damage which does not comply with rof the Parties or by a third party dation, technical notice.) 2 Imty	σ		A			
A PARTIE SEXAMPLE any non-conformity or damage which does not comply with r of the Parties or by a third party dation, technical notice.) mtry Jurisdiction & Control List R Not Listed O9J35JB O9J35JB CUSTOMER DRAWING ite Receptacle 8D series rr NPRDS / PROJECT 859 COM This document is the property of SOURIAU it must not be reproduced or communicated without permission U DRG N° SHEET J2				4		
which does not comply with of the Parties or by a third party dation, technical notice.) Intry Jurisdiction & Control List R Not Listed O9J35JB MOD N° CUSTOMER DRAWING MOD N° CUSTOMER DRAWING Ite Receptacle 8D series Intry NPRDS / PROJECT 859 Ite Receptacle 8D series Ite Receptacle 8D series Ite Nord N° SOURIAU It must not be reproduced or communicated without permission AU DRG N° SHEET J35JB-C	S EXAMPLE			3		
r of the Parties or by a third party dation, technical notice.) Intry Jurisdiction & Control List 2 Intry Jurisdiction & Control List 2 Intry Jurisdiction & Control List 2 Intry Not Listed 2 O9J35JB MOD N° 2 Intro Not Dresses MOD N° 2 Ite Receptacle 8D series MOD N° 2 Intro NPRDS / PROJECT 859 1 Intro NPRDS / PROJECT 859 1 I.COM This document is the property of SOURIAU it must not be reproduced or communicated without permission SHEET 1/2	any non-conformi	ity or damage				
Image: Receptacle 8D series Image: Not Listed MOD N° MOD N° CUSTOMER DRAWING Site Receptacle 8D series Image: NPRDS / PROJECT 859 Image: NPRDS / PROJECT 850 Image: NPRDS / PROJECT 935JB-C Image: NPRDS / PROJECT 100 <p< td=""><td>r of the Parties or dation, technical r</td><td>by a third party notice.)</td><td></td><td></td></p<>	r of the Parties or dation, technical r	by a third party notice.)				
MOD N° CUSTOMER DRAWING ite Receptacle 8D series r NPRDS / PROJECT 859 1 COM This document is the property of SOURIAU it must not be reproduced or communicated without permission NU DRG N° SHEET 1/2				2		
CUSTOMER DRAWING ite Receptacle 8D series Ite Receptacle 8D serie	19J35JB					
CUSTOMER DRAWING ite Receptacle 8D series Ite Receptacle 8D serie						
Image: NPRDS / PROJECT 859 1 Image: NPRDS / PROJECT 859 1 Image: NPRDS / PROJECT 859 1 Image: NPRDS / PROJECT SOURIAU 1 Image: NPRDS / PROJECT SOURIAU 1 Image: NPRDS / PROJECT SOURIAU 1 Image: NPRDS / PROJECT Image: NPRDS / PROJECT 1 Image: NPRDS / PROJECT 1/2 1		CUSTOMER DR				
859 1.COM This document is the property of SOURIAU it must not be reproduced or communicated without permission 1.UDRG N° SHEET 0J35JB-C 1/2	ite Receptac	e Receptacle 8D series				
This document is the property of SOURIAU it must not be reproduced or communicated without permission UDRG N° SHEET 0J35JB-C 1/2	ır		JECT	1		
9J35JB-C 1/2	.COM	COM SOURIAU it must not be reproduced or				
				J		
	U	1				

	<u> </u>	۵	الت (m		0	
		Contact Layout					Panel Cutou
4		$5 \oplus 1$ $0 \oplus 2$ 2×1 Contacts (Insert arrangement 9-35)				SQUARE FLANGE RECEPTACLE (REAR MOUNTING R1	TYPE 0)
_	Cont posit ID 1 2 3 3 4 4 5 6 6	Contact location X-axis Y-axis (mm) (mm) +.045 (1.14) +.078 (1.98) +.078 (1.98) 045 (1.14) +.000 (0.00) 090 (2.29) 078 (1.98) 045 (1.14) 045 (1.14) +.078 (1.98)					
	Shell Arrangement Numb size no. conta 9 -35 6	er of Size Service Contact Supersedes ects contacts rating location					Dim
ယ							ØA ØAA R1 ØT
						due to a use the Specifications	not be liable for any of the Products whi issued by either of onal recommendati
N							Country FR
							PN: 8D009J
_					A 03 ISS Designed B	B-10-2016 First Release DATE Latest modificatio y: Date:	in - by
					ווד	rle	Composite
→					SCALE NA		General linear Tolerances: ±
					SOU	RIAU WWW.	.SOURIAU.C
					FORMAT A3		SOURIAU 8D009J3
	H	G	F	E	D	С	

