

June 2015

## Multilayer Band Pass Filter

For 5150-5900MHz

# DEA205437BT-1200

2.0x1.25mm [EIA 0805]\*

\* Dimensions Code JIS[EIA]



# The products in this catalog will be or have been stopped production

| Discontinue Issue Date   | Jun. 3, 2022  |  |
|--------------------------|---------------|--|
| Last Purchase Order Date | Mar. 31, 2023 |  |
| Last Shipment Date       | Mar. 31, 2024 |  |

Please refer to our Web site about replacement information.



**Conformity to RoHS Directive** 

## **Multilayer Band Pass Filter**

For 5150-5900MHz

## **DEA205437BT-1200**

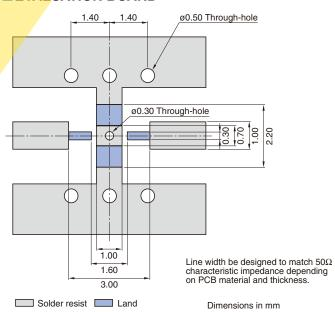
## SHAPES AND DIMENSIONS [Top view] 2.00±0.15 0.90±0.10 (4) $.25\pm0.15$ (1) (3) Marking [Bottom view] 1.00±0.15 $0.25\pm0.10$ Terminal functions IN GND OUT

#### ■ RECOMMENDED LAND PATTERN

0.25±0.10

## 1.00 1.60 3.00 Dimensions in mm

#### **EVALUATION BOARD**



ORAMS Directive Compliant Product: See the following for more details related to RoHS Directive compliant products. http://product.tdk.com/en/environment/rohs/

Dimensions in mm

<sup>•</sup> All specifications are subject to change without notice.

<sup>•</sup> Before using these products, be sure to request the delivery specifications.



## DEA205437BT-1200

### **ELECTRICAL CHARACTERISTICS**

| Item                         | Frequency Range<br>(MHz) | Min. | Тур.         | Max. |
|------------------------------|--------------------------|------|--------------|------|
| Insertion Loss (dB)          | 5150 to 5900             | _    | 1.1          | 1.5  |
| Return Loss (dB)             | 5150 to 5900             | 10   | _/           | 72   |
| Attenuation (dB)             | 3450                     | 35   | 7            | 7/5- |
| Characteristic Impedance (Ω) |                          |      | 50 (Nominal) |      |

<sup>·</sup> Ta: +25±5°C

### **■TEMPERATURE RANGE**

| Operating temperature | Storage temperature |  |
|-----------------------|---------------------|--|
| (°C)                  | (°C)                |  |
| -40 to +85            | -40 to +85          |  |



All specifications are subject to change without notice.Before using these products, be sure to request the delivery specifications.

## DEA205437BT-1200

### **■ FREQUENCY CHARACTERISTICS**

70 1000

3000

## **ATTENUATION** 10 20 Attenuation(dB) 30 40 50 60

5000

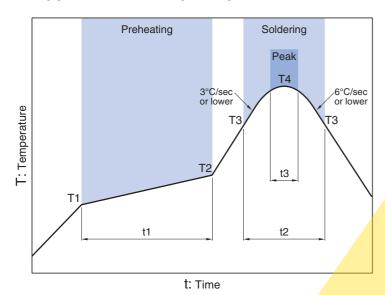
7000 Frequency(MHz) 9000

11000



All specifications are subject to change without notice.Before using these products, be sure to request the delivery specifications.

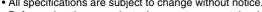
### ■ RECOMMENDED REFLOW PROFILE



|            |       |                          | Soldering |             |                 |            |
|------------|-------|--------------------------|-----------|-------------|-----------------|------------|
| Preheating |       | Critical zone (T3 to T4) |           | Peak        |                 |            |
| Temp.      |       | Time                     | Temp.     | Time        | Temp.           | Time       |
| T1         | T2    | t1                       | Т3        | t2          | T4              | t3*        |
| 150°C      | 200°C | 60 to 120sec             | 217°C     | 60 to 120se | ec 240 to 260°C | 30sec max. |

<sup>\*</sup>t3: Time within 5°C of actual peak temperature

The maximum number of reflow is 3.



All specifications are subject to change without notice.Before using these products, be sure to request the delivery specifications.



## REMINDERS FOR USING THESE PRODUCTS

Before using these products, be sure to request the delivery specifications.

## SAFETY REMINDERS

Please pay sufficient attention to the warnings for safe designing when using these products.

## **⚠** REMINDERS

The products listed on this catalog are intended for use in general electronic equipment, telecommunications equipment, home appliances, amusement equipment, computer equipment, personal equipment, office equipment, measurement equipment, industrial robots) under a normal operation and use condition.

The products are not designed or warranted to meet the requirements of the applications listed below, whose performance and/or quality require a more stringent level of safety or reliability, or whose failure, malfunction or trouble could cause serious damage to society, person or property.

Please understand that we are not responsible for any damage or liability caused by use of the products in any of the applications below or for any other use exceeding the range or conditions set forth in this catalog.

- (1) Aerospace/Aviation equipment
- (2) Transportation equipment (cars, electric trains, ships, etc.)
- (3) Medical equipment
- (4) Power-generation control equipment
- (5) Atomic energy-related equipment
- (6) Seabed equipment
- (7) Transportation control equipment

- (8) Public information-processing equipment
- (9) Military equipment
- (10) Electric heating apparatus, burning equipment
- (11) Disaster prevention/crime prevention equipment
- (12) Safety equipment
- (13) Other applications that are not considered general-purpose applications

When using this product in general-purpose applications, you are kindly requested to take into consideration securing protection circuit/ equipment or providing backup circuits, etc., to ensure higher safety.

- All specifications are subject to change without notice.
- Before using these products, be sure to request the delivery specifications.