Coaxial **Precision Fixed Attenuator**

DC to 18000 MHz 50Ω 8dB 2W

Maximum Ratings

Operating Temperature	-55°C to 100°C
Storage Temperature	-55°C to 100°C**

Features

- DC to 18000 MHz
- precise attenuation
- excellent VSWR, 1.20 typ.
- stainless steel SMA male and female connectors

Applications

matching

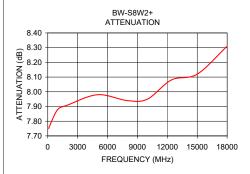
FDFO

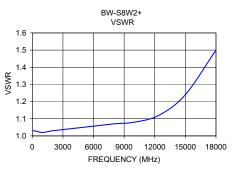
- instrumentation test set-ups
- SMA FEMALE CONN SMA MALE CONN E Ε D±.05 ACROSS FLATS ACROSS FLATS

Outline Drawing

Outline Dimensions (inch)

wt	F	Е	D	В
grams	.312	.312	.85	.36
4.3	7.92	7.92	21.59	9.14





BW-S8W2+



Generic photo used for illustration purposes only CASE STYLE: FF658

Connectors Model SMA Female-SMA Male BW-S8W2+

+RoHS Compliant

BAAV

The +Suffix identifies RoHS Compliance. See our web site for RoHS Compliance methodologies and qualifications

Electrical Specifications ATTENUIATIONI

RANGE (MHz)	ATTE	(dB)	(:1)		INPUT POWER ³	
			DC-4 GHz	4-8 GHz	8-12.4 GHz	(W)
f _L -f _U	Nom.	ACCURACY	Max.	Max.	Max.	
DC-18000	8	±0.60	1.20	1.25	1.30	2
1. At 25°C, ac	curacy includes freque	ncy and power variations. Te	mperature coeffic	ient for attenuati	on: .0004dB/dB/°	C typ.

C, accuracy includes frequency and power variations. Temperature coefficient for attenuation: .0004dB/dB/°C typ.

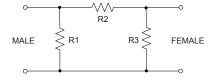
2. VSWR from 12.4 to 18 GHz, 1.6:1 typ.

3. Average power at 25°C ambient, derate linearly to 0.5W at 100°C. Peak Power 125W max. 5µsec pulse width, 100 Hz PRF

Typical Performance Data

<i>,</i> ,		
**With mated connectors. Unmated, 85°C max. Frequency Permanent damagnet occur if any of these limits are exceeded.	Attenuation (dB)	VSWR (:1)
100.00	7.75	1.03
199.90	7.77	1.03
1000.00	7.88	1.02
1999.90	7.91	1.03
5000.00	7.98	1.05
7999.90	7.94	1.07
9999.90	7.95	1.08
12400.10	8.08	1.12
15000.00	8.12	1.24
18000.00	8.31	1.50

Electrical Schematic



Notes
A. Performance and quality attributes and conditions not expressly stated in this specification document are intended to be excluded and do not form a part of this specification document.
B. Electrical specifications and performance data contained in this specification document are based on Mini-Circuit's applicable established test performance criteria and measurement instructions.
C. The parts covered by this specification document are subject to Mini-Circuits standard limited warranty and terms and conditions (collectively, "Standard Terms"); Purchasers of this part are entitled to the rights and benefits contained therein. For a full statement of the Standard Terms and the exclusive rights and remedies thereunder, please visit Mini-Circuits website at www.minicircuits.com/MCLStore/terms.jsp

