SIEMENS

Data sheet

3VA5220-5EC32-1AA0



circuit breaker 3VA5 UL frame 250 breaking capacity class M 35kA @ 480 V 3-pole, line protection TM230, FTAM, In=200A overload protection Ir=200A fixed short-circuit protection Ii=5...10 x In UL489 SB (naval), 50 deg. cel. nut keeper kit on both sides

Model	
product brand name	SENTRON
product designation	Molded-case circuit breaker
product designation / according to UL file	MFAM
Product version	System protection
design of the load switch / according to UL 489 / Heating, Air Conditioning, and Refrigeration circuit breaker (HACR Type)	Yes
design of the load switch / according to UL 489 / High- Intensity-Discharge circuit breaker (HID Type)	No
design of the load switch / according to UL 489 / Switching Duty circuit breaker (SWD Type)	No
design of the overcurrent release	TM230
protection function of the overcurrent release	LI
number of poles	3
General technical data	
operating voltage / at AC / rated value	690 V
power loss [W] / maximum	43 W
Active power loss / for rated value of the current / at AC / in hot operating state / per pole	14.17 W
mechanical service life (switching cycles) / typical	20 000
Electrical endurance (switching cycles) / at AC-1 / at 380/415 V 50/60 Hz	8 000
Electrical endurance (switching cycles) / at AC-1 / at 690 V 50/60 Hz	4 000
electrical endurance (switching cycles) / at 480 V	8 000
electrical endurance (switching cycles) / at 600 V	4 000
Neutral conductors / upgradeable/retrofittable	No
ground-fault monitoring version	without
product function	
 communication function 	No
other measurement function	No
Net Weight	2.192 kg
Current	
marking / according to UL 489 / 100%-rated breaker	No
operational current	
● at 40 °C	200 A
● at 45 °C	194 A
● at 50 °C	189 A
● at 55 °C	183 A
at 60 °C	178 A

Confirmation	A LIV
General Product Approval	EMC Declaration of Conformity
combat vessels) / supplement SB	
certificate of suitability / as approval for NAVAL (no	Yes
Certificates	
during storage / maximum	80 °C
during storage / minimum	-40 °C
during operation / maximum	70 °C
during operation / minimum	-25 °C
ambient temperature	11 10
protection class IP / on the front	IP40
Environmental conditions	
product extension / optional / motor drive	Yes
Accessories	
number of CO contacts / for auxiliary contacts	0
trip indicator	No
voltage triegger	No
undervoltage release	No
product component	
Auxiliary circuit	
design of the surface / of the connections / on the bottom of the switch (N, 2, 4, 6)	silver
Type of connectable conductor cross-section, connection screw, width x thickness , max.	25 x 8 mm
screw, width x thickness , min.	
type of electrical connection / for main current circuit Type of connectable conductor cross-section, connection	nut keeper kit on both ends 13 x 1 mm
circuit	
arrangement of electrical connectors / for main current	Front connection
Connections	
depth	83 mm
depth [in]	3.27 in
width [in] Width	105 mm
	4.13 in
height [in] Height	7.28 In 185 mm
	7.28 in
Mechanical Design	
Ground fault protection / tripping switchable / I2t=ON/OFF	No No
Adjustable response value current / lg min. Adjustable response value current / lg min.	200 A 200 A
Adjustable response value current / lg min.	200 A
Adjustable parameters	
• at 600 V	18 kA
• at 480 V	35 kA
at 240 V	85 kA
breaking capacity according to OL 469	
Switching capacity according to UL 489	in the last chapter
design of short-circuit protection	For switching power values in DC networks, see the 3VA molded case circuit breaker device manual; link to be found under Service & Support
switching capacity class of the circuit breaker	M For switching power values in DC networks, see the 2VA molded case.
	M
at 70 °C Switching capacity according to IEC 60947	167 A
• at 65 °C	172 A
-1.05.90	470 A



Confirmation









Marine / Shipping

other





Information- and Downloadcenter (Catalogs, Brochures,...)

http://www.siemens.com/lowvoltage/catalogs

Industry Mall (Online ordering system)

https://mall.industry.siemens.com/mall/en/en/Catalog/product?mlfb=3VA5220-5EC32-1AA0

Service&Support (Manuals, Certificates, Characteristics, FAQs,...)

https://support.industry.siemens.com/cs/ww/en/ps/3VA5220-5EC32-1AA0

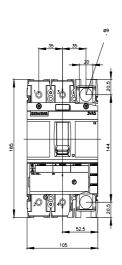
Image database (product images, 2D dimension drawings, 3D models, device circuit diagrams, ...) http://www.automation.siemens.com/bilddb/cax_en.aspx?mlfb=3VA5220-5EC32-1AA0

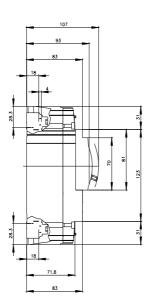
CAx-Online-Generator

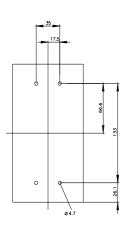
http://www.siemens.com/cax

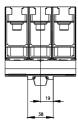
Tender specifications

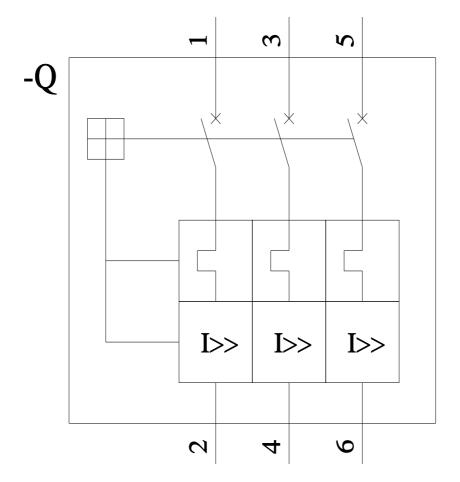
http://www.siemens.com/specifications

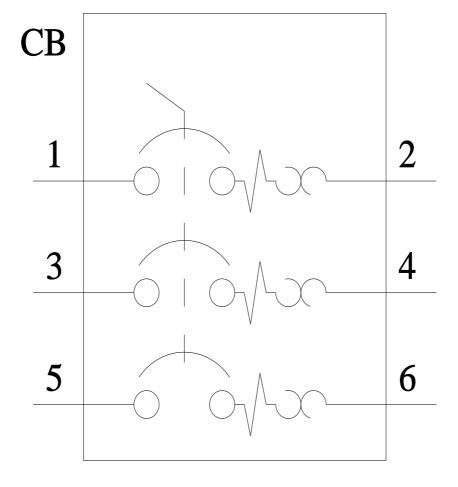












last modified: 7/15/2022 🖸