RE.E3

Vulcanised rubber wheels

Steel centre body

COVERING WITH TREAD

Vulcanised rubber; hardness 83 Shore A.

WHEEL CENTRE BODY

Consisting of two zinc-plated and riveted plate disks.

ROLLING ACTION

Polyamide-based technopolymer (PA) hub and boss, integral to the wheel centre body.

APPLICATIONS

& 8 & 9 ()₁₀

RE.E3 wheels may be mounted on different kind of trolleys, with medium-light loads; they are also suitable for outdoor use. Typical applications: trolleys for industrial moving, for outdoor use also, waste dumpsters. For selection parameters see Technical data (on page 1875).

RE.E3 wheels are also supplied with steel sheet bracket RE.E3-N (see page 1863).

ENVIRONMENTAL CONDITIONS

Suitable for use in humid environments and in the presence of medium-aggressive chemical environments; use in environments with the presence of organic, chlorinated solvents, hydrocarbons and mineral oils is not recommended.

ROLLING RESISTANCE - FORCE / LOAD APPLIED

The diagram shows the force to be applied to a wheel to keep it moving at the constant speed of 4 km/h, according to the applied load. The intersection point with a 50N value is the maximum transportable load with a manually actuated 4-wheel trolley; in fact, 200N = 50N x 4 wheels is the maximum force that may be supported by the operator according to the regulations in force regarding work safety.

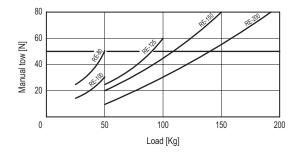
MECHANICAL MOVING WITH TOWING DEVICES

For mechanical towing, please see the technical specifications to determine the capacity variation.

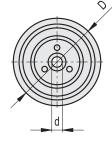
TEMPERATURE

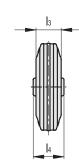
If operating temperatures in an application differ from the standard range of values, please see the technical specifications to determine the capacity variation.





Conversion Table 1 mm = 0.039 inch					
[5				
mm	inch				
80	3.15				
100	3.94				
125	4.92				
150	5.91				
200	7.87				





METRIC

	Code	Description	D	d	13	14	Static load# [N]	Rolling resistance# [N]	Dynamic carrying capacity# [N]	52
	450001	RE.E3-080-RBL	80	12	25	39	2600	600	650	170
	450006	RE.E3-100-RBL	100	12	30	44	3000	750	800	280
	450012	RE.E3-125-RBL	125	15	37.5	44	3300	850	1300	510
	450016	RE.E3-150-RBL	150	15	40	44	3500	1000	1700	730
	450022	RE.E3-200-RBL	200	20	50	58	4100	1400	2300	1750

1862

Castors and wheels



