
1-2308341-6 - ACTIVE

Rail D-Sub Backshells TE Internal #: 1-2308341-6 Shielded, Single or Dual Cable Entry, Zinc, Straight, Shell Size 2, 15 / 26 Position, Crimp Ferrule Termination, Rail D-Sub Backshells View on TE.com >



Connectors > Connector Accessories > Connector Backshells > D-SUB BACKSHELL SIZE 2



Connector Backshell Product Style: Shielded

Connector Backshell Product Type: Single or Dual Cable Entry

Primary Product Material: Zinc

Body Orientation: Straight

Compatible With Connector Shell Size: 2

All D-SUB BACKSHELL SIZE 2 (12)

Features

Product Type Features

Connector Backshell Product Style	Shielded
Connector Backshell Product Type	Single or Dual Cable Entry
Sealable	No
Termination Device Type	Crimp Ferrule
Configuration Features	
Number of Positions	15, 26
Body Features	
Primary Product Material	Zinc
Cable Exit Angle	180°
Mechanical Attachment	
Mating Retention Type	Jackscrew
Thread Size	M3
Housing Features	

C For support call+1 800 522 6752

1-2308341-6

Shielded, Single or Dual Cable Entry, Zinc, Straight, Shell Size 2, 15 / 26 Position, Crimp Ferrule Termination, Rail D-Sub Backshells



Body Orientation	Straight
Compatible With Connector Shape	D-Shaped
Jsage Conditions	
Operating Temperature Range	-40 - 90 °C[-40 - 194 °F]
Operation/Application	
Compatible With Connector Shell Size	2
ndustry Standards	
UL Flammability Rating	UL 94V-0
Product Compliance For compliance documentation, visit the product page on TE.com> EU RoHS Directive 2011/65/EU	Compliant with Exemptions
EU ELV Directive 2000/53/EC	Not Yet Reviewed
China RoHS 2 Directive MIIT Order No 32, 2016	
EU REACH Regulation (EC) No. 1907/2006	Restricted Materials Above Threshold

Halogen Content

SVHC > Threshold:

Pb (3.5% in Component Part)

Article Safe Usage Statements:

Do not eat, drink or smoke when using this product. Wash thoroughly after handling. Recycle if possible and dispose of the article by following all applicable governmental regulations relevant to your geographic location.

Low Halogen - Br, Cl, F, I < 900 ppm per homogenous material. Also BFR/CFR/PVC Free

Solder Process Capability

Not reviewed for solder process capability

Product Compliance Disclaimer

This information is provided based on reasonable inquiry of our suppliers and represents our current actual knowledge based on the information they provided. This information is subject to change. The part numbers that TE has identified as EU RoHS compliant have a maximum concentration of 0.1% by weight in homogenous materials for lead, hexavalent chromium, mercury, PBB, PBDE, DBP, BBP, DEHP, DIBP, and 0.01% for cadmium, or qualify for an exemption to these limits as defined in the Annexes of Directive 2011/65/EU (RoHS2). Finished electrical and electronic equipment products will be CE marked as required by Directive 2011/65/EU. Components may not be CE marked. Additionally, the part numbers that TE has identified as EU ELV compliant have a maximum concentration of 0.1% by weight in homogenous materials for lead, hexavalent chromium, and mercury, and 0.01% for cadmium, or qualify for an exemption to these limits as defined in the Annexes of Directive 2000/53/EC (ELV). Regarding the REACH Regulation, the information TE provides on SVHC in articles for this part number is based on the latest European Chemicals Agency (ECHA) 'Guidance on requirements for substances in articles' posted at this URL: https://echa.europa.eu/guidance-documents/guidance-on-reach

1-2308341-6


Shielded, Single or Dual Cable Entry, Zinc, Straight, Shell Size 2, 15 / 26 Position, Crimp Ferrule Termination, Rail D-Sub Backshells



Compatible Parts



Also in the Series | Rail D-Sub Backshells









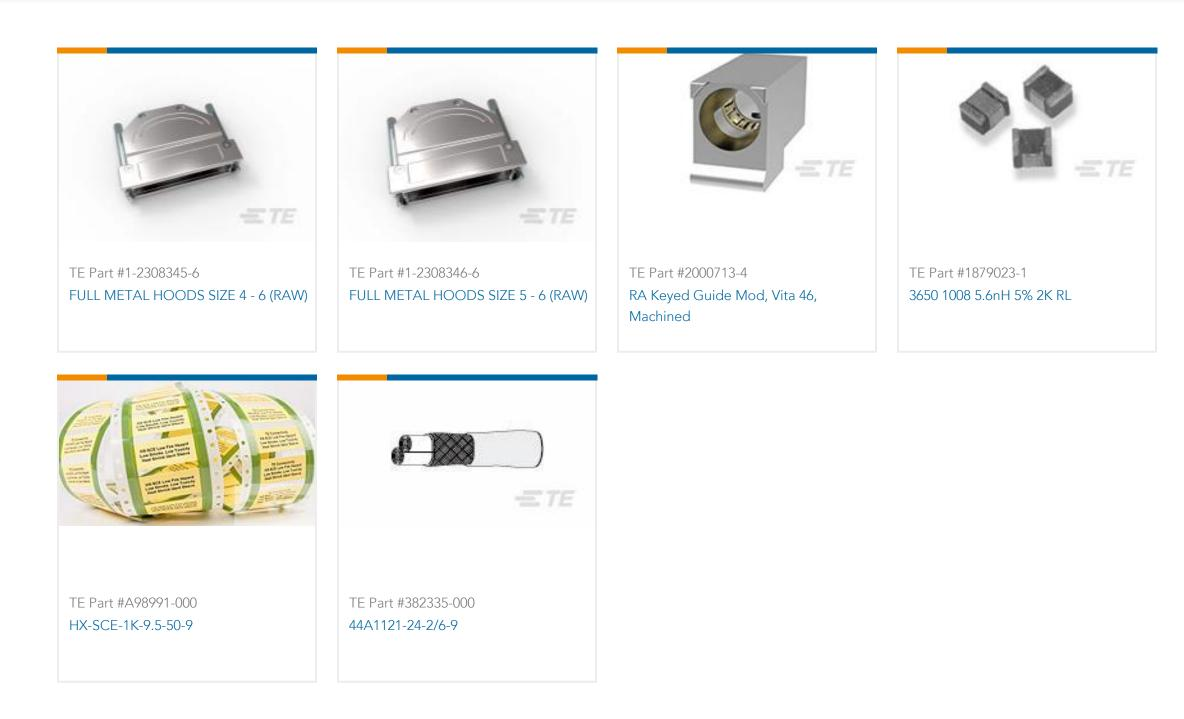
Customers Also Bought



1-2308341-6

Shielded, Single or Dual Cable Entry, Zinc, Straight, Shell Size 2, 15 / 26 Position, Crimp Ferrule Termination, Rail D-Sub Backshells





Documents

Product Drawings FULL METAL HOODS SIZE 2-6 (RAW 180 DEG)

English

CAD Files

3D PDF

3D

Customer View Model ENG_CVM_CVM_1-2308341-6_A.2d_dxf.zip

English

Customer View Model

ENG_CVM_CVM_1-2308341-6_A.3d_igs.zip

English

Customer View Model

```
ENG_CVM_CVM_1-2308341-6_A.3d_stp.zip
```

English

By downloading the CAD file I accept and agree to the **Terms and Conditions** of use.

Datasheets & Catalog Pages Rail D-Sub Backshells Flyer

English