

PowerMod®HP Dual Pole Female - Series A

An IDEAL Company

PowerMod HP connectors, developed by Anderson Power Products, are the innovative New Generation of High Power Interconnections for the Electronics Industry.

The touch-safe, positive latching, PowerMod HP female connector design presents a new standard for high power connector safety. The ergonomic latch release is simple to operate and is colored blue for clear identification. Housings are a black UL94 V-0 flame retardant material.

PowerMod HP contacts are durable and rated for circuit interruption (true hot-pluggable). Series A contacts are available in #6 to #2 American wire gauge and 16mm² to 35mm² metric wire sizes for global design freedom. Our optional strain relief ensures superior contact reliability under adverse operating conditions.

The PowerMod HP connectors embody the highest quality in the industry and meet all applicable industry standards.

Features

Positive latching

Integral latches with ergonomic release provide over 50 lbs retention

Touch safe female connectors Provides IP20 protection for safe, energize

Provides IP20 protection for safe, energized use outside the electronics cabinet

• High performance, hot pluggable female contacts

Our patented design provides greater longevity for high power, elevated temperature applications

Strain relief option

Reduces risk of wire insulation creep and reduces transmission of wire loads to contacts improving service life

Low connector mating forces

Connectors are easily mated and un-mated



SPECIFICATIONS

		1	
Electrical		Mechanical	
Current Rating (Amperes)		Mating Force	15 lbs. (66.72N) avg
UL	210	Latch Retention Force	50 lbs. (222N) min
CSA (30°C Rise)	130	Contact Retention Force	100 lbs. (445N) min
UL / CSA Voltage Rating	600	Mating	
Wire Size (AWG)	#6 to #2	a. No Load (mating cycles)	500
(mm²)	16 to 35	b. Under Load (Hot Plug 250 mating cycles @ 120V)	80A
Dielectric Withstanding Voltage (AC)	2200	Materials	
Operating Temperature (°C)	-40° to 130°	Housing & Cable Clamp	PBT UL94 V-0
(°F)	-40° to 266°	Latch	PEI UL94 V-0
Ambient Temperature (°C)	-40° to 85°	Contacts	Copper alloy silver plate
(°F)	-40° to 185°	Hardware	Steel zinc chromate





ORDERING INFORMATION

Poweri	Mod HP Pa	rt Number	Plan - Dua	l Pole Fe	male
Series	Series	Gender	Model	Wire Size	
PMHP	А	F	11	S05	
A *					
F - Female					
11 - Dual Pole Straight					
12 - Dual	Pole Straight wi	th Cable Clamp)		
S05 - 6 AWG					
S04 - 16m	nm²				
S03 - 4 AV	NG				
S02 - 25m	nm²				
S01 - 2 A	WG & 35mm				

Components

Part	
Number	Description
PMHPAF11	Housing Kit, Female, Dual Pole, Straight
PMHPAF12	Housing Kit with Cable Clamp, Female, Dual Pole, Straight
PMHPAS05	Socket, Series A, Crimp for 6 AWG wire
PMHPAS04	Socket, Series A, Crimp for 16mm ² wire
PMHPAS03	Socket, Series A, Crimp for 4 AWG wire
PMHPAS02	Socket, Series A, Crimp for 25mm² wire
PMHPAS01	Socket, Series A, Crimp for 2 AWG & 35mm ² wire
PMHPAC02	Dual Pole Cable Clamp Kit

* Maximum wire size 2 AWG or 35mm²

Dual Pole Female - Series A

ORDERING INFORMATION

Tooling

Pneumatic Production Tool				
Wire Size	Part Number	Die P/N	Locator P/N	Number of Crimps
#2 AWG 35mm²	1387G2	1303G13	1304G19	2
25mm²	1387G2	1303G13	1304G19	2
#4 AWG	1387G2	1303G14	1304G19	2
16mm²	1387G2	1303G14	1304G19	2
#6 AWG	1387G2	1303G14	1304G19	2

Hand Tool				
Wire Size	Hydraulic	Battery	Die P/N	Number of Crimps
#2 AWG 35mm²	1387G3	1370G1	1322G7	2
25mm²	1387G3	1370G1	1322G11	2
#4 AWG	1387G3	1370G1	1322G8	2
16 mm²	1387G3	1370G1	1322G10	2
#16 AWG	1387G3	1370G1	1322G9	2

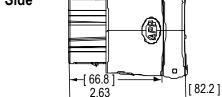
Accessories

Part

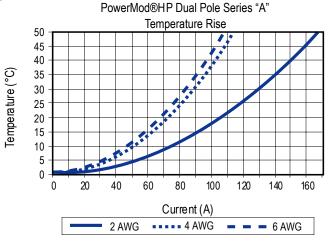
Number Description **PMHPAFDC** Dust Cover

DIMENSIONS

Front Without Front With Strain Relief Strain Relief 29.8] [63.7] [67.3] 2.65 2.51 Side

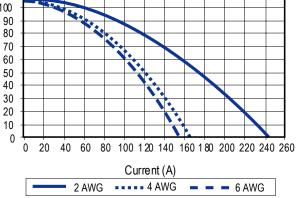


TEMPERATURE CHART



^{*} Double crimp is required to achieve stated electrical specifications

PowerMod®HP Dual Pole De-rating Curve Series "A" Per IEC 60512-5 110 100 Ambient Temperature (°C) 90 80



^{*} Double crimp is required to achieve stated electrical specifications

MATING CONNECTORS

Dual Pole Straight Male

Dual Pole Panel Mount Male





All Data Subject To Change Without Notice

2017-0070 DS-ADPF REV 7

3.23

© 2017 Anderson Power Products, Inc. All rights reserved. APP®, Anderson Power Products®, PowerMod® and the APP Logo are registered trademarks of Anderson Power Products, Inc.

HEADQUARTERS: Anderson Power Products®, 13 Pratts Junction Road, Sterling, MA 01564-2305 USA T:978-422-3600 F:978-422-0128 • EUROPE: Anderson Power Products® Ltd., Unit 3, Europa Court, Europa Boulevard, Westbrook, Warrington, Cheshire, WA5 7TN United Kingdom T: +44 (0) 1925 428390 F: +44 (0) 1925 520203 • ASIA / PACIFIC: IDEAL Anderson Asia Pacific Ltd., Unit 922-928 Topsail Plaza, 11 On Sum Street, Shatin N.T., Hong Kong T:+(852) 2636 0836 F:+(852) 2635 9036 • CHINA: IDEAL Anderson Technologies (Shenzhen) Ltd., Block A8 Tantou Western Industrial Park, Songgang Baoan District, Shenzhen, PR. China 518105 T: +(86) 755 2768 2118 F: +(86) 755 2768 2218 • TAIWAN: IDEAL Anderson Asia Pacific Ltd., Taiwan Branch, 4F.-2, No.116, Dadun 20th St., Situn District, Taichung City 407, Taiwan (R.O.C.) T: +(886) 4 2310 6451 F:+(886) 4 2310 6460 • www.andersonpower.com