
# 3M™ Pak 50 Wiremount Socket

.050" Wiremount Socket for .050" Pitch Cable

P50 Series



- P50 connector terminates two separate 1.27 mm (50 mil) pitch flat ribbon cables
- Accepts 28 AWG PVC cable (3M 3365 Series)
- Latch/eject mechanism maintains a secure connection
- Cable strain relief standard
- Tooling available for customer cable assembly termination
- RoHS\* compliant

Date Modified: December 15, 2006

TS-1163-05 Sheet 1 of 2

# **Physical**

Insulation

Material: Glass filled Nylon

Flammability: UL 94V-0

Color: Black

Contact

Material: Copper Alloy

**Plating** 

Underplating: Nickel

Wiping Area:  $.25 \mu m [10 \mu'']$  Gold

Termination Area: Gold Flash

Wire Accomodation: 28 AWG Stranded PVC Flat Ribbon Cable

## **Electrical**

**Current Rating:** 0.5 A

**Insulation Resistance:**  $10^3 \text{ M}\Omega \text{ min.}$  at 500 V DC **Withstanding Voltage** 650 V AC for 1 minute

## **Environmental**

**Temperature Rating:** -55°C to +85°C

\*"RoHS compliant" means that the product or part does not contain any of the following substances in excess of the following maximum concentration values in any homogeneous material, unless the substance is in an application that is exempt under RoHS: (a) 0.1% (by weight) for lead, mercury, hexavalent chromium, polybrominated biphenyls or polybrominated diphenyl ethers; or (b) 0.01% (by weight) for cadmium. Unless otherwise stated in writing by 3M, this information represents 3M's knowledge and belief based on information provided by third party suppliers to 3M.

UL File No.: E68080

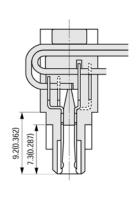
#### **Product Table / Dimensions**

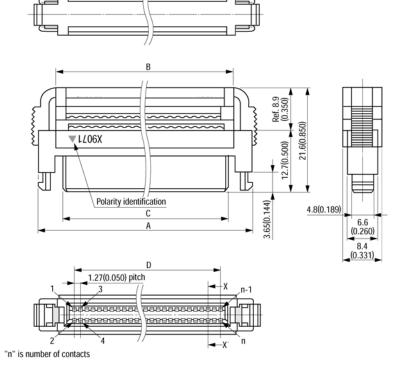
Contact Quantity	A	В	С	D
20	25.43	17.83	15.43	11.43
	[1.001]	[0.702]	[0.607]	[0.450]
26	29.24	21.64	19.24	15.24
	[1.151]	[0.852]	[0.757]	[0.600]
30	31.78	24.18	21.78	17.78
	[1.251]	[0.952]	[0.857]	[0.700]
32	33.05	25.45	23.05	19.05
	[1.301]	[1.002]	[0.907]	[0.750]
34	34.32	26.72	24.32	20.32
	[1.351]	[1.052]	[0.957]	[0.800]

Contact Quantity	Α	В	С	D
40	38.13	30.53	28.13	24.13
	[1.501]	[1.202]	[1.107]	[0.950]
50	44.48	36.88	34.48	30.48
	[1.751]	[1.452]	[1.357]	[1.200]
52	45.75	38.15	35.75	31.75
	[1.801]	[1.502]	[1.407]	[1.250]
60	50.83	43.23	40.83	36.83
	[2.001]	[1.702]	[1.607]	[1.450]
68	55.91	48.31	45.91	41.91
	[2.201]	[1.902]	[1.807]	[1.650]



### X-X´ Cross Section





Note: Strain relief standard.

# **Ordering Information**

P50 - XXXS - EA

Contact Quantity — See Table

> TS-1163-05 Sheet 2 of 2

Application tools: 3640 press (or equivalent), 3443-128 locator platen, 3442-126 platen.

#### **Important Notice**

All statements, technical information, and recommendations related to 3M's products are based on information believed to be reliable, but the accuracy or completeness is not guaranteed. Before using this product, you must evaluate it and determine if it is suitable for your intended application. You assume all risks and liability associated with such use. Any statements related to the product which are not contained in 3M's current publications, or any contrary statements contained on your purchase order shall have no force or effect unless expressly agreed upon, in writing, by an authorized officer of 3M.



**3M Electronics** 

6801 River Place Blvd. Austin, TX 78726-9000 800/225-5373 www.3M.com/electronics

#### Warranty; Limited Remedy; Limited Liability.

This product will be free from defects in material and manufacture for a period of one (1) year from the time of purchase. 3M MAKES NO OTHER WARRANTIES INCLUDING, BUT NOT LIMITED TO, ANY IMPLIED WARRANTY OF MERCHANTABILITY OR FITNESS FOR A PARTICULAR PURPOSE. If this product is defective within the warranty period stated above, your exclusive remedy shall be, at 3M's option, to replace or repair the 3M product or refund the purchase price of the 3M product. Except where prohibited by law, 3M will not be liable for any indirect, special, incidental or consequential loss or damage arising from this 3M product, regardless of the legal theory asserted.



Minimum 10% Post-Consumer Fiber Printed in USA.

© 3M 2006