CTLDM7003-M621

SURFACE MOUNT SILICON N-CHANNEL ENHANCEMENT-MODE MOSFET



• Device is *Halogen Free* by design

APPLICATIONS:

- Load/Power Switches
- Power Supply Converter Circuits
- Battery Powered Portable Equipment

Central semiconductor corp.

www.centralsemi.com

DESCRIPTION:

The CENTRAL SEMICONDUCTOR CTLDM7003-M621 is a silicon N-Channel enhancement-mode MOSFET in a small, thermally efficient, TLM^{TM} 2x1mm package.

MARKING CODE: CS

FEATURES:

- ESD Protection up to 2kV
- Low r_{DS(ON)}
- · Low Threshold Voltage
- Fast Switching
- Logic Level Compatible
- Small TLM™ 2x1mm Package

0.148

0.156

MAXIMUM RATINGS: (T _A =25°C)	SYMBOL		UNITS
Drain-Source Voltage	V_{DS}	50	V
Drain-Gate Voltage	V_{DG}	50	V
Gate-Source Voltage	V_{GS}	12	V
Continuous Drain Current	I _D	280	mA
Maximum Pulsed Drain Current	I_{DM}	1.5	Α
Power Dissipation (Note 1)	P_{D}	0.9	W
Operating and Storage Junction Temperature	$T_{J_{i}}T_{stg}$	-65 to +150	°C
Thermal Resistance	Θ_{JA}	139	°C/W

ELECTRICAL CHARACTERISTICS: (T_A=25°C unless otherwise noted) **SYMBOL TEST CONDITIONS** MAX **UNITS** V_{GS}=5.0V 100 nΑ IGSSF, IGSSR V_{GS} =10V2.0 μΑ IGSSF, IGSSR V_{GS} =12V2.0 μΑ IGSSF, IGSSR V_{DS}=50V, V_{GS}=0 50 nΑ IDSS V_{GS}=0, I_D=10μA 50 \/ **BVDSS** V_{GS(th)} $V_{DS}\text{=}V_{GS}\text{, }I_{D}\text{=}250\mu\text{A}$ 0.49 1.0 V V_{SD} V_{GS}=0, I_S=115mA 1.4 ٧ V_{GS} =1.8V, I_D =50mA 1.6 3.0 Ω rDS(ON) V_{GS} =2.5V, I_D =50mA 1.3 2.5 Ω rDS(ON) V_{GS} =5.0V, I_D =50mA 1.1 2.0 Ω rDS(ON) V_{DS} =10V, I_{D} =200mA 200 mS 9FS V_{DS} =25V, V_{GS} =0, f=1.0MHz 5.0 pF C_{rss} V_{DS} =25V, V_{GS} =0, f=1.0MHz 50 pF C_{iss} V_{DS} =25V, V_{GS} =0, f=1.0MHz 25 рF $\mathsf{C}_{\mathsf{oss}}$ V_{DS} =25V, V_{GS} =4.5V, I_{D} =100mA 0.764 nC $Q_{g(tot)}$

Notes: (1) FR-4 Epoxy PCB with copper mounting pad area of 33mm².h

 V_{DS} =25V, V_{GS} =4.5V, I_{D} =100mA

 V_{DS} =25V, V_{GS} =4.5V, I_{D} =100mA

 Q_{gs}

 Q_{gd}

R2 (9-February 2015)

nC

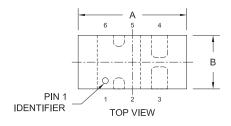
nC


CTLDM7003-M621

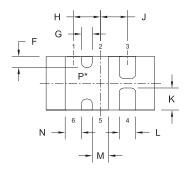
SURFACE MOUNT SILICON N-CHANNEL ENHANCEMENT-MODE MOSFET



TLM621 CASE - MECHANICAL OUTLINE

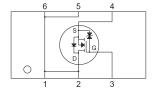






BOTTOM VIEW *Exposed pad P connects pins 1, 2, 5, and 6.

PIN CONFIGURATION

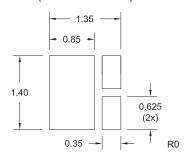


DIMENSIONS					
SYMBOL	INCHES		MILLIMETERS		
STIVIBUL	MIN	MAX	MIN	MAX	
Α	0.073	0.085	1.850	2.150	
В	0.033	0.045	0.850	1.150	
С	0.028	0.031	0.700	0.800	
D	0.006		0.150		
E	0.000	0.002	0.000	0.050	
F	0.008		0.200		
G	0.010		0.250		
Н	0.020		0.500		
J	0.020		0.5	00	
K	0.012	0.020	0.300	0.500	
L	0.007	0.012	0.180	0.300	
М	0.007	0.012	0.180	0.300	
N	0.007	0.012	0.180	0.300	
TLM621 (RFV: R2)					

TLM621 (REV: R2)

SUGGESTED MOUNTING PADS

(Dimensions in mm)



LEAD CODE:

- 1) Drain
- 2) Drain
- 3) Gate
- 4) Source
- 5) Drain
- 6) Drain

MARKING CODE: CS

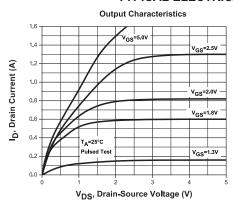
R2 (9-February 2015)

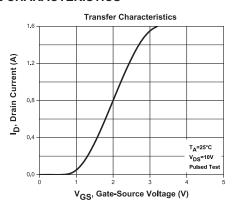
CTLDM7003-M621

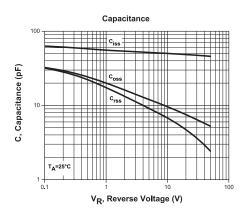
SURFACE MOUNT SILICON N-CHANNEL ENHANCEMENT-MODE MOSFET

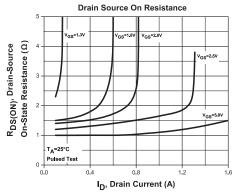


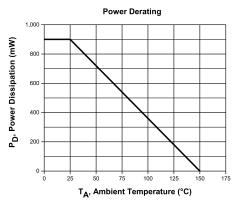
TYPICAL ELECTRICAL CHARACTERISTICS











R2 (9-February 2015)

OUTSTANDING SUPPORT AND SUPERIOR SERVICES



PRODUCT SUPPORT

Central's operations team provides the highest level of support to insure product is delivered on-time.

- Supply management (Customer portals)
- · Inventory bonding
- · Consolidated shipping options

- · Custom bar coding for shipments
- · Custom product packing

DESIGNER SUPPORT/SERVICES

Central's applications engineering team is ready to discuss your design challenges. Just ask.

- Free guick ship samples (2nd day air)
- Online technical data and parametric search
- SPICE models
- · Custom electrical curves
- · Environmental regulation compliance
- Customer specific screening
- · Up-screening capabilities

- Special wafer diffusions
- PbSn plating options
- Package details
- Application notes
- · Application and design sample kits
- Custom product and package development

REQUESTING PRODUCT PLATING

- 1. If requesting Tin/Lead plated devices, add the suffix "TIN/LEAD" to the part number when ordering (example: 2N2222A TIN/LEAD).
- 2. If requesting Lead (Pb) Free plated devices, add the suffix "PBFREE" to the part number when ordering (example: 2N2222A PBFREE).

CONTACT US

Corporate Headquarters & Customer Support Team

Central Semiconductor Corp. 145 Adams Avenue Hauppauge, NY 11788 USA

Main Tel: (631) 435-1110 Main Fax: (631) 435-1824

Support Team Fax: (631) 435-3388

www.centralsemi.com

Worldwide Field Representatives: www.centralsemi.com/wwreps

Worldwide Distributors:

www.centralsemi.com/wwdistributors

For the latest version of Central Semiconductor's **LIMITATIONS AND DAMAGES DISCLAIMER**, which is part of Central's Standard Terms and Conditions of sale, visit: www.centralsemi.com/terms

www.centralsemi.com (001)



Product End of Life Notification

PDN ID:	PDN01096
Notification Date:	8/07/18
Last Buy Date:	2/07/19
Last Shipment Date	8/07/19

Summary: All devices in the TLM621 and TLM621H packages are discontinued and now classified as End of Life (EOL).

Although Central Semiconductor Corp. makes every effort to continue to produce devices that have been proclaimed EOL (End of Life) by other manufacturers, it is an accepted industry practice to discontinue certain devices when customer demand falls below a minimum level of sustainability. Accordingly, the following product(s) have been transitioned to End of Life status as part of Central's ongoing Product Management Process. Any replacement products are noted below. The effective date for placing last purchase orders will be six (6) months from the date of this notice and twelve (12) months from the notice date for final shipments, and minimum order quantities may apply. The last purchase and shipment dates may be extended if inventory is available.

Central Part Number	Replacement
CTLDM7002A-M621 BK	N/A, Stock Only
CTLDM7002A-M621 TR	N/A, Stock Only
CTLDM7003-M621 BK	N/A, Stock Only
CTLDM7003-M621 TR	N/A, Stock Only
CTLDM7120-M621H BK	N/A, Stock Only
CTLDM7120-M621H TR	N/A, Stock Only
CTLDM8002A-M621 BK	N/A, Stock Only
CTLDM8002A-M621 TR	N/A, Stock Only
CTLDM8002A-M621H BK	N/A, Stock Only
CTLDM8002A-M621H TR	N/A, Stock Only
CTLDM8120-M621H BK	N/A, Stock Only
CTLDM8120-M621H TR	N/A, Stock Only
CTLSH05-40M621 BK	N/A, Stock Only
CTLSH05-40M621 TR	N/A, Stock Only
CTLSH1-40M621H BK	N/A, Stock Only
CTLSH1-40M621H TR	N/A, Stock Only
CTLT3410-M621 BK	N/A, Stock Only
CTLT3410-M621 TR	N/A, Stock Only
CTLT7410-M621 TR	N/A, Stock Only

Central would be happy to assist you by providing additional information or technical data to help locate an alternate source if we have no replacement available. Please email your requests to engineering@centralsemi.com.

DISCLAIMER: This End of Life (EOL) notification is in accordance with JEDEC standard JESD48 - Product Discontinuance. Central Semiconductor Corp. will make every effort to offer life-time buy (LTB) opportunities and/or offer replacement devices to existing customers for discontinued devices, however, one or both may not be possible for all devices. Please contact your local Central Semiconductor sales representative for LTB opportunities/additional information.

CCC785 REV 002