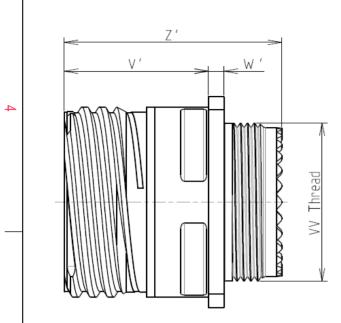

	I	۵	н п	m		0
--	---	---	------------	---	--	---







LAYOUT SHOWN AS

Keying Shown as example

ΙL

С

CHARACTERISTICS

BASIC SERIES:

SHELL SIZE : 13

PLATING : M = Nickel

Н

SHELL TYPE : Square Flange Receptacle

CONTACT TYPE : Standard Crimp Contact

ယ

-Standard : Based on MIL-DTL-38999 Series III

	-Shell Material	: Composite
	-Shell Plating	: Nickel
	-Insulator	: Thermoplastic
	-Contacts	: Copper Alloy
	-Seals & Grommet	: Silicon Elastomer
N	-Contact Plating	: Gold over copper Alloy 0.8µm minimum
	-Durability	: 500 Mating cycles
	-Delivered without Sou	uriau contacts
	-Temperature Range	: -65°C to +200°C
	-Salt Spray	: 2000 hours
_	-Mass	: 12.9 g ± 10%

8D 0

G

13

Μ

08

Ρ

F

Dim	Nominal
Р	3.25±0.2
PP	4.93±0.2
R1	23.01
R2	20.62
S	28.6±0.3
V'	19.5+1.4/-0
W'	2.1/3.65
Ζ'	32 Max
VV THREAD	M18x1-6g

Delivered W/O Contacts


CONTACT LAYOUT : 13-08

CONTACT TYPE : PIN(500 Matings)

Е

ORIENTATION : C

SOURIAU shall not be liable for a due to a use of the Products the Specifications issued by either (professional recommend



σ	A				
			4		
S EXAMPLE			3		
any non-conformit which does not co or of the Parties or b adation, technical no intry Jurisd R BMO8PCL	mply with by a third party		2		
	CUSTOMER DRAWING	MOD N°			
	e Receptacle 8D series				
ar	NPRDS / PROJECT 859		1		
COM This document is the property of SOURIAU it must not be reproduced or communicated without permission					
U DRG N°		SHEET			
M08PCL-C	A	1/2	J		

		۵	٣	m		0
		Contact Layout				Panel Cutout
4	-×	$ \begin{pmatrix} & & & & \\ & & & & \\ & & & \\ & & & & \\ & & & & \\ & & & & \\ & & & & \\ & & & & \\ & & & & \\ & & & & \\ & & & & \\ & & & & \\ & & & & \\ & & & & \\ & & & & \\ & & & & \\ & & & & \\ & & & & \\ & & & & \\ & & & & \\ & &$			ň	SQUARE FLANGE RECEPTACLE (TYPE 0) REAR MOUNTING
	Com posi II A B CC D D E F G G H	Uion D X-axis (mm) Y-axis (mm) A +.065 (1.65) +.157 (3.99) B +.170 (4.32) +.000 (0.00) C +.120 (3.05) 120 (3.05) D .000 (0.00) 170 (4.32) E 120 (3.05) 120 (3.05) F 170 (4.32) +.000 (0.00) S 065 (1.65) +.157 (3.99)			<u>~</u> –	
ى ك		nter of Size Service Contact Supersedes Intacts contacts rating location 8 8 20 I All MS20051-8				Dim ØA ØAA R1 ØT
	_					SOURIAU shall not be liable for any due to a use of the Products whi the Specifications issued by either of (professional recommendati
23						Country FR
					A 15-10-20 ISS DATE Designed By:	PN: 8D013M
					TITLE SCALE	General linear Tolerances:
<u> </u>					NA SOURIA	
			_		FORMAT A3	SOURIAU 8D013M0
	Н	G	F	E	D	C

