Cartridge Fuses





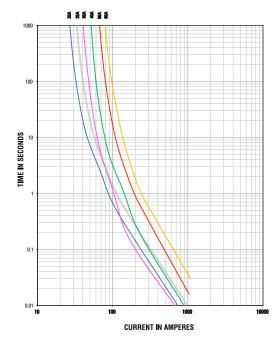
JCASE® Cartridge Fuses



JCASE[®] Shunt

Time-Current

Characteristic Curves



JCASE® Cartridge Fuses Rated 32V

The JCASE® is a cartridge style fuse with female terminal design. JCASE® provides both increased time delay and low voltage drop to protect high current circuits. JCASE® has the ability to handle inrush currents.

Specifications

Voltage Rating: 32 VDC Interrupting Rating: 1000A @ 32 VDC Recommended Environmental Temperature: -40° C to + 125 $^{\circ}$ C

Housing Material: PA66-GF13 (U.L. 94 Flammability rating – HB)
Housing Material (60A): PA66-GF13HS (U.L. 94 Flammability rating – HB)

Housing Material (SHUNT): PA66

Cover Material: PC (U.L. 94 Flammability rating — HB)

New Weight Per Fuse: 3.8g \pm 10% Insertion Force: 53N max. (12 lb.) Extraction Force: 9N min. (2 lb.) Complies with: SAE 2741, ISO 8820-4



RoHS

Ordering Information

Rating	Package Size		
20 - 60	2200		
20 - 60	500		
20 - 60	10		
SHUNT	2200		
SHUNT	1		
	20 - 60 20 - 60 20 - 60 SHUNT		

Time-Current Characteristics

% of Rating	Opening Time Min / Max (s)
110	360,000 / ∞
135	60 / 1800
200	4 / 60
350	0.2 / 7
600	0.04 / 1

Ratings

Part Number	Current Rating (A)	Housing Material Color	Test Cable Size (mm²)	Typ. Voltage Drop (mV)	Typ. Cold Resistance (m Ω)	Typ. I ² t (A ² s)
0495020_	20		4	106	4.29	1,700
0495025_	25		4	101	3.28	3,200
0495030_	30		4	91	2.12	1,500
0495040_	40		4	87	1.30	3,700
0495050_	50		6	88	0.99	8,800
0495060_	60		6	87	0.76	19,500
0495900	SHUNT		-	-	-	-

The typical I2t is an average value calculated from the breaking capacity tests by using the melting time before the arcing occurs.

REV 11042021

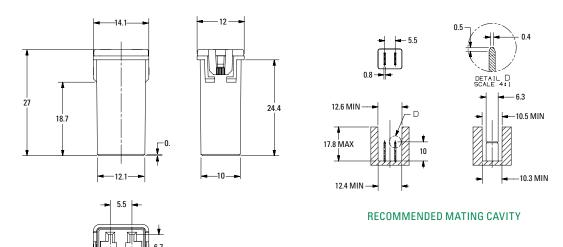
Cartridge Fuses



JCASE® Cartridge Fuses Rated 32V

Dimensions

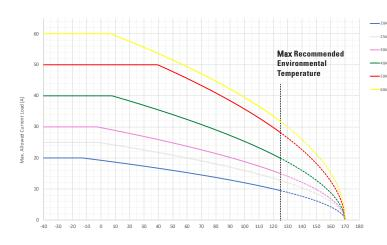
Dimensions in mm for reference only. See outline drawing for dimensions and tolerances.



Typical Derating of Fuse Melting Element

Temperature Security Margin is 20%

Please contact Littelfuse® for Details Regarding Derating Test Set-Up.



Temperature Table

	max. allowed current load [A] at ambient temperature (typical derating)						
	-40°C	0°C	20°C	65°C	85°C	110°C	125°C
20A	20	20	20	17	15	12	10
25A	25	25	25	20	18	15	13
30A	30	30	30	28	25	21	18
40A	40	40	40	37	33	27	23
50A	50	50	49	40	36	29	25
60A	60	60	60	51	46	38	33

SHUNT Maximum Continuous Load: 50A

Derating curves may change depending on the final condition of the application (terminals characteristics, wire size etc...). Please ask Littelfuse for more information.

REV 11042021