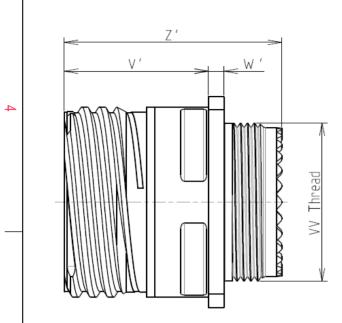
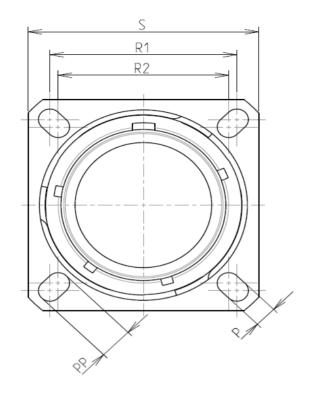

| | T | G | T | . m | | 0 |
|---|---|---|----------|-----|---|---|
| _ | | | | | _ | |







LAYOUT SHOWN AS

Keying Shown as example

CHARACTERISTICS

-Salt Spray

BASIC SERIES:

SHELL SIZE : 11

PLATING : M = Nickel

Н

SHELL TYPE : Square Flange Receptacle

CONTACT TYPE : Standard Crimp Contact

ယ

 \sim

-Standard : Based on MIL-DTL-38999 Series III

-Shell Material : Composite : Nickel -Shell Plating -Insulator : Thermoplastic -Contacts : Copper Alloy : Silicon Elastomer -Seals & Grommet -Contact Plating : Gold over copper Alloy 0.8µm minimum -Durability : 500 Mating cycles -Delivered with Souriau contacts and Accessories : -65°C to +200°C -Temperature Range

: 2000 hours

8D 0

G

11

Μ

04

Н

F

Ν

| Dim | Nominal |
|-----------|-------------|
| Р | 3.25±0.2 |
| РР | 4.93±0.2 |
| R1 | 20.62 |
| R2 | 18.26 |
| S | 26.2±0.3 |
| V' | 19.5+1.4/-0 |
| W' | 2.1/3.65 |
| Ζ' | 32 Max |
| VV THREAD | M15x1-6g |


ORIENTATION : N

CONTACT TYPE : PIN (1500 Matings)

Е

CONTACT LAYOUT : 11-04

SOURIAU shall not be liable for due to a use of the Products the Specifications issued by either (professional recommend



| Φ | | А | | | | |
|--|---|-----------|--------------|---|--|--|
| | | | | | | |
| R | | | | 4 | | |
| | | | | 3 | | |
| S EXAMPLE | | | | | | |
| r any non-conformity or damage s which does not comply with er of the Parties or by a third party ndation, technical notice.) | | | | | | |
| untry Juriso FR | Jurisdiction & Control List Not Listed | | | | | |
| 1M04HN | VI04HN | | | | | |
| | | | | | | |
| | CUSTOME | R DRAWING | MOD N° | | | |
| site Receptacle 8D series | | | | | | |
| ar | NPRDS / PROJECT 859 | | | | | |
| J.COM This document is the property of SOURIAU it must not be reproduced or communicated without permission | | | | | | |
| U DRG N° M04HN-C | | | SHEET 1/2 | | | |
| B | | A | - | J | | |
| | | | | | | |

| - | т | ۵ | г г | m | | 0 | |
|----------|-------------------------|--|------------|---|--|---|------------------------------------|
| | | Contact Layout | | | | Ρ | Panel Cutou |
| 4 | -x_ | $ \begin{array}{ccc} \bullet & \bullet \\ \bullet & $ | | | Î | SQUARE FLANGE RECEPTACLE (TYPE 0) REAR MOUNTING | |
| | size ^{no.} con | Uon (mm) X-axis (mm) Y-axis (mm) + .065 (1.65) + .065 (1.65) + .065 (1.65) 065 (1.65) 065 (1.65) 065 (1.65) | | | 2 | | ØT_ |
| ω | | | | | | Dim ØA ØAA R1 ØT | |
| | + | | | | | SOURIAU shall not be lia due to a use of the Pi the Specifications issued b (professional reco | roducts whi by either of |
| N | | | | | | | Country FR |
| | | | | | A 07-10-20 ISS DATE Designed By: | D16 First Release Latest modification - by Date: | J011N |
| | | | | | SCALE | Cor | mposite eral linear erances: |
| → | | | | | NA SOURIA | | ± |
| | | | | | FORMAT A3 | | JRIAU 011M(|
| L | Н | G | F | E | D | C | |

