1628845

https://www.phoenixcontact.com/pc/products/1628845

**PHŒNIX** CONTACT

Please be informed that the data shown in this PDF document is generated from our online catalog. Please find the complete data in the user documentation. Our general terms of use for downloads are valid.



M23, Coupler connector, series: M23 PRO, straight, shielded: yes, for standard and ONECLICK fast locking system, No. of pos.: 5+PE, contact connection type: Socket, Crimp connection, cable diameter range: 7.5 mm ... 12 mm, Item is lead-free in accordance with RoHS II without Exemption 6c (Pb <0.1%)

### Your advantages

- · Solutions with cross-manufacturer compatibility for standard and fast locking systems
- · Modern, consistent design for highly convenient operation
- Easy, cost-effective cable assembly: uniform shielding of M17 to M40

### Commercial data

Item number	1628845
Packing unit	1 pc
Minimum order quantity	1 pc
Product key	ABRBBG
GTIN	4055626763293
Weight per piece (including packing)	131.9 g
Weight per piece (excluding packing)	22.22 g
Customs tariff number	85366990
Country of origin	DE

1628845

https://www.phoenixcontact.com/pc/products/1628845

### **PHŒNIX** CONTACT

### Technical data

General	Order crimp contacts 6 x Ø 2 mm separately
General	Please observe the derating curve.
ifety note	
Safety note	WARNING: The connectors may not be plugged in or disconnected under load. Ignoring the warning or improper use may damage persons and/or property.
	WARNING: Commission properly functioning products only. The products must be regularly inspected for damage. Decommission defective products immediately. Replace damaged products. Repairs are not possible.
	<ul> <li>WARNING: Only electrically qualified personnel may install an operate the product. They must observe the following safety notes. The qualified personnel must be familiar with the basics electrical engineering. They must be able to recognize and prevent danger. The relevant symbol on the packaging indicate that only personnel familiar with electrical engineering are allowed to install and operate the product.</li> </ul>
	• The products are suitable for applications in plant, controller, and electrical device engineering.
	<ul> <li>When operating the connectors in outdoor applications, they must be separately protected against environmental influences</li> </ul>
	<ul> <li>Assembled products may not be manipulated or improperly opened.</li> </ul>
	<ul> <li>Only use mating connectors that are specified in the technical data of the standards listed (e.g. the ones listed in the product accessories online at phoenixcontact.com/products).</li> </ul>
	When using the product in direct connection with third-party manufacturers, the user is responsible.
	<ul> <li>For operating voltages &gt; 50 V AC, conductive connector housings must be grounded</li> </ul>
	<ul> <li>Ensure that the protective or functional ground has been properly connected.</li> </ul>
	<ul> <li>VDE 0100/1.97 § 411.1.3.2 and DIN EN 60 204/11.98 § 14.1. are applicable when combining several circuits in a cable and/o connector</li> </ul>
	Only use tools recommended by Phoenix Contact
	<ul> <li>The installation notes/Design In documents online on the download page at phoenixcontact.com/products must be observed for this product.</li> </ul>
	<ul> <li>Operate the connector only when it is fully plugged in and interlocked.</li> </ul>
	• Ensure that when laying the cable, the tensile load on the connectors does not exceed the upper limit specified in the standards.
	Observe the minimum bending radius of the cable. Lay the cable without twisting it.
	<ul> <li>The connector warms up in normal operation. Depending on t ambient conditions, the surface of the connector can continue t</li> </ul>

#### 1628845

https://www.phoenixcontact.com/pc/products/1628845

warm up. In this case, the user is responsible for posting warnings (e.g. DIN EN ISO 13732-1:2008-12).

#### Product properties

Product type

Circular connector (cable-side)

#### Connector

Note	Order information: Order crimp contacts 6 x Ø 2 mm separately
Insulation body material	PA 6.6
Insertion/withdrawal cycles	100
Connection method	Crimp connection
Contact switching type	Socket
Application	Power
Number of positions	6
Connection profile	5+PE
Contact diameter Power contacts	2 mm
Litz wire cross-section Power contacts min.	0.25 mm <sup>2</sup>
Litz wire cross-section Power contacts max.	4 mm <sup>2</sup>
Rated current Power contacts	30 A
Note	for max. connection cross section
Rated voltage	630 V
Rated surge voltage	6 kV
Overvoltage category	III
Degree of pollution	3
Installation height	3000 m
using	
Housing material	GD-Zn
Type of locking	for standard and ONECLICK fast locking system
Pg screw connection	none

60	~
Se	a

Thread type

External cable diameter	7.5 mm 12 mm
Seal material	FKM

M23

IP66 / IP68 (2 m / 24 h)

#### Environmental and real-life conditions

Degree of protection (plugged in)

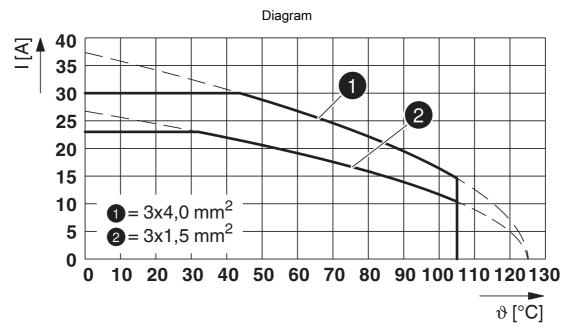
Ambient conditions	
Ambient temperature (operation)	-40 °C 105 °C (see to derating)
Altitude	2000 m
Permanent temperature	125 °C (DIN EN 60512-9-2 / 1000 h)



1628845

https://www.phoenixcontact.com/pc/products/1628845

### Drawings



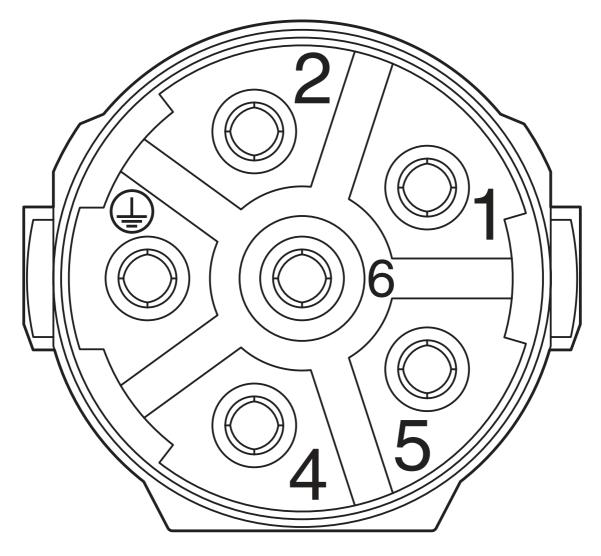
I = current strength,  $\vartheta$  = ambient temperature, 3 x 30 A (curve 1), 3 x 24 A (curve 2)



1628845

https://www.phoenixcontact.com/pc/products/1628845

Schematic diagram

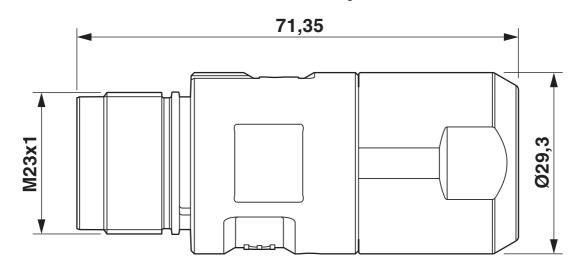




1628845

https://www.phoenixcontact.com/pc/products/1628845

Dimensional drawing



Dimensional drawing




https://www.phoenixcontact.com/pc/products/1628845

### Approvals

<u>ب</u>

🌣 To download certificates, visit the product detail page: https://www.phoenixcontact.com/pc/products/1628845



**CUL Listed** Approval ID: E468743-20190627

cULus Listed

PHENIX

1628845

https://www.phoenixcontact.com/pc/products/1628845



### Classifications

#### ECLASS

ECLASS-11.0	27440102
ECLASS-12.0	27440116
ECLASS-13.0	27440116

#### ETIM

	ETIM 8.0	EC002635
UNSPSC		
	UNSPSC 21.0	39121400

1628845

https://www.phoenixcontact.com/pc/products/1628845



### Environmental product compliance

China RoHS	Environmentally friendly use period: unlimited = EFUP-e
	No hazardous substances above threshold values

1628845

https://www.phoenixcontact.com/pc/products/1628845



Accessories

#### FLANGE-M23PRO-PW - Square mounting flange

1055768 https://www.phoenixcontact.com/pc/products/1055768

Square mounting flange, Axial seal, 4xM3



#### SF-20KS021 - Crimp contact

1621576 https://www.phoenixcontact.com/pc/products/1621576



Crimp contact, Socket, turned, contact diameter: 2 mm, crimp range: 0.25 mm<sup>2</sup> .. . 1 mm<sup>2</sup>, Alternative product in accordance with RoHS II without Exemption 6c (Pb <0.1%) item no.: 1244461

1628845

https://www.phoenixcontact.com/pc/products/1628845



SF-20KS022 - Crimp contact

1621577

https://www.phoenixcontact.com/pc/products/1621577



Crimp contact, Socket, turned, contact diameter: 2 mm, crimp range: 1.5 mm<sup>2</sup> ... 2.5 mm<sup>2</sup>, Alternative product in accordance with RoHS II without Exemption 6c (Pb <0.1%) item no.: 1244461

#### SF-20KS023 - Crimp contact

1621578 https://www.phoenixcontact.com/pc/products/1621578



Crimp contact, Socket, turned, contact diameter: 2 mm, crimp range:  $2.5 \text{ mm}^2 \dots 4 \text{ mm}^2$ , Alternative product in accordance with RoHS II without Exemption 6c (Pb <0.1%) item no.: 1244462

#### 1628845

https://www.phoenixcontact.com/pc/products/1628845

#### PROT-M23PRO-OT-IP20 - Plastic protective cap

#### 1055753

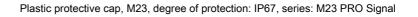
https://www.phoenixcontact.com/pc/products/1055753



Plastic protective cap, M23, degree of protection: IP20, series: M23 PRO

#### PROT-M23PRO-OT-IP67 - Plastic protective cap

1055749 https://www.phoenixcontact.com/pc/products/1055749





PHŒN

1628845

https://www.phoenixcontact.com/pc/products/1628845

#### M23PRO-VIB-ORING-OR - Sealing ring

#### 1521137

https://www.phoenixcontact.com/pc/products/1521137

Vibration O-ring, optional accessory for M23 PRO device connectors



#### M23PRO-VIB-ORING-GN - Sealing ring

1521138 https://www.phoenixcontact.com/pc/products/1521138

Vibration O-ring, optional accessory for M23 PRO device connectors



Phoenix Contact 2023 © - all rights reserved https://www.phoenixcontact.com

PHOENIX CONTACT GmbH & Co. KG Flachsmarktstraße 8 D-32825 Blomberg +49 (0) 5235-3 00 info@phoenixcontact.com PHŒN