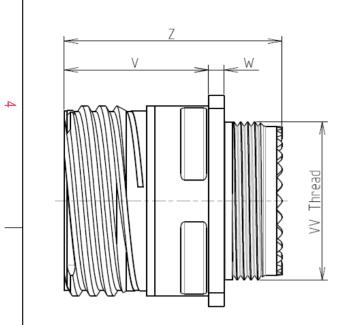
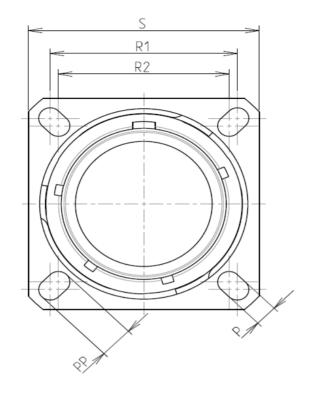
± I	Q	н г	m	0







LAYOUT SHOWN AS

Keying Shown as example

CHARACTERISTICS

BASIC SERIES:

SHELL SIZE : 11

PLATING : F = Nickel

Н

SHELL TYPE : Square Flange Receptacle

CONTACT TYPE : Standard Crimp Contact

ယ

 \sim

-Standard : Based on MIL-DTL-38999 Series III

-Shell Material : Aluminium : Nickel -Shell Plating -Insulator : Thermoplastic -Contacts : Copper Alloy : Silicon Elastomer -Seals & Grommet -Contact Plating : Gold over copper Alloy 0.8µm minimum -Durability : 500 Mating cycles -Delivered with Souriau contacts and Accessories : -65°C to +200°C -Temperature Range -Salt Spray : 48 hours -Mass : 11.73 g ± 10%

8D 0

G

11

F

98

А

F

С

Dim	Nominal
Р	3.25±0.2
PP	4.93±0.2
R1	20.62
R2	18.26
S	26.2±0.3
V	20.83+0/-1.25
W	2.1/2.5
Z	31.5 Max
VV THREAD	M15x1-6g


ORIENTATION : C

CONTACT TYPE : PIN(500 Matings)

Е

CONTACT LAYOUT : 11-98

SOURIAU shall not be liable for a due to a use of the Products the Specifications issued by either (professional recommend



σ		А					
				4			
AS EXAMPLE				3			
any non-conformity or damage which does not comply with er of the Parties or by a third party dation, technical notice.)							
1F98AC	F98AC						
	CUSTOME	R DRAWING	MOD N°	<u> </u>			
um Receptac	im Receptacle 8D series						
ar .	NPRDS / PROJECT 859						
J.COM This document is the property of SOURIAU it must not be reproduced or communicated without permission							
U DRG N° F98AC-C			SHEET 1/2				
B		A		J			

		۵	٣	m	D	0	
		Contact Layout					Panel Cutout
4	-×($ \begin{array}{c} & & & \\ & & & & \\ & & & \\ & & & & \\ & & & & \\ & & & & \\ & & & & \\ & & & & \\ & & & & \\ & & & & \\ & & & & \\ & & & & \\ & & & & \\ & & & & \\ & & & & \\ & & & & \\ & & & & \\ & & & & \\ & & & & \\ & & & & \\ & $			1	SQUARE FLANGE RECEPTACLE (T REAR MOUNTING	
	Cont post ID A B C C D E F Sheli Arrangement Numb	tion X-axis (mm) Y-axis (mm) A +.000 (0.00) +.130 (3.30) 3 +.130 (3.30) +.000 (0.00) 2 +.065 (1.65) 113 (2.87) 2 065 (1.65) 113 (2.87) 2 130 (3.30) +.000 (0.00) 5 +.000 (0.00) +.000 (0.00)	1		¥ ∑ –		ØT
	Shell Arrangement no. Numbrand conta 11 -98 6	acts contacts rating location					Dim
ယ							ØA ØAA R1 ØT
						due to a use of the Specifications	ot be liable for any of the Products whi issued by either of mal recommendati
N							Country FR
						Р	N: 8D011F
					A 14-10-20 ISS DATE	16 First Release	n - by
					Designed By:	Date:	
					SCALE		Aluminium General linear
<u> </u>					NA		Tolerances: ±
					SOURIA	U WWW.	SOURIAU.C
					FORMAT A3	1	SOURIAU 8D011F9
	Н	G	F	E	D	C	

