

TABLE 1					
ITEM	COMPONENT	-GF	-GG	-HH	-HF
1	SUB ASSEMBLY	SUB-DIN7A-PP-C-FN-ST-CA3	SUB-DIN7A-PP-C-GN-ST-CA3	SUB-DIN7A-PP-C-HN-ST-CA3	SUB-DIN7A-PP-C-FN-ST-CA3
2	PIN	DIN7A-P-C-G-ST-CA3-PIN		DIN7A-P-C-H-ST-CA3-PIN	
3	FERRULE	SMA-FER-001-N			

NOTES:

- 1. NOTE DELETED.
- 2. NOTE DELETED.
- 3. NOTE DELETED.
- 4. PRODUCT TO BE PACKAGED PER PRECISION RF SECTION OF PACKAGING MANUAL.
- 5. NOTE DELETED.
- 6. NOTE DELETED.
- 7. NOTE DELETED.

UNLESS OTHERWISE SPECIFIED, DIMENSIONS ARE IN MILLIMETERS [INCHES] TOLERANCES ARE: **ANGLES** DECIMALS .X: ±0.3 [.01] .XX: ±0.13 [.005]

THIS DOCUMENT CONTAINS CONFIDENTIAL AND PROPRIETARY INFORMATION AND ALL DESIGN, MANUFACTURING, REPRODUCTION, USE, PATENT RIGHTS AND SALES RIGHTS ARE EXPRESSLY RESERVED BY SAMTEC, INC. THIS DOCUMENT SHALL NOT BE DISCLOSED. IN WHOLE OR PART, TO ANY UNAUTHORIZED PERSON OR ENTITY NOR REPRODUCED, TRANSFERRED OR INCORPORATED IN ANY WRITTEN CONSENT OF SAMTEC, INC.

SHEET SCALE: 2:1

PROPRIETARY NOTE

.XXX: ±0.051 [.0020] DO NOT SCALE DRAWING

SHELL, FERRULE: BRASS CONTACT: BRASS **GASKET: SILICONE** DIELECTRIC: PTFE



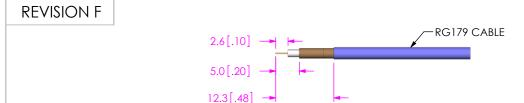
PHONE: 812-944-6733 FAX: 812-948-5047 e-Mail: info@SAMTEC.com

TRUE 75 OHM, DIN 1.0/2.3 STRAIGHT PLUG, RG179

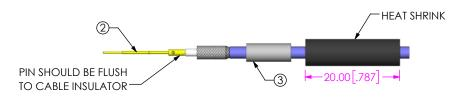
DIN7A-PP-C-XX-ST-CA3-X

BY: TALON Z 02/22/2010 SHEET 1 OF 3


F:\DWG\MISC\MKTG\DIN7A-PP-C-XX-ST-CA3-X-MKT.SLDDRW



IN-PROCESS 1 STRIP CABLE AND TIN INNER CONDUCTOR



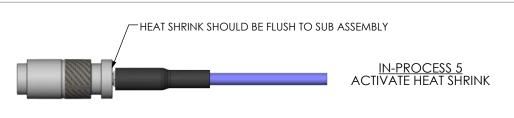
IN-PROCESS 2 ADD HEAT SHRINK & FERRULE TO TUBING SOLDER SIGNAL PIN



IN-PROCESS 3
FLARE SHIELD & ADD SUB ASSEMBLY



IN-PROCESS 4 CRIMP FERRULE (USE RF CRIMP HAND TOOL #CAT-RF-FER-01) (USE .128" HEX DIE)



* PROPRIETARY NOTE THIS DOCUMENT CONTAINS CONFIDENTIAL AND

PROPRIETARY INFORMATION AND ALL DESIGN, MANUFACTURING, REPRODUCTION, USE, PATENT RIGHTS AND SALES RIGHTS ARE EXPRESSLY RESERVED BY SAMTEC, INC. THIS DOCUMENT SHALL NOT BE DISCLOSED, IN WHOLE OR PART, TO ANY UNAUTHORIZED PESSON OR ENTION OR REPRODUCED, TRANSSERBED OR INCORPORATED IN ANY OTHER PROJECT IN ANY MANNER WITHOUT THE EXPRESS WRITTEN CONSENT OF SAMTEC, INC.

DO NOT SCALE DRAWING

SHEET SCALE: 1.25:1



520 PARK EAST BLVD, NEW ALBANY, IN 47150 PHONE: 812-944-6733 FAX: 812-948-5047 e-Mail: info@SAMTEC.com code: 55322

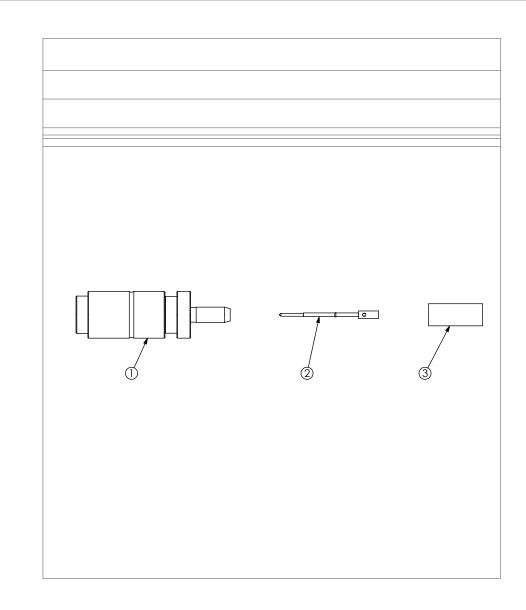
CALE DRAWING DESCRIP

TRUE 75 OHM, DIN 1.0/2.3 STRAIGHT PLUG, RG179

DIN7A-PP-C-XX-ST-CA3-X

BY: TALON Z 02/22/2010 SHEET 2 OF 3

F:\DWG\MISC\MKTG\DIN7A-PP-C-XX-ST-CA3-X-MKT.SLDDRW



REVISION F

PACKAGING VIEW DIN7A-PP-C-XX-ST-CA3 SHOWN



THIS DOCUMENT CONTAINS CONFIDENTIAL AND PROPRIETARY INFORMATION AND ALL DESIGN, MANUFACTURING, REPRODUCTION, USE, PATENT RIGHTS AND SALES RIGHTS ARE EXPRESSLY RESERVED BY SAMTEC, AND SALES MIGHTS ARE EXPRESSLY RESERVED BY SAMILY OF A MINITHE DOCUMENT SHALL NOT BE DISCLOSED, IN WHOLE
OR PART, TO ANY UNAUTHORIZED PERSON OR ENTITY NOR
REPRODUCED, TRANSFERRED OR INCORPORATED IN ANY
OTHER PROJECT IN ANY MANNER WITHOUT THE EXPRESS
WRITTEN CONSENT OF SAMTEC, INC. 520 PARK EAST BLVD, NEW ALBANY, IN 47150 PHONE: 812-944-6733 FAX: 812-948-5047 e-Mail: info@SAMTEC.com code: 55322

DO NOT SCALE DRAWING

DESCRIPTION:

TRUE 75 OHM, DIN 1.0/2.3 STRAIGHT PLUG, RG179

e-Mail: info@SAMTEC.com

DIN7A-PP-C-XX-ST-CA3-X BY: TALON Z 02/22/2010 SHEET 3 OF 3

SHEET SCALE: 1:0.666667