



Micro Commercial Components

Micro Commercial Components 20736 Marilla Street Chatsworth Chatsworth, CA 91311

Phone: (818) 701-4933 Fax: (818) 701-4939

ESDBV5V0AE2

Features

- Bi-directional ESD protection of one line
- Low reverse stand-off voltage:5V
- Low leakage
- Low clamping voltage
- IEC 61000-4-2 level 4 ESD protection
- Lead Free Finish/RoHS Compliant ("P" Suffix designates RoHS Compliant. See ordering information)
- Epoxy meets UL 94 V-0 flammability rating
- Moisture Sensitivity Level 1

Maximum Ratings

• Operating Junction &StorageTemperature: -55°C to +150°C

Parameter		Symbol	Limits	unit
IEC61000-4-2(ESD)	Air		±15	10.7
	Contact		±8	KV
ESD Voltage per human body model			16	ΚV
ESD Voltage Machine Modele			400	V
Peak Pulse Power(8/20us Waveform)		Ppp	52	W
Peak Pulse Current(8/20us Waveform)		lpp	4	Α

Marking Code:



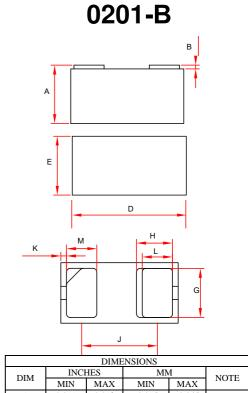
I=Device Code

Front side

Pin Configuration

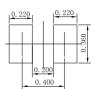


ESD Protection Device



DIM	INCHES		MN	NOTE	
DIN	MIN	MAX	MIN	MAX	NOTE
A	0.011	0.013	0.275	0.345	
В	0.000	0.004	0.010	0.090	
D	0.022	0.026	0.570	0.670	
E	0.011	0.015	0.270	0.370	
G	0.009	0.012	0.225	0.295	
H	0.007 REF.		0.190 REF.		
J	0.014	0.017	0.365	0.435	
K	0.001REF.		0.030REF.		
L	0.005	0.008	0.125	0.195	
M	0.005	0.008	0.125	0.195	

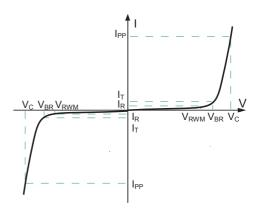
SUGGESTED SOLDER PAD LAYOUT





ELECTRICAL CHARACTERISTICS (T_A = 25°C unless otherwise noted)

Symbol	Parameter		
I _{PP}	Maximum Reverse Peak Pulse Current		
Vc	Clamping Voltage @ IPP		
V _{RWM}	Working Peak Reverse Voltage		
I _R	Maximum Reverse Leakage Current @ V _{RWM}		
V_{BR}	Breakdown Voltage @ I _T		
I _T	Test Current		



Electrical characteristics per line@25 (unless otherwise specified)

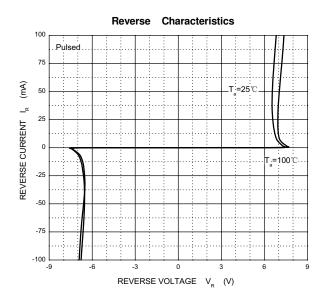
Parameter	Symbol	Conditions	Min.	Тур.	Max.	Units
Working Voltage(note1)	V_{RWM}				5	V
Breakdown Voltage	V_{BR}	I _t =1mA	5.6		8.0	V
Reverse Leakage Current	I _R	V _{RWM} =5V			1	uA
Clamping Voltage(note2)	V _C	I _{PP} =4A		10	13	V
Total Capacitance	C _{tot}	V _R =0V f = 1MHz		2		рF

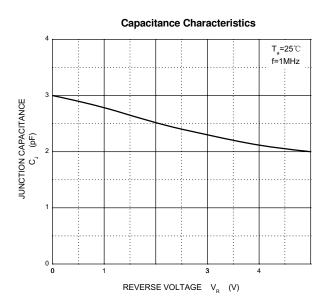
Note1: Other voltages available upon request.

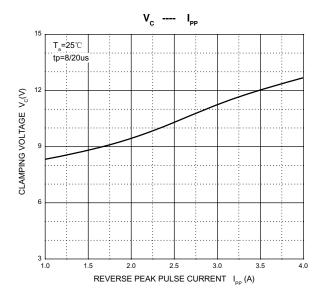
Note2: Non-repetitive current pulse 8/20us exponential decay waveform according to IEC61000-4-5.



Typical Characteristics









Ordering Information:

Device	Packing
Part Number-TP	Tape&Reel: 10Kpcs/Reel

IMPORTANT NOTICE

Micro Commercial Components Corp. reserves the right to make changes without further notice to any product herein to make corrections, modifications, enhancements, improvements, or other changes. **Micro Commercial Components Corp.** does not assume any liability arising out of the application or use of any product described herein; neither does it convey any license under its patent rights, nor the rights of others. The user of products in such applications shall assume all risks of such use and will agree to hold **Micro Commercial Components Corp.** and all the companies whose products are represented on our website, harmless against all damages.

LIFE SUPPORT

MCC's products are not authorized for use as critical components in life support devices or systems without the express written approval of Micro Commercial Components Corporation.

CUSTOMER AWARENESS

Counterfeiting of semiconductor parts is a growing problem in the industry. Micro Commercial Components (MCC) is taking strong measures to protect ourselves and our customers from the proliferation of counterfeit parts. MCC strongly encourages customers to purchase MCC parts either directly from MCC or from Authorized MCC Distributors who are listed by country on our web page cited below. Products customers buy either from MCC directly or from Authorized MCC Distributors are genuine parts, have full traceability, meet MCC's quality standards for handling and storage. MCC will not provide any warranty coverage or other assistance for parts bought from Unauthorized Sources. MCC is committed to combat this global problem and encourage our customers to do their part in stopping this practice by buying direct or from authorized distributors.