

### 1/4" Square Single-Turn Cermet Sealed Trimmer



# **FEATURES**

- · Industrial grade
- · Fully sealed

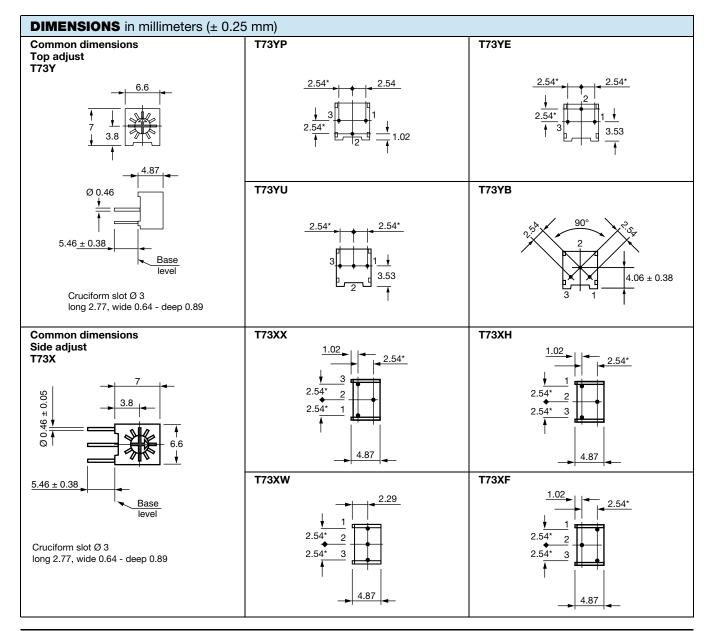




- Miniature package
- Rotor designed for automatic machine adjust interface
- Withstands harsh environments and immersion cleaning process
- Tests according to CECC 41000 or IEC 60393-1
- Material categorization: for definitions of compliance please see www.vishay.com/doc?99912

#### **LINKS TO ADDITIONAL RESOURCES**





## Vishay Sfernice

Resistive element	Cermet		
Electrical travel	240° nominal		
Resistance range	10 Ω to 2 MΩ		
Standard series	1 - 2 - 5		
Tolerance standard	10 %		
line	oar 0.5 W at +70 °C		
Power rating	0.50  NEW WINDOWS OF THE PROPERTY OF THE PROPE		
Circuit diagram	$ \begin{array}{c} \stackrel{a}{\circ} \longrightarrow & \stackrel{c}{\circ} \\ \stackrel{b}{\circ} \longrightarrow & cw \end{array} $		
Temperature coefficient	± 100 ppm/°C		
Limiting element voltage	300 V		
Contact resistance variation	1 % Rn or 3 $\Omega$ max. whichever is greater		
Absolute minimum resistance	1 % Rn or 2 $\Omega$ max. whichever is greater		
Adjustability	± 0.05 % voltage ± 0.15 % resistance		
Resolution	infinite		
Insulation resistance (500 V <sub>DC</sub> )	$10^3~\mathrm{M}\Omega$ minimum		
Dielectric strength	900 V <sub>AC</sub> sea level 350 V <sub>AC</sub> 80 000 feet		

MECHANICAL SPECIFICATIONS		
Mechanical travel	270°	
Operating torque (max. Ncm)	2.1	
End stop torque (max. Ncm)	4.9	
Unit weight (max. g)	0.6	
Terminals	Pure Sn (code e3)	

ENVIRONMENTAL SPECIFICATIONS			
Temperature range	-55 °C to +125 °C		
Climatic category	55/100/56		
Sealing	Fully sealed - IP67		

### Vishay Sfernice

PERFORMANCES					
TESTS	CONDITIONS	TYPICAL VALUES AND DRIFTS			
Load life	1000 h - 0.5 W at +70 °C	ΔR <sub>T</sub> /R <sub>T</sub> (%)	CRV < 3 $\Omega$ or 3 %		
Shock	1000 H - 0.5 W at +70 C	3 %	whichever is greater		
Vibration	100 g	± 1 %	ΔV/V ≤ ± 1 %		
Humidity	30 g	± 1 %	ΔV/V ≤ ± 1 %		
Rotational life	MIL-STD202 method 103 - 96 h	± 2 %	i.R. 10 MΩ		
Load life 200 cycles		± 4 %	CRV < 3 $\Omega$ or 3 % whichever is greater		

#### Note

· Nothing stated herein shall be construed as a guarantee of quality or durability

STANDARD RESISTANCE VALUES		LINEAR LAW			
	MAX. POWER AT 70 °C	MAX. WORKING VOLTAGE	MAX. WIPER CURRENT	TCR -55 °C +125 °C	
Ω	W	V	mA	ppm/°C	
10	0.50	2.2	224		
20	0.50	3.2	160		
50	0.50	5.0	100		
100	0.50	7.1	70		
200	0.50	10.0	50		
500	0.50	15.8	32		
1K	0.50	22.4	22		
2K	0.50	31.6	16		
5K	0.50	50	10	± 100	
10K	0.50	70.7	7.1		
20K	0.50	100	5.0		
50K	0.50	158.1	3.2		
100K	0.50	223.6	2.2		
200K	0.45	300	1.5		
500K	0.18	300	0.60		
1M	0.09	300	0.30		
2M	0.05	300	0.15		

### **MARKING**

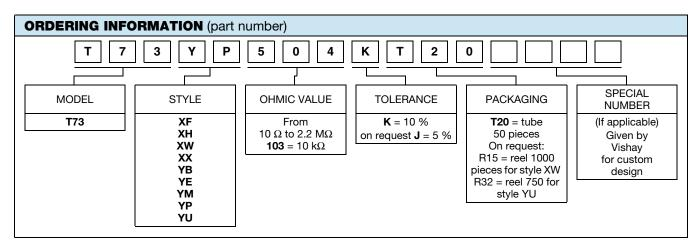
- Vishay trademark
- Resistance code
- Terminal numbers
- Date code
- Model

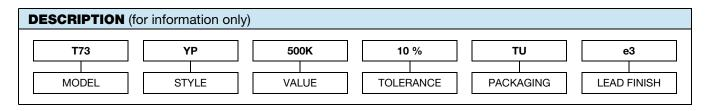
#### **PACKAGING**

- In tube of 50 pieces code T20 (TU50)
- On request: tape and reel for style YU, code R32 (TR750) and style XW code R15 (TR1000)



## Vishay Sfernice





RELATED DOCUMENTS				
APPLICATION NOTES				
Potentiometers and Trimmers	www.vishay.com/doc?51001			
Guidelines for Vishay Sfernice Resistive and Inductive Components	www.vishay.com/doc?52029			



### **Legal Disclaimer Notice**

Vishay

### **Disclaimer**

ALL PRODUCT, PRODUCT SPECIFICATIONS AND DATA ARE SUBJECT TO CHANGE WITHOUT NOTICE TO IMPROVE RELIABILITY, FUNCTION OR DESIGN OR OTHERWISE.

Vishay Intertechnology, Inc., its affiliates, agents, and employees, and all persons acting on its or their behalf (collectively, "Vishay"), disclaim any and all liability for any errors, inaccuracies or incompleteness contained in any datasheet or in any other disclosure relating to any product.

Vishay makes no warranty, representation or guarantee regarding the suitability of the products for any particular purpose or the continuing production of any product. To the maximum extent permitted by applicable law, Vishay disclaims (i) any and all liability arising out of the application or use of any product, (ii) any and all liability, including without limitation special, consequential or incidental damages, and (iii) any and all implied warranties, including warranties of fitness for particular purpose, non-infringement and merchantability.

Statements regarding the suitability of products for certain types of applications are based on Vishay's knowledge of typical requirements that are often placed on Vishay products in generic applications. Such statements are not binding statements about the suitability of products for a particular application. It is the customer's responsibility to validate that a particular product with the properties described in the product specification is suitable for use in a particular application. Parameters provided in datasheets and / or specifications may vary in different applications and performance may vary over time. All operating parameters, including typical parameters, must be validated for each customer application by the customer's technical experts. Product specifications do not expand or otherwise modify Vishay's terms and conditions of purchase, including but not limited to the warranty expressed therein.

Hyperlinks included in this datasheet may direct users to third-party websites. These links are provided as a convenience and for informational purposes only. Inclusion of these hyperlinks does not constitute an endorsement or an approval by Vishay of any of the products, services or opinions of the corporation, organization or individual associated with the third-party website. Vishay disclaims any and all liability and bears no responsibility for the accuracy, legality or content of the third-party website or for that of subsequent links.

Except as expressly indicated in writing, Vishay products are not designed for use in medical, life-saving, or life-sustaining applications or for any other application in which the failure of the Vishay product could result in personal injury or death. Customers using or selling Vishay products not expressly indicated for use in such applications do so at their own risk. Please contact authorized Vishay personnel to obtain written terms and conditions regarding products designed for such applications.

No license, express or implied, by estoppel or otherwise, to any intellectual property rights is granted by this document or by any conduct of Vishay. Product names and markings noted herein may be trademarks of their respective owners.