3VA5240-6ED36-1AA0

Data sheet



circuit breaker 3VA5 UL frame 250 breaking capacity class H 65kA @ 480 V 3-pole, line protection TM210, FTFM, In=70A overload protection Ir=70A fixed short-circuit protection Ii=10 x In UL489 SB (naval), 50 deg. cel. cable connection on both sides

Model			
product brand name	SENTRON		
product designation	Molded-case circuit breaker		
product designation / according to UL file	HFAM		
Product version	System protection		
design of the load switch / according to UL 489 / Heating, Air Conditioning, and Refrigeration circuit breaker (HACR Type)	Yes		
design of the load switch / according to UL 489 / High- Intensity-Discharge circuit breaker (HID Type)	No		
design of the load switch / according to UL 489 / Switching Duty circuit breaker (SWD Type)	No		
design of the overcurrent release	TM210		
protection function of the overcurrent release	LI		
number of poles	3		
General technical data			
operating voltage / at AC / rated value	690 V		
power loss [W] / maximum	20 W		
Active power loss / for rated value of the current / at AC / in hot operating state / per pole	6.8 W		
mechanical service life (switching cycles) / typical	20 000		
Electrical endurance (switching cycles) / at AC-1 / at 380/415 V 50/60 Hz	8 000		
Electrical endurance (switching cycles) / at AC-1 / at 690 V 50/60 Hz	4 000		
electrical endurance (switching cycles) / at 480 V	8 000		
electrical endurance (switching cycles) / at 600 V	4 000		
Neutral conductors / upgradeable/retrofittable	No		
ground-fault monitoring version	without		
product function			
 communication function 	No		
other measurement function	No		
Net Weight	2.26 kg		
Current			
marking / according to UL 489 / 100%-rated breaker	No		
Switching capacity according to IEC 60947			
switching capacity class of the circuit breaker	Н		
design of short-circuit protection	For switching power values in DC networks, see the 3VA molded case circuit breaker device manual; link to be found under Service & Support in the last chapter		
Switching capacity according to UL 489			

breaking capacity current					
● at 240 V		100 kA			
● at 480 V	65 kA				
● at 600 V	25 kA	25 kA			
Adjustable parameters					
Adjustable response value current / lg min.	40 A	40 A			
Adjustable response value current / lg min.	40 A				
Ground fault protection / tripping switchable / I2t=ON/OFF	No				
Mechanical Design					
height [in]	7.28 in				
Height	185 n	185 mm			
width [in]	4.13 i	4.13 in			
Width	105 mm				
depth [in]	3.27 in				
depth	83 mm				
Connections					
arrangement of electrical connectors / for main current circuit	Front connection				
type of electrical connection / for main current circuit	circular conductor terminal on both sides				
Type of connectable conductor cross-section, round conductor terminal, stranded	1 x (14 AWG - 1/0)				
Auxiliary circuit					
product component					
 undervoltage release 	No				
 voltage trigger 	No				
trip indicator	No				
number of CO contacts / for auxiliary contacts	0				
Accessories					
product extension / optional / motor drive	Yes				
Environmental conditions					
protection class IP / on the front	IP40				
ambient temperature					
during operation / minimum	-25 °(-25 °C			
during operation / maximum	70 °C	70 °C			
during storage / minimum	-40 °(-40 °C			
during storage / maximum	80 °C				
Certificates					
certificate of suitability / as approval for NAVAL (no combat vessels) / supplement SB	Yes				
General Product Approval		EMC	Declaration of Conformity		



Confirmation









Marine / Shipping

other



Miscellaneous

Further information

Information- and Downloadcenter (Catalogs, Brochures,...)

http://www.siemens.com/lowvoltage/catalogs

Industry Mall (Online ordering system)

https://mall.industry.siemens.com/mall/en/en/Catalog/product?mlfb=3VA5240-6ED36-1AA0

Service&Support (Manuals, Certificates, Characteristics, FAQs,...)

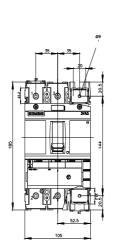
https://support.industry.siemens.com/cs/ww/en/ps/3VA5240-6ED36-1AA0

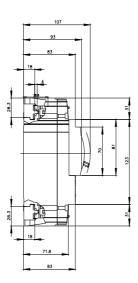
Image database (product images, 2D dimension drawings, 3D models, device circuit diagrams, ...) http://www.automation.siemens.com/bilddb/cax_en.aspx?mlfb=3VA5240-6ED36-1AA0

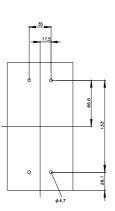
CAx-Online-Generator http://www.siemens.com/cax

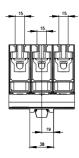
Tender specifications

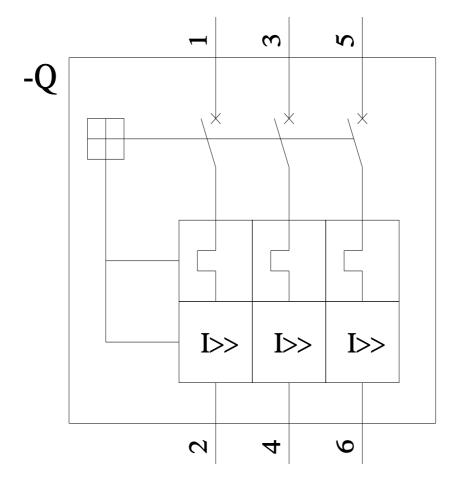
http://www.siemens.com/specifications

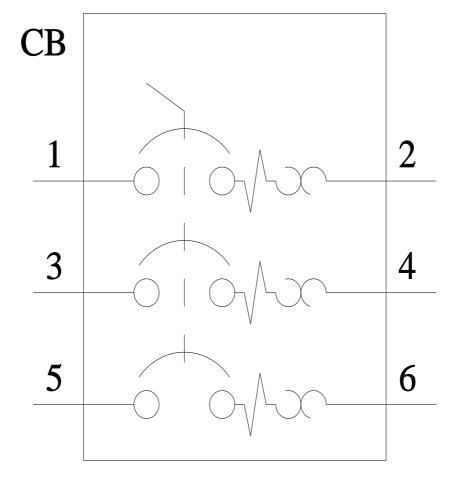












last modified: 7/15/2022 🖸

8/2/2022