High Stability Stainless Steel Pressure Transducer

The UltraStable 600 from Schaevitz Sensors, a division of Measurement Specialties, incorporates an ultra-rugged IP 67 rated housing. All wetted parts are constructed of 316L stainless steel, providing media isolation and no internal "O" rings.

The UltraStable 600 also offers a wide selection of standard pressure ranges and electrical outputs. The unit's high stability rating is provided by IC Sensors' solid state UltraStable technology, which provides stability over a wide temperature range. The modular design is adaptable to an infinite number of port variations, and standard outputs include .5V to 4.5V ratiometric, 0V to 5V, 1V to 5V, 0V to 10V, regulated and 4 to 20mA current loop.

The UltraStable's small size vs. high performance enables the miniaturization of high accuracy pressure and vacuum systems. The unit's new low-pressure ranges add sensitivity that has previously been unavailable in transducers of this size. The competitive price, coupled with its high accuracy, may make the UltraStable 600 the best choice for your application.

Field replacement can easily be performed without sacrificing accuracy due to the very small total error band of .75% max.





 0.75% TEB (Total Error Band) with .5% TEB available as an option

<u>CHAEVITZ</u>

- 0.1% Accuracy typically
- ◆ -50 to 125° C Operating Temperature
- ♦ 100% stainless steel isolation. Small size
- Wide variety of pressure ranges and electrical outputs
- Broad assortment of standard connectors and ports
- UltraStable sensing technology
- ◆ CE versions available
- Custom verisons available
- Ranges starting from 15 psi FS
- High field Interchangeability

Applications

- Refrigeration and HVAC controls
- Process control
- Marine systems
- ◆ Tank level
- Industrial machinery
- Calibration equipment

www.msiusa.com

04/02



Static Performance Specifications

Units	Amplified 0.5 - 4	l Ratiometric 4.5 V out	Ampli 0-5 V, 1-5 V,	fied 0-10 V out	Amplified 4 to 20 mA , two wire		Notes
116	Min.	Тур. Мах.	Min. Ty	р. Мах.	Min. Typ	. Max.	
Supply voltage V	4.75	5 5.25	8	30	10	30	1
Supply Current mA	2.5	3 3.5	2.5 3	3.5	20		
Min load impedance	100	Kohm	100 K	ohm			
Max load impedance					RL=50* (Vs	supply-10)	
Accuracy %FS	-0.1	+0.1	-0.1	+0.1	-0.1	+0.1	3, 4
Offset %FS	-0.5	+0.5	-0.5	+0.5	-0.5	+0.5	2
Span %FS	-0.5	+0.5	-0.5	+0.5	-0.5	+0.5	2
Long Term							
stability %FS/year		0.1	0.1				
Response time ms	1.0		1.0		1.0		
Isolation	7-1						
Resistance M ohm	50		50		50		5

Notes:

1) Supply voltage must be 12 V for units with 10 V out.

4) Over temp range -20 to +85° C

2) Room temperature calibration.

5) @ 50 V DC

3) Combined BFSL, hysteresis and repeatability (Per ISA S37.2) .25% for 1Kpsi and above

Environmental Performance

1	Specification	Min.	Тур.	Max.	Notes
M	Total error band -20 to +85° C,				
	-7 to 185º F	-0.75 %FS	0.50 %FS	+0.75 %FS	1, 3, 4
	Operating temperature range	-50ºC		125ºC	
	The state of the s	-58ºF		257º F	2,3
	Storage temperature range	-50ºC		125ºC	
	1100	-58ºF		257º F	2

Notes

- 1) With reference to 25 °C, (77 °F)
- 2) Standard 105º C max. for cable version

- 3) Lower ranges available consult factory
- 4) 0.5% max availability consult factory

Schaevitz® Sensors

Division of Measurement Specialties 1000 Lucas Way Hampton, VA 22666 1-800-745-8008 Phone: 757-766-1500

A Division of

M FASUREMENT



Mechanical Specifications

Specification	Value	Notes
Proof pressure	3x rated pressure	
Burst pressure	4x rated pressure or 20k psi	2
Vibration	20 G's rms @2kHz	
Shock	100G 11ms	
Pressure cycles	1 million cycles 0 to full scale	
Media compatibility	All materials compatible with 316 stainless steel	1
Environmental protection	IP 67 (Cable version)	

¹⁾Other materials available - consult factory

Ordering Information

US6 Output Connection X -		Specials XXXXX	Port type X	Pressure - XXX	Pressure unit	
Output	Connection	Specials	Port	Pressure	Pressure Units	
3=.5 to 4.5V ratio (1)	1=Cable 2 feet	For Non-Standard	2= 1/4-19 BSP	PSI Ranges	Bar Ranges	A = absolute
4= 1 to 5V	4 = Integral Packard	the standard num-	4= 7/16-20 UNF			G = gauge
6= 0 to 5V	5 = PTIH-10-6P	ber of "00000"	5=1/4-18 NPT		001B = 0 to 1 Bar	
7= 0 to 10V	(Bendix style)	changes to a higher	6= 1/8-27 NPT	015P = 0 to 15 psi	002B = 0 to 2 Bar	
8=4-20 mA	6 = GSSR 300 (9.4	value .i.e 1XXXX		030P = 0 to 30 psi	005B = 0 to 5 Bar	
AL INTERNATION	mm) (Square			050P = 0 to 50psi	007B = 0 to 7 Bar	
X=Special output	Hirshman)	Special numbers	X= special port	100P =0 to 100psi	010B = 0 to 10 Bar	
	8 = PTIH-08-4P	starting with a "C"		300P = 0 to 300psi	020B = 0 to 20 Bar	
	(Bendix Style)	are CE rated		500P - 0 to 500psi	035B = 0 to 35 Bar	
	x = Special			01KP = 0 to 1Kpsi	070B = 0 to 70 Bar	
	Connection			03KP = 0 to 3Kpsi	200B = 0 to 200 Bar	
1 1/10	8			05KP = 0 to 5Kpsi	350B = 0 to 350 Bar	

Example:

US664-000005-100PG is an UltraStable 600 with 0 to 5V out, Packard Connector, nothing special, 1/4 NPT pressure port and 100 psi gage.
US681-C00002- 005PG is an UltraStable 600 with 4-20 mA, 2-wire, output, 2 feet of cable, CE certified, 1/4 BSP male pressure port and 5 psi gage.

Schaevitz® Sensors

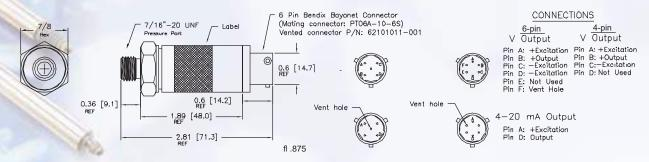
Division of Measurement Specialties 1000 Lucas Way Hampton, VA 22666 1-800-745-8008 Phone: 757-766-1500



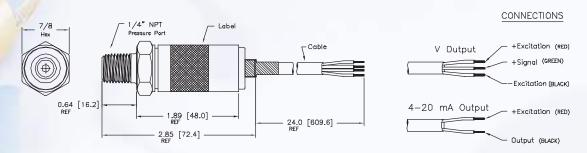
²⁾ Which ever is less, 10X burst available on some pressure ranges (consult factory)

¹⁾ For ratiometric output, span changes with input voltage (see supply voltage specifications)

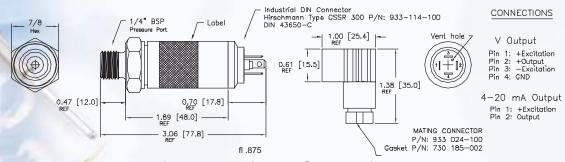




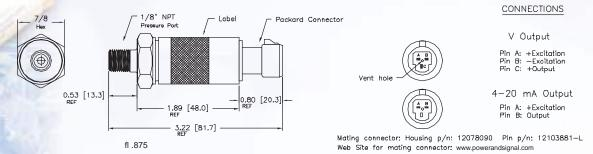
Vent through removed Pin F hole (under 1000 psi) Add 0.4" for CE EMI/RFI protection.



Vent through cable (under 1000 psi). Add 0.4" for CE EMI/RFI protection, max operating temperature for cable is 100°C.



Vent through hole in connector (under 1000 psi) Add 0.4" for CE EMI/RFI protection.



Vent through hole in connector (under 1000 psi) Add 0.4" for CE EMI/RFI protection. Note: Mating connector is available with 3 ft of cable PN (2001140).

Schaevitz® Sensors

Phone: 757-766-1500

Division of Measurement Specialties 1000 Lucas Way Hampton, VA 22666 1-800-745-8008

www.msiusa.com

