

1441671

https://www.phoenixcontact.com/pc/products/1441671

Please be informed that the data shown in this PDF document is generated from our online catalog. Please find the complete data in the user documentation. Our general terms of use for downloads are valid.



Device connector front mounting, 5-position, Socket, straight, M12, coding: B , on free cable end, Front mounting, Square flange, Individual wires, cable length: 0.5 m, 0.34 mm², TPE litz wire

Your advantages

- · Preassembled with litz wires for immediate use
- · Customer-specific assemblies and litz wire lengths available
- · Sealed on the litz wire side for optimum leak-tightness
- · All standard pin assignments and codings for signal, data, and power transmission with a uniform design-in design
- · For high transmission safety: shield connection to the housing with optional EMC nut
- · SPEEDCON fast locking system reduces cabling times

Commercial data

Item number	1441671
Packing unit	1 pc
Minimum order quantity	1 pc
Product key	ABQCFD
Catalog page	Page 42 (C-2-2019)
GTIN	4046356533010
Weight per piece (including packing)	22.2 g
Weight per piece (excluding packing)	22.2 g
Customs tariff number	85444290
Country of origin	DE



https://www.phoenixcontact.com/pc/products/1441671

Technical data

Notes General The electrical and mechanical data specified assume that the connector pair is correctly locked and mounted. If the connector is unlocked and if there is a danger of contamination, the connector must be sealed using a protective cap > IP54. Influences arising from litz wires, cables or PCB assembly must also be taken into consideration. Safety note Safety note WARNING: The connectors may not be plugged in or disconnected under load. Ignoring the warning or improper use may damage persons and/or property. • WARNING: Commission properly functioning products only. The products must be regularly inspected for damage. Decommission defective products immediately. Replace damaged products. Repairs are not possible. · WARNING: Only electrically gualified personnel may install and operate the product. They must observe the following safety notes. The qualified personnel must be familiar with the basics of electrical engineering. They must be able to recognize and prevent danger. The relevant symbol on the packaging indicates that only personnel familiar with electrical engineering are allowed to install and operate the product. • The products are suitable for applications in plant, controller, and electrical device engineering. · When operating the connectors in outdoor applications, they must be separately protected against environmental influences. · Assembled products may not be manipulated or improperly opened. · Only use mating connectors that are specified in the technical data of the standards listed (e.g. the ones listed in the product accessories online at phoenixcontact.com/products). · When using the product in direct connection with third-party manufacturers, the user is responsible. • For operating voltages > 50 V AC, conductive connector housings must be grounded · Ensure that when laying the cable, the tensile load on the connectors does not exceed the upper limit specified in the standards. · Observe the corresponding technical data. You will find information: o On the product o On the packing label o In the supplied documentation o Online at phoenixcontact.com/products under the product · Only use tools recommended by Phoenix Contact • Use a protective cap to protect connectors that are not in use. The suitable accessories are available online in the accessory section of the product at phoenixcontact.com/products



https://www.phoenixcontact.com/pc/products/1441671

• Ensure that the protective or functional ground has been properly connected.

 \bullet VDE 0100/1.97 § 411.1.3.2 and DIN EN 60 204/11.98 § 14.1.3 are applicable when combining several circuits in a cable and/or connector

• The connector warms up in normal operation. Depending on the ambient conditions, the surface of the connector can continue to warm up. In this case, the user is responsible for posting warnings (e.g. DIN EN ISO 13732-1:2008-12).

Mounting

Mounting type	Front mounting Square flange 20 mm side length
Assembly instructions	20 mm side length
Connection method	Individual wires

Product properties

Product type	Circular connectors (device side)	
Number of positions	5	
Application	Signal	
Shielded	no	
Coding	В	
Thread type	M12	
Insulation characteristics		
Overvoltage category	II.	

3

Degree of pollution

Material specifications

Flammability rating according to UL 94	V0
Seal material	FKM
Material of grip body	Zinc die-cast, nickel-plated
Contact material	CuZn
Contact surface material	Ni/Au
Contact carrier material	PA 6.6
Material for screw connection	Zinc die-cast, nickel-plated
Conductor material	Tin-plated Cu litz wires

Electrical properties

Rated surge voltage	1.5 kV
Contact resistance	≤ 3 mΩ
Insulation resistance	≥ 100 MΩ
Nominal voltage U _N	60 V
Nominal current I _N	4 A
Max. conductor resistance	57.6 mΩ/m



https://www.phoenixcontact.com/pc/products/1441671

Connection data

Conductor connection		
Connection method	Individual wires	
Contact connection type	Socket	
Conductor cross section	0.34 mm²	
Tightening torque	3 Nm	
	4 Nm	

Mechanical properties

Mechanical data	
Insertion/withdrawal cycles	> 100

Connector

Head design	Socket	
Head cable outlet	straight	
Head thread type	M12	
Coding	В	

Head design	free cable end

Cable/line

Cable length	0.5 m	
Cable type	TPE litz wire	
Wire diameter incl. insulation	1.2 mm ±0.07 mm	
Single wire, color	brown, white, blue, black, gray	
Conductor material	Tin-plated Cu litz wires	
Conductor structure signal line	7x 0.25 mm	
AWG signal line	22	
Material wire insulation	TPE	
Thickness, insulation	0.21 mm (Core insulation)	
Nominal voltage, cable	300 V	
Test voltage, cable	2000 V AC	
Cable resistance	≤ 57.6 mΩ/m	
Cable insulation resistance	≥ 20 MΩ*km	
Ambient temperature (operation)	-40 °C 85 °C (cable, fixed installation)	
	-25 °C 85 °C (Cable, flexible installation)	

Environmental and real-life conditions

Ambient conditions



https://www.phoenixcontact.com/pc/products/1441671

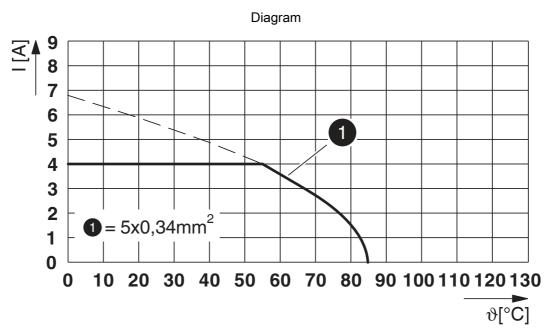
	Degree of protection	IP67
		IP67
	Ambient temperature (operation)	-25 °C 85 °C (Plug / socket)
		-40 °C 85 °C (without mechanical actuation)
		-25 °C 85 °C (Cable, flexible installation)
		-40 °C 85 °C (cable, fixed installation)
Standards and regulations		
	Standard designation	M12 connector
	Standards/specifications	IEC 61076-2-101



1441671

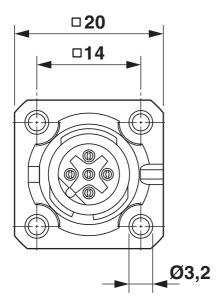
https://www.phoenixcontact.com/pc/products/1441671

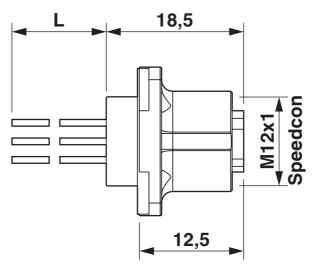
Drawings



I = current strength, T = ambient temperature

Dimensional drawing

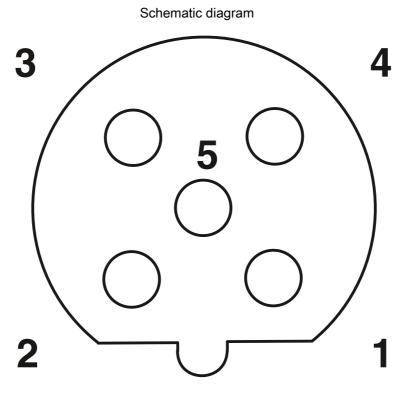






1441671

https://www.phoenixcontact.com/pc/products/1441671



Pin assignment M12 socket, 5-pos., B-coded, female side

Circuit diagram





1441671

https://www.phoenixcontact.com/pc/products/1441671

Approvals

🌣 To download certificates, visit the product detail page: https://www.phoenixcontact.com/pc/products/1441671

	cUL Recognized Approval ID: E118976-20	0100522			
		Nominal voltage U _N	Nominal current I _N	Cross section AWG	Cross section mm ²
		60 V	4 A	- 22	-
91	UL Recognized Approval ID: E118976-20	0100522			
		Nominal voltage U _N	Nominal current I _N	Cross section AWG	Cross section mm ²
		60 V	4 A	- 22	-
	EAC Approval ID: B.01687				
• 91 ••	CULus Recogniz Approval ID: E221474				
		Nominal voltage U _N	Nominal current I _N	Cross section AWG	Cross section mm ²
		60 V	4 A	22 - 20	-

cULus Recognized



1441671

https://www.phoenixcontact.com/pc/products/1441671

Classifications

ECLASS

	ECLASS-11.0	27440102		
	ECLASS-12.0	27440116		
	ECLASS-13.0	27440116		
ETIM				
	ETIM 8.0	EC002635		
UNSPSC				
	UNSPSC 21.0	39121400		



https://www.phoenixcontact.com/pc/products/1441671

Environmental product compliance

China RoHS	Environmentally friendly use period: unlimited = EFUP-e	
	No hazardous substances above threshold values	



1441671

https://www.phoenixcontact.com/pc/products/1441671

Accessories

PROT-M12 - Screw plug

1680539 https://www.phoenixcontact.com/pc/products/1680539



An M12 screw plug for the unoccupied M12 sockets of the sensor/actuator cable, boxes and flush-type connectors

PROT-M12 SH - Screw plug

1503302 https://www.phoenixcontact.com/pc/products/1503302



An M12 screw plug for the unoccupied M12 sockets of the shielded sensor/actuator cable, boxes and flush-type connectors



1441671

https://www.phoenixcontact.com/pc/products/1441671

PROT-M12 FB - Screw plug

1555538

https://www.phoenixcontact.com/pc/products/1555538



M12 high-grade steel screw plug, for unoccupied M12 sockets of the sensor/actuator cables, boxes and flush-type connectors for the food industry

Phoenix Contact 2023 © - all rights reserved https://www.phoenixcontact.com

PHOENIX CONTACT GmbH & Co. KG Flachsmarktstraße 8 D-32825 Blomberg +49 (0) 5235-3 00 info@phoenixcontact.com