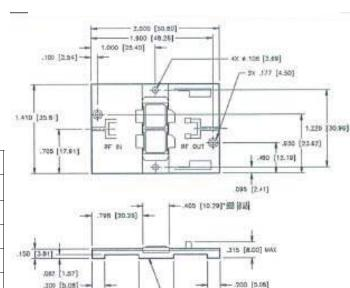
Radar Pulsed Power Module, 240W 2700MHz to 2900MHz, 100µS Pulse, 10% Duty

Features

- In-phase combined pulsed power transistors
- Input and output matched to 50 Ohms
- Soft substrate circuit board
- Nickel plated copper flange
- Easily combined for high power transmitters
- MTTF>1x10⁶ hrs at Tflange=45°C

Parameter	Symbol	Rating	Units
Supply Voltage	Vcc	40	V
Input Power	Pin	55	Wpk
Output Power	Pout	325	Wpk
Thermal Resistance	θ _{JC}	0.35	°C/W
Total Power Dissipation	PD	500	W
Operating Case Temp.	T _c	-30 to +100	°C
Storage Temp.	T _{STG}	-40 to +125	°C

ABSOLUTE MAXIMUM RATINGS AT 25°C



Product Image

UNLESS OTHERWISE NOTED, TELEPHINEES ARE INCHES ±,003" [MILLMETERS ±0.134M]

MADULAN CONCENTY .001 [0.03]. MADULAN CONVENTY .004 [0.10]. THIS SURFACE ONLY

544 [13.82]

ELECTRICAL CHARACTERISTICS AT 25°C

Parameter	Symbol	Min	Max	Units	Test Conditions
Input Power	P _{IN}	-	44	Wpk	V _{CC} = 36V, P _{out} =240Wpk, F=2.7, 2.8, 2.9GHz
Collector Current	lc	-	16.97	А	V _{CC} = 36V, Pout =240Wpk), F =2.7, 2.8, 2.9GHz
Input Return Loss	RL	10	-	dB	V _{CC} = 36V, P _{out} = 240Wpk, F =2.7, 2.8, 2.9GHz
Pulse Amplitude Droop	Droop	-	0.7	dB	V _{CC} = 36V, P _{out} = 240Wpk, F =2.7, 2.8, 2.9GHz
2nd Harmonic	2fc	-	-20	dB	V _{CC} = 36V, P _{out} = 240Wpk, F =2.7, 2.8, 2.9GHz
Insertion Phase Deviation	Δφ	-20	+20	Degrees	V _{CC} = 36V, P _{out} = 240Wpk, F =2.7, 2.8, 2.9GHz
Load Mismatch Stability	VSWR-S	-	1.5:1	-	V _{CC} = 36V, P _{out} = 240Wpk, F =2.7, 2.8, 2.9GHz
Overdrive/Load Mismatch Tolerance	OD/ VSWR-T	-	2:1	-	V _{CC} = 36V, Pin=(Pin@P _{out} =240Wpk)+0.6dB, F =2.7, 2.8, 2.9GHz

- ADVANCED: Data Sheets contain information regarding a product M/A-COM Technology Solutions is considering for development. Performance is based on target specifications, simulated results, and/or prototype measurements. Commitment to develop is not guaranteed. **PRELIMINARY:** Data Sheets contain information regarding a product M/A-COM Technology Solutions has under development. Performance is based on engineering tests. Specifications are typical. Mechanical outline has been fixed. Engineering samples and/or test data may be available. Commitment to produce in volume is not guaranteed.
- North America Tel: 800.366.2266 / Fax: 978.366.2266
- Europe Tel: 44.1908.574.200 / Fax: 44.1908.574.300
- Asia/Pacific Tel: 81.44.844.8296 / Fax: 81.44.844.8298
 Visit www.macomtech.com for additional data sheets and product information.

M/A-COM Technology Solutions Inc. and its affiliates reserve the right to make changes to the product(s) or information contained herein without notice.

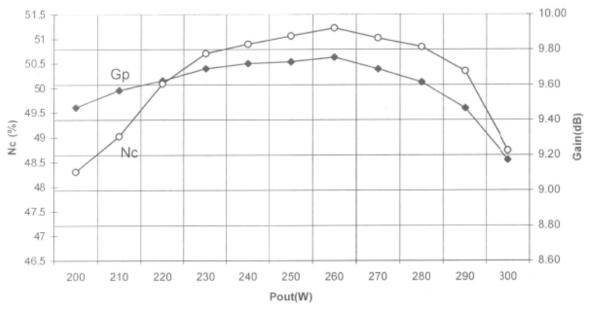


Released-11-04-2002

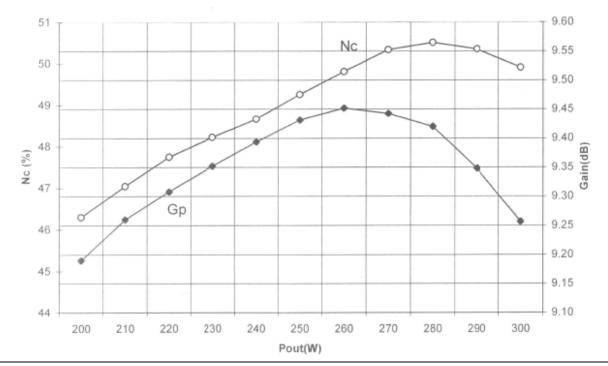
Radar Pulsed Power Module, 240W 2700MHz to 2900MHz, 100µS Pulse, 10% Duty

Typical Performance Curves

Collector Efficiency and Power Gain vs. Power Output Vcc=36VDC, Pulse Width=100µS, Duty=10%, 2.7GHz



Collector Efficiency and Power Gain vs. Power Output Vcc=36VDC, Pulse Width=100µS, Duty=10%, 2.8GHz



2

ADVANCED: Data Sheets contain information regarding a product M/A-COM Technology Solutions is considering for development. Performance is based on target specifications, simulated results, and/or prototype measurements. Commitment to develop is not guaranteed. BELINIMARY Data Shack activity information graphical as a product M/A COM Technology.

and/or prototype measurements. Commitment to develop is not guaranteed. **PRELIMINARY:** Data Sheets contain information regarding a product M/A-COM Technology Solutions has under development. Performance is based on engineering tests. Specifications are typical. Mechanical outline has been fixed. Engineering samples and/or test data may be available. Commitment to produce in volume is not guaranteed.

- North America Tel: 800.366.2266 / Fax: 978.366.2266
- Europe Tel: 44.1908.574.200 / Fax: 44.1908.574.300
- Asia/Pacific Tel: 81.44.844.8296 / Fax: 81.44.844.8298

Visit www.macomtech.com for additional data sheets and product information.

M/A-COM Technology Solutions Inc. and its affiliates reserve the right to make changes to the product(s) or information contained herein without notice.



Released-11-04-2002

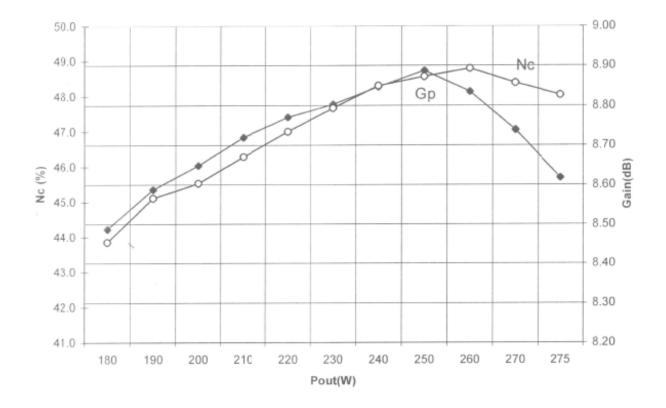
PHA2729-240M

Technology Solutions

Radar Pulsed Power Module, 240W 2700MHz to 2900MHz, 100µS Pulse, 10% Duty

Released—11-04-2002

Collector Efficiency and Power Gain vs. Power Output Vcc=36VDC, Pulse Width=100 μ S, Duty=10%, 2.9GHz



3

ADVANCED: Data Sheets contain information regarding a product M/A-COM Technology Solutions is considering for development. Performance is based on target specifications, simulated results, and/or prototype measurements. Commitment to develop is not guaranteed. **PRELIMINARY:** Data Sheets contain information regarding a product M/A-COM Technology Solutions has under development. Performance is based on engineering tests. Specifications are typical. Mechanical outline has been fixed. Engineering samples and/or test data may be available. Commitment to produce in volume is not guaranteed. • North America Tel: 800.366.2266 / Fax: 978.366.2266

• Europe Tel: 44.1908.574.200 / Fax: 44.1908.574.300

• Asia/Pacific Tel: 81.44.844.8296 / Fax: 81.44.844.8298

Visit www.macomtech.com for additional data sheets and product information.

M/A-COM Technology Solutions Inc. and its affiliates reserve the right to make changes to the product(s) or information contained herein without notice.