3VA5240-6ED32-0AA0

Data sheet



circuit breaker 3VA5 UL frame 250 breaking capacity class H 65kA @ 480 V 3-pole, line protection TM210, FTFM, In=70A overload protection Ir=70A fixed short-circuit protection li=10 x In nut keeper kit on both sides

Model			
product brand name	SENTRON		
product designation	Molded-case circuit breaker		
product designation / according to UL file	HFAS		
Product version	System protection		
design of the load switch / according to UL 489 / Heating, Air Conditioning, and Refrigeration circuit breaker (HACR Type)	Yes		
design of the load switch / according to UL 489 / High- Intensity-Discharge circuit breaker (HID Type)	No		
design of the load switch / according to UL 489 / Switching Duty circuit breaker (SWD Type)	No		
design of the overcurrent release	TM210		
protection function of the overcurrent release	LI		
number of poles	3		
General technical data			
rated insulation voltage Ui	800 V		
Max. rated operational voltage Ue with DC	750 V		
operating voltage / at AC / rated value	690 V		
power loss [W] / maximum	20 W		
Active power loss / for rated value of the current / at AC / in hot operating state / per pole	6.8 W		
mechanical service life (switching cycles) / typical	20 000		
Electrical endurance (switching cycles) / at AC-1 / at 380/415 V 50/60 Hz	8 000		
Electrical endurance (switching cycles) / at AC-1 / at 690 V 50/60 Hz	4 000		
electrical endurance (switching cycles) / at 480 V	8 000		
electrical endurance (switching cycles) / at 600 V	4 000		
Neutral conductors / upgradeable/retrofittable	No		
ground-fault monitoring version	without		
product function			
 communication function 	No		
other measurement function	No		
Net Weight	2.252 kg		
Current			
marking / according to UL 489 / 100%-rated breaker	No		
Switching capacity according to IEC 60947			
switching capacity class of the circuit breaker	Н		
breaking capacity maximum short-circuit current (Icu)			
• at 240 V	100 kA		

● at 415 V	70 kA		
● at 690 V	10 kA		
breaking capacity operating short-circuit current (Ics)			
● at 240 V	100 kA		
● at 415 V	70 kA		
● at 690 V	10 kA		
short-circuit current making capacity (lcm)			
• at 240 V	220 kA		
● at 415 V	154 kA		
• at 690 V	17 kA		
design of short-circuit protection	For switching power values circuit breaker device manual in the last chapter		
Switching capacity according to UL 489			
breaking capacity current			
• at 240 V	100 kA		
● at 480 V	65 kA		
● at 600 V	25 kA		
Adjustable parameters			
Adjustable response value current / lg min.	40 A		
Adjustable response value current / Ig min.	40 A		
Ground fault protection / tripping switchable / I2t=ON/OFF	No		
Mechanical Design			
	7.28 in		
height [in]	185 mm		
Height width [in]	4.13 in		
Width	105 mm		
	3.27 in		
depth [in]	83 mm		
·	03 111111		
Connections	F ("		
arrangement of electrical connectors / for main current circuit	Front connection		
type of electrical connection / for main current circuit	nut keeper kit on both ends		
Type of connectable conductor cross-section, connection	13 x 1 mm		
screw, width x thickness , min.	10 X T IIIIII		
Type of connectable conductor cross-section, connection screw, width x thickness , max.	25 x 8 mm		
design of the surface / of the connections / on the bottom of the switch (N, 2, 4, 6)	silver		
Auxiliary circuit			
product component			
 undervoltage release 	No		
 voltage trigger 	No		
trip indicator	No		
number of CO contacts / for auxiliary contacts	0		
Accessories			
product extension / optional / motor drive	Yes		
Environmental conditions			
protection class IP / on the front	IP40		
ambient temperature			
during operation / minimum	-25 °C		
during operation / maximum	70 °C		
during storage / minimum	-40 °C		
during storage / maximum	80 °C		
Certificates			
reference code / according to IEC 81346-2	Q		
	· ·		Declaration of
General Product Approval		EMC	Conformity





Confirmation







Declaration of Conformity

Marine / Shipping

other





Miscellaneous

Further information

Information- and Downloadcenter (Catalogs, Brochures,...)

http://www.siemens.com/lowvoltage/catalogs

Industry Mall (Online ordering system)

https://mall.industry.siemens.com/mall/en/en/Catalog/product?mlfb=3VA5240-6ED32-0AA0

Service&Support (Manuals, Certificates, Characteristics, FAQs,...)

https://support.industry.siemens.com/cs/ww/en/ps/3VA5240-6ED32-0AA0

Image database (product images, 2D dimension drawings, 3D models, device circuit diagrams, ...)

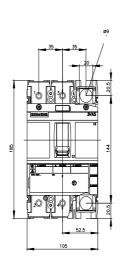
http://www.automation.siemens.com/bilddb/cax_en.aspx?mlfb=3VA5240-6ED32-0AA0

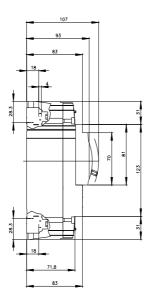
CAx-Online-Generator

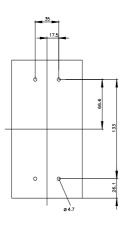
http://www.siemens.com/cax

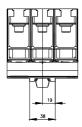
Tender specifications

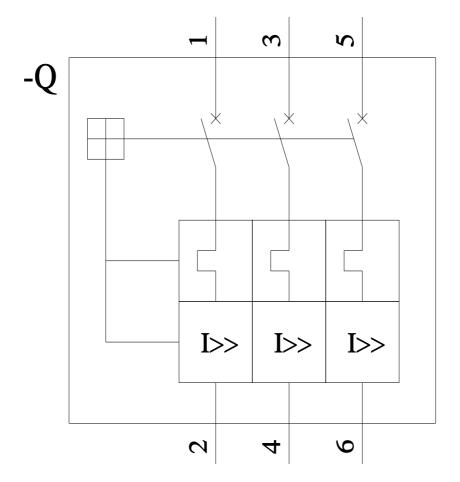
http://www.siemens.com/specifications

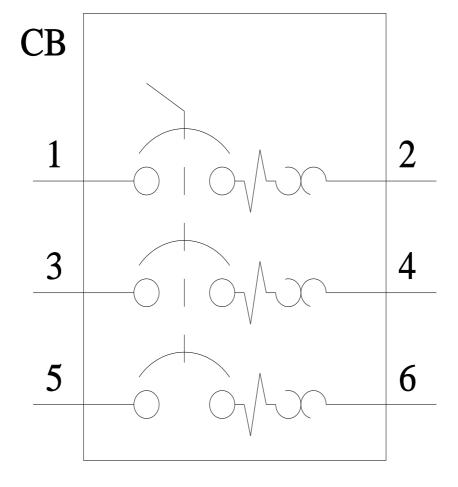












8/2/2022

last modified: 7/15/2022 🖸