Effective October 2017 Supersedes May 2016



10 x 38 mm gR cylindrical fuse links



Product description

Eaton's Bussmann® series 10 x 38 mm cylindrical class gR fuse links are used to protect AC/DC drives and semi conductors.

Standard features

- Compact design
- Compatible with Eaton's Bussmann series CH modular fuse holders (data sheet number 720147)



Catalogue symbol

• FWP-(amp)G10F

Fuse link size

• 10 x 38 mm

Technical data

• Rated voltage: 690 V a.c./500 V d.c.

• Rated current: 4 to 32 A

• Breaking capacity: 200 kA a.c./ 50 kA d.c.

· Class of operation: gR

Standards/Approvals

• IEC 60269-4

• UL 248-13

Packaging

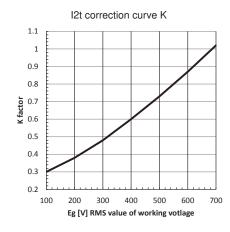
• MOQ: 10

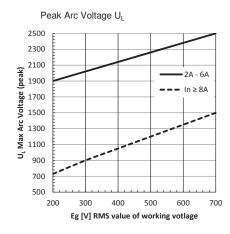
Table 1. Technical Data

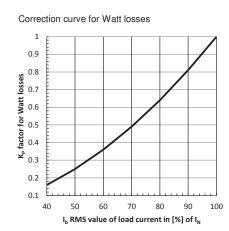
Catalogue number	Rated current (A)	Rated voltage	Pre- arcing I²t	Total l ² t at 690 V a.c.	Power loss at 80% I _n (W)	Power loss at I _n (W)
FWP-4G10F	4	690 V a.c./500 V d.c.	5.6	17	1.13	2.05
FWP-6G10F	6	690 V a.c./500 V d.c.	16	48	1.56	3
FWP-8G10F	8	690 V a.c./500 V d.c.	4.3	38	0.97	1.68
FWP-10G10F	10	690 V a.c./500 V d.c.	6.6	59	1.20	2.09
FWP-12G10F	12	690 V a.c./500 V d.c.	9.6	84	1.69	2.99
FWP-16G10F	16	690 V a.c./500 V d.c.	17	150	2.31	4.27
FWP-20G10F	20	690 V a.c./500 V d.c.	23.5	200	2.86	5.35
FWP-25G10F	25	690 V a.c./500 V d.c.	60.2	512	2.94	5.52
FWP-32G10F	32*	690 V a.c./500 V d.c.	94	800	3.82	7.43

^{*} Rated current 32 A with 25mm² conductors, derate to 27 A with 6mm² conductors

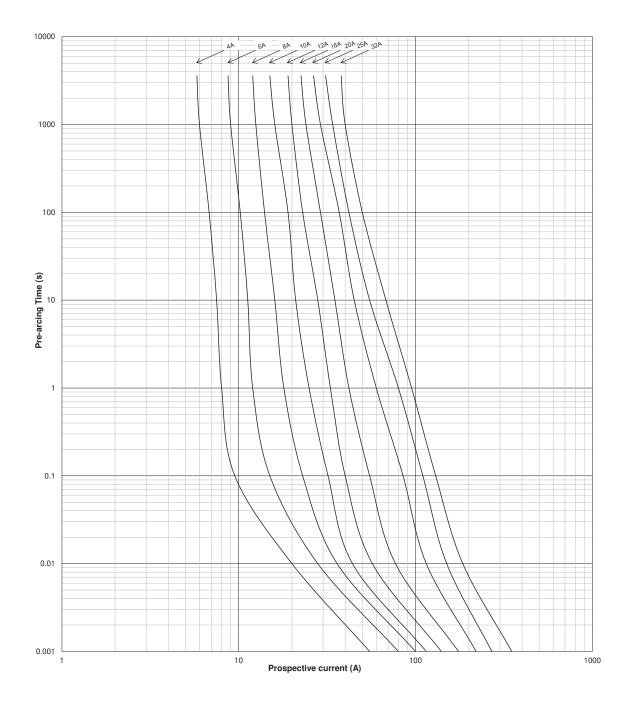
Correction curves





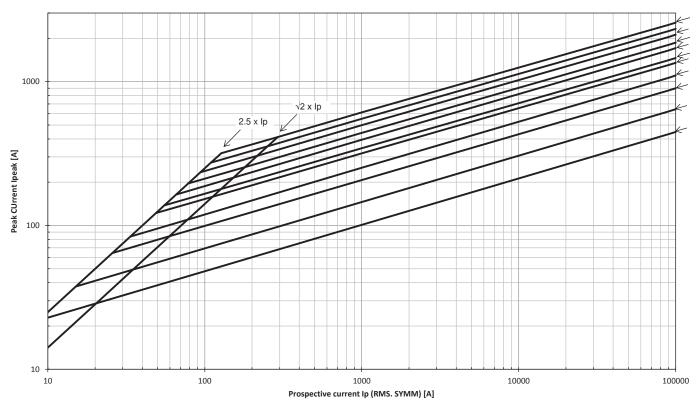


Time-current curve

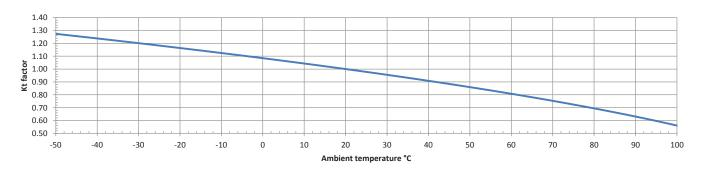


Cut-off characteristics

Peak let through current (Ipeak) vs. Prospective Short Circuit Current in SYMM. RMS value, 50Hz / p.f. > 0.15



Ambient temperature derating curve Kt



Eaton EMEA Headquarters Route de la Longeraie 7 1110 Morges, Switzerland

Eaton Electrical Products Limited Melton Road Burton-on-the-Wolds Leicestershire, LE12 5TH United Kingdom

© 2017 Eaton All Rights Reserved PDF only Publication No. 10467 October 2017

Changes to the products, to the information contained in this document, and to prices are reserved; so are errors and omissions.
Only order confirmations and technical documentation by Eaton is binding. Photos and pictures also do not warrant a specific layout or functionality. Their use in whatever form is subject to prior approval by Eaton. The same applies to Trademarks (especially Eaton, Moeller, and Cutler-Hammer). The Terms and Conditions of Eaton apply, as referenced on Eaton Internet pages and Eaton order confirmations.



All other trademarks are property of their respective owners.

