ISO 9001 Certified



LP-STRH-D Series

- Long Term Evolution (LTE) and 700 MHz Public Safety Applications
- Excellent PIM Performance
- Outstanding IL/RL Characteristics
- DC Blocked for Superior Surge Performance
- High Surge Current/Power Rated
- Broadband Multi-Strike Design
- Fully Weatherized Housing
- Solid Brass Construction for Durability and Long Life







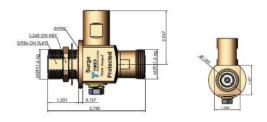


Lightning and Surge Protection for The 21st Century[™]

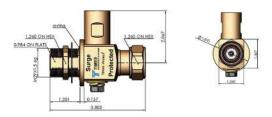
The **Times Protect®** high performance series is an exceptional DC blocked design for outstanding surge performance, capable of withstanding multiple lightning strikes. The operating band width of 700MHz-2700MHz makes the LP-STRH-D series suitable for a broad range of applications. This design covers the 700MHz Band for Public Safety Services as well as LTE (Long Term Evolution) applications. With it's excellent passive intermodulation performance, outstanding RF performance over the entire operating band and superior power handling capability, the LP-STRH-D product family in unequaled. Its fully weatherized housing meeting IP67 standard allows for outdoor as well as indoor installation.

- LP-STRH-DFF 716 DIN Female connectors on surge and protected side
- LP-STRH-DMP 716 DIN Male connector on protected side with 716 DIN Female connector on surge side
- LP-STRH-DMS 716 DIN Male connector on surge side with 716 DIN Female connector on protected side

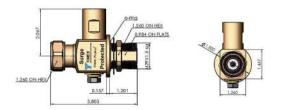
Times-Protect[®]



• LP-STRH-DFF 700-2700MHz DC Blocked DIN Type F/F

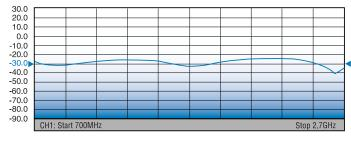


• LP-STRH-DMP 700-2700MHz DC Blocked DIN Type M on Protected



• LP-STRH-DMS 700-2700MHz DC Blocked DIN Type M on Surge

*All dimensions shown in inches



S11	TYPICAL	RETURN	LOSS
011	IIIIVAL		

Electrical Specifications						
Impedance		50 Ω				
Frequency Range		700-2700 MHz				
VSWR / Return Loss		<1.1:1 / <-26dB (700-2700MHz)				
Insertion Loss		< 0.1dB				
Average Power		700 Watts				
PIM		<-160 dBc				
Maximum Surge Curren	t	50kA (8/20µs wave-form)				
Residual Pulse Voltage		< 100V (50kA 8/20µs wave-form)				
Residual Pulse Voltage		< 1V (4kV/2kA 1.2x50/8x20µs wave-form)				
Energy Throughput Rati	ng	< 1nJ (4kV/2kA 1.2x50/8x20µs wave-form)				
Protection Circuit		DC Blocked				
Mechanical / Environmental Specifications						
Temp Range Storage/Op	erating	-40°C - +85°C				
Weatherization		IEC 60068 55/155/56 & IP67				
Thermal Shock		US MIL-STD 202, Meth.107,Cond.B				
Vibration		US MIL-STD 202, Meth.204,Cond.B				
Shock		US MIL-STD 202, Meth.213,Cond.I				
RoHS Compliant		Yes				
Mating Life Cycle		> 500				
Recommended Coupling Nut Torque		220 to 300 lb-in				
Unit Weight		0.6kg/pc \ 1.32lb				
Material Specifications						
Component		terial	Plating			
Body	Brass		White Bronze			
Inner Conductor Male Brass			Silver			
Inner Conductor Phosphor I		Bronze	Silver			
Coupling Nut Brass			White Bronze			
Insulator PTFE		L L .				
O-Ring Silicone		ibber				

S21 **TYPICAL INSERTION LOSS**





World Headquarters: 358 Hall Avenue, Wallingford, CT 06492 • Tel: 203-949-8400, 1-800-867-2629 • Fax: 203-949-8423 International Sales: +1 (203) 949-8503 • +1 800-867-2629 China Sales: No. 318 Yuan Shan Road, Shanghai 201108 China • Tel: 86-21-51761234 • Fax: 86-21-64424098 www.timesmicrowave.com