

### **CROWN CLIP**

TE Internal #: 1982995-3

Busbar Connectors, Board-to-Bus Bar, 1 Position, Printed Circuit Board, PBT, Black, Mating Alignment, Screw Mount, Tray, Right


Angle, Right Angle

View on TE.com >

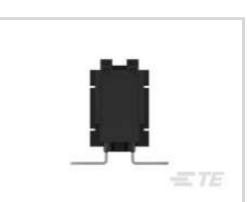


Connectors > Power Connectors > Power Busbar Connectors > Busbar Connectors











Connector System: Board-to-Bus Bar

Number of Positions: 1

Connector & Contact Terminates To: Printed Circuit Board

Mating Conductor Thickness: 3 mm [.118 in]

Housing Material: PBT

### **Features**

### **Product Type Features**

Connector & Housing Type	Receptacle
Connector System	Board-to-Bus Bar
Connector & Contact Terminates To	Printed Circuit Board

### **Configuration Features**

Number of Positions	1
PCB Mount Orientation	Right Angle
Mating & Unmating Configuration	Hot Pluggable

### **Body Features**

### **Contact Features**

Mating Tab Width	14.95 mm[.588 in]
Mating Tab Thickness	3 mm[.118 in]
Contact Base Material	Copper Alloy
Contact Current Rating (Max)	170 A



Contact Length	28.1 mm[1.106 in]
Bus Bar Contact Style	Socket
Termination Features	
Termination Method to Printed Circuit Board	Through Hole - Screw
Mechanical Attachment	
Mating Alignment	With
Bus Bar Connector Mounting Retention	With
PCB Mount Retention Type	Mounting Holes
Bus Bar Mount Retention Type	Screw Mount
Bus Bar Mount Orientation	Right Angle
Connector Mounting Type	Board Mount
Housing Features	
Housing Material	PBT
Housing Color	Black
Usage Conditions	
Operating Temperature Range	-65 – 105 °C[-85 – 221 °F]
Operation/Application	
Circuit Application	Power
Packaging Features	
Packaging Method	Tray
Other	

## **Product Compliance**

Mating Conductor Thickness

For compliance documentation, visit the product page on TE.com>

EU RoHS Directive 2011/65/EU	Compliant
EU ELV Directive 2000/53/EC	Compliant
China RoHS 2 Directive MIIT Order No 32, 2016	No Restricted Materials Above Threshold
EU REACH Regulation (EC) No. 1907/2006	Current ECHA Candidate List: JUNE 2023 (235) Candidate List Declared Against: JAN 2023 (233) Does not contain REACH SVHC

3 mm[.118 in]



Halogen Content

Not Low Halogen - contains Br or Cl > 900
ppm.

Solder Process Capability

Not applicable for solder process capability

#### Product Compliance Disclaimer

This information is provided based on reasonable inquiry of our suppliers and represents our current actual knowledge based on the information they provided. This information is subject to change. The part numbers that TE has identified as EU RoHS compliant have a maximum concentration of 0.1% by weight in homogenous materials for lead, hexavalent chromium, mercury, PBB, PBDE, DBP, BBP, DEHP, DIBP, and 0.01% for cadmium, or qualify for an exemption to these limits as defined in the Annexes of Directive 2011/65/EU (RoHS2). Finished electrical and electronic equipment products will be CE marked as required by Directive 2011/65/EU. Components may not be CE marked. Additionally, the part numbers that TE has identified as EU ELV compliant have a maximum concentration of 0.1% by weight in homogenous materials for lead, hexavalent chromium, and mercury, and 0.01% for cadmium, or qualify for an exemption to these limits as defined in the Annexes of Directive 2000/53/EC (ELV). Regarding the REACH Regulation, the information TE provides on SVHC in articles for this part number is based on the latest European Chemicals Agency (ECHA) 'Guidance on requirements for substances in articles' posted at this URL: https://echa.europa.eu/guidance-documents/guidance-on-reach

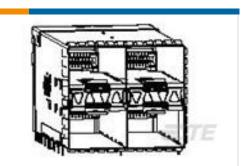
## **Compatible Parts**



# Customers Also Bought



TE Part #1-2199230-6 M.2 0.5PITCH 4.2H KEY M 30U AU



TE Part #2198325-6 zSFP+ STACKED 2X2 RECEPTACLE ASSEMBLY



TE Part #1982995-1 CROWN CLIP JUNIOR SCREW-MOUNT CONN



TE Part #2065657-1 zd Plus, 4 pair, receptacle assy



TE Part #6339488-1
VERTICAL BATTERY CONNECTOR
ASSY



TE Part #2174507-2 MICRO USB, TYPE B



TE Part #1-1971776-6
PTL 2X6 PLUG HSG STD TEMP KEY A
NAT



TE Part #5-2232356-4
PTL 3X4 CAP PANEL MT GLW WIRE
KEY A DGR







### **Documents**

### **Product Drawings**

**CROWN CLIP JUNIOR SCREW-MOUNT CONN** 

English

### **CAD Files**

3D PDF

3D

**Customer View Model** 

ENG\_CVM\_CVM\_1982995-3\_A6.2d\_dxf.zip

English

**Customer View Model** 

ENG\_CVM\_CVM\_1982995-3\_A6.3d\_igs.zip

English

**Customer View Model** 

ENG\_CVM\_CVM\_1982995-3\_A6.3d\_stp.zip

English

By downloading the CAD file I accept and agree to the **Terms and Conditions** of use.

## **Product Specifications**

**Application Specification** 

English

## Product Environmental Compliance

**Product Compliance** 

English

**Product Compliance** 

English