

www.lemo.com

# FPC.0B.304.CYCD52

## **SUMMARY**

#### # Wires

Low voltage 4

Image is for illustrative purpose only

Series 0B

**Termination type** Male crimp

IP rating 50

AWG wire size 26.00 - 22.00

Cable Ø 4.30 - 5.20 mm

**Status** active

Matching parts EGC.0B.304.CLL

### **Download**

Request a quote

Eplan Catalog

## **TECHNICAL DETAILS**

### **Mechanics**

**Shell Style/Model** FP\*: Elbow (90°) plug with cable collet

**Keying** 2 keys (alpha=90, plug: male contacts, receptacle: female contacts)

Housing Material

Brass (chrome plated [SAE AMS 2460]) shell and collet nut, nickel plated [SAE AMS QQ N 290]

brass latch sleeve and mid pieces

Weight 12.32 g

#### **Performance**

Configuration 0B.304: 4 Low Voltage

**Insulator** Y: PEEK for crimp contacts

Rated Current 7 Amps

## **Specifications**

Contact Type: Crimp Contact Retention: 22 N Contact Dia.: 0.7 mm (0.028in) Bucket Dia.: 0.8 mm (0.031in)

Min. Conductor: 0.14 mm<sup>2</sup> (AWG 26) Max. Conductor: 0.34 mm<sup>2</sup> (AWG 22)

R (max): 6.1 mOhm

Vtest (contact-contact): 1350 V (AC), 1910 V (DC)

LEMO products and services are provided "as is". LEMO makes no warranties or representations with regard to LEMO product & services or use of them, express, implied or statutory, including for accuracy, completeness, or security. The user is fully responsible for his products and applications using LEMO components.

Vtest (contact-shell): 1100 V (AC), 1560 V (DC)

### **Others**

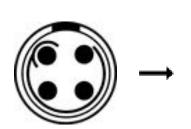
Endurance (Shell): 5000

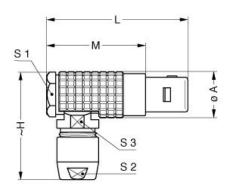
Temp (min / max): -55°C / +250°C

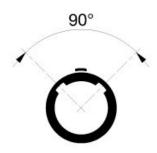
Humidity (max): <=95% [at 60 deg C /140 F]

Vibration: 15 g [10 Hz - 2000 Hz] Shock Resistance: 100 g [ 6 ms] Climatical Category: 50/175/21 Shielding (min): 75 dB (10 MHz) Shielding (min): 40 dB (1 GHz) Salt Spray Corrosion: >1000 hr

# **DRAWINGS**







## **Dimensions**

	А	Н	L	М	<b>S</b> 1	S2	<b>S</b> 3
mm.	9.5	23	30	20	8	7	8
in.	0,37	0,91	1,18	0,79	0,31	0,28	0,31

## **RECOMMENDED BY LEMO**

## **Tools**

LEMO products and services are provided "as is". LEMO makes no warranties or representations with regard to LEMO product & services or use of them, express, implied or statutory, including for accuracy, completeness, or security. The user is fully responsible for his products and applications using LEMO components.

Crimp Tool: DPC.91.701.V

Crimp settings: AWG/Selector = 22-24-26/6-5-5

Positionner: <a href="DCE.91.070.BVC">DCE.91.070.BVC</a>
Extractor: <a href="DCC.07.04B.LAG">DCC.07.04B.LAG</a>
Replacement contact: FGG.0B.555.ZZC
Spanner wrench: <a href="DCD.0B.ZZZ.PA070">DCD.0B.ZZZ.PA070</a>

## **Cables**

CMN.04.T22.047QGC	TPR	Grey	
CMN.04.T22.048QGZE	TPR (medical)	Grey	<b>→</b>
140240	PVC	Black	
140250	PVC	Grey	
40260	PVC	Black	
4080	PVC	Grey	
4221	PVC	Black	
4280	PVC	Black	
80080	PVC	Grey	
80082	PVC	Red	
80084	PVC	Black	