N-CHANNEL LR POWER MOSFET 6.0 AMP, 800 VOLT





www.centralsemi.com

#### **DESCRIPTION:**

The CENTRAL SEMICONDUCTOR CDM2206-800LR is an 800 volt N-Channel MOSFET designed for high voltage, fast switching applications such as Power Factor Correction (PFC), lighting and power inverters. This MOSFET combines high voltage capability with ultra low  $r_{DS(ON)}$ , low threshold voltage, and low gate charge for optimal efficiency.

MARKING CODE: CDM06-800LR

#### **APPLICATIONS:**

- Power Factor Correction
- Alternative energy inverters
- Solid State Lighting (SSL)

#### **FEATURES:**

- High voltage capability (V<sub>DS</sub>=800V)
- Low gate charge (Q<sub>qs</sub>=2.8nC TYP)
- Ultra low r<sub>DS(ON)</sub> (0.8Ω TYP)

# MAXIMUM RATINGS: (T<sub>C</sub>=25°C unless otherwise noted)

| SYMBOL                            |  | UNITS   |
|-----------------------------------|--|---|
| $V_{DS}$                          | 800  | V   |
| $V_{GS}$                          | 30   | V   |
| I <sub>D</sub>                    | 6.0  | Α   |
| I <sub>D</sub>                    | 4.0  | Α   |
| $I_{DM}$                          | 24   | Α   |
| $I_{S}$                           | 6.0  | Α   |
| I <sub>SM</sub>                   | 24   | Α   |
| E <sub>AS</sub>                   | 250  | mJ  |
| $P_{D}$                           | 110  | W   |
| T <sub>J</sub> , T <sub>stg</sub> | -55 to +150                                  | °C  |
| ΘJC                               | 1.14   | °C/W  |
| $\Theta$ JA                       | 62.5   | °C/W  |
|                                   | VDS VGS ID ID IDM IS ISM EAS PD TJ, Tstg ΘJC | V <sub>DS</sub> 800<br>V <sub>GS</sub> 30<br>I <sub>D</sub> 6.0<br>I <sub>D</sub> 4.0<br>I <sub>DM</sub> 24<br>I <sub>S</sub> 6.0<br>I <sub>SM</sub> 24<br>E <sub>AS</sub> 250<br>P <sub>D</sub> 110<br>T <sub>J</sub> , T <sub>stg</sub> -55 to +150<br>Θ <sub>JC</sub> 1.14 |

# **ELECTRICAL CHARACTERISTICS:** (T<sub>C</sub>=25°C unless otherwise noted)

| SYMBOL              | TEST CONDITIONS                       | MIN | TYP    | MAX  | UNITS |
|---------------------|---------------------------------------|-----|--------|------|-------|
| IGSSF, IGSSR        | $V_{GS}$ =30V, $V_{DS}$ =0            |     |        | 100  | nA    |
| IDSS                | $V_{DS}$ =800V, $V_{GS}$ =0           |     | 0.0426 | 1.0  | μΑ    |
| BVDSS               | $V_{GS}=0$ , $I_{D}=250\mu A$         | 800 |        |      | V     |
| V <sub>GS(th)</sub> | $V_{GS}=V_{DS}$ , $I_{D}=250\mu A$    | 2.0 | 3.2    | 4.0  | V     |
| $V_{SD}$            | $V_{GS}=0, I_{S}=6.0A$                |     | 0.89   | 1.4  | V     |
| <sup>r</sup> DS(ON) | $V_{GS}$ =10V, $I_D$ =3.0A            |     | 8.0    | 0.95 | Ω     |
| C <sub>rss</sub>    | $V_{DS}$ =100V, $V_{GS}$ =0, f=1.0MHz |     | 3.3    |      | pF    |
| C <sub>iss</sub>    | $V_{DS}$ =100V, $V_{GS}$ =0, f=1.0MHz |     | 474.7  |      | pF    |
| C <sub>oss</sub>    | $V_{DS}$ =100V, $V_{GS}$ =0, f=1.0MHz |     | 23.2   |      | pF    |
|                     |                                       |     |        |      |       |

R1 (14-June 2016)

### **N-CHANNEL** LR POWER MOSFET 6.0 AMP, 800 VOLT

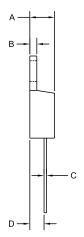


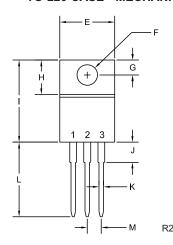
| ELECTRICAL CHARACTERISTICS - Continued: (T <sub>C</sub> =25°C unless otherwis |
|---|
|---|

| SYMBOL              | TEST CONDITIONS  | TYP   | UNITS |
|---------------------|--|-------|-------|
| $Q_{g(tot)}$        | $V_{DD}$ =640V, $V_{GS}$ =10V, $I_{D}$ =6.0A (Note 2)                        | 24.3  | nC    |
| Q <sub>gs</sub>     | $V_{DD}$ =640V, $V_{GS}$ =10V, $I_{D}$ =6.0A (Note 2)                        | 2.8   | nC    |
| $Q_{gd}$            | $V_{DD}$ =640V, $V_{GS}$ =10V, $I_{D}$ =6.0A (Note 2)                        | 14.9  | nC    |
| <sup>t</sup> d(on)  | $V_{DD}$ =400V, $V_{GS}$ =10V, $I_{D}$ =6.0A, $R_{G}$ =4.7 $\Omega$ (Note 2) | 9.3   | ns    |
| t <sub>r</sub> `´   | $V_{DD}$ =400V, $V_{GS}$ =10V, $I_{D}$ =6.0A, $R_{G}$ =4.7 $\Omega$ (Note 2) | 22.7  | ns    |
| <sup>t</sup> d(off) | $V_{DD}$ =400V, $V_{GS}$ =10V, $I_{D}$ =6.0A, $R_{G}$ =4.7 $\Omega$ (Note 2) | 42.3  | ns    |
| t <sub>f</sub> `´   | $V_{DD}$ =400V, $V_{GS}$ =10V, $I_{D}$ =6.0A, $R_{G}$ =4.7 $\Omega$ (Note 2) | 25.6  | ns    |
| t <sub>rr</sub>     | V <sub>GS</sub> =0, I <sub>S</sub> =6.0A, di/dt=100A/µs (Note 2)             | 398.6 | ns    |
| $Q_{rr}$            | V <sub>GS</sub> =0, I <sub>S</sub> =6.0A, di/dt=100A/μs (Note 2)             | 3.5   | μC    |
|                     |  |       |       |

Note 2: Pulse Width ≤ 300µs, Duty Cycle ≤ 2%

#### **TO-220 CASE - MECHANICAL OUTLINE**

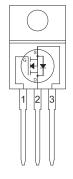




| DIMENSIONS |        |       |        |       |
|------------|--------|-------|--------|-------|
|            | INCHES |       | MILLIM | ETERS |
| SYMBOL     | MIN    | MAX   | MIN    | MAX   |
| А          | 0.170  | 0.190 | 4.31   | 4.82  |
| В          | 0.045  | 0.055 | 1,15   | 1.39  |
| С          | 0.013  | 0.026 | 0.33   | 0.65  |
| D          | 0.083  | 0.107 | 2.10   | 2.72  |
| Е          | 0.394  | 0.417 | 10.01  | 10.60 |
| F (DIA)    | 0.140  | 0.157 | 3.55   | 4.00  |
| G          | 0.100  | 0.118 | 2.54   | 3.00  |
| Н          | 0.230  | 0.270 | 5.85   | 6.85  |
|            | 0.560  | 0.625 | 14.23  | 15.87 |
| J          | -      | 0.250 | _      | 6.35  |
| K          | 0.025  | 0.038 | 0.64   | 0.96  |
| Ĺ          | 0.500  | 0.579 | 12.70  | 14.70 |
| М          | 0.090  | 0.110 | 2.29   | 2.79  |

TO-220 (REV: R2)

#### **PIN CONFIGURATION**



# LEAD CODE:

- 1) Gate
- 2) Drain 3) Source

(Tab is common to pin 2)

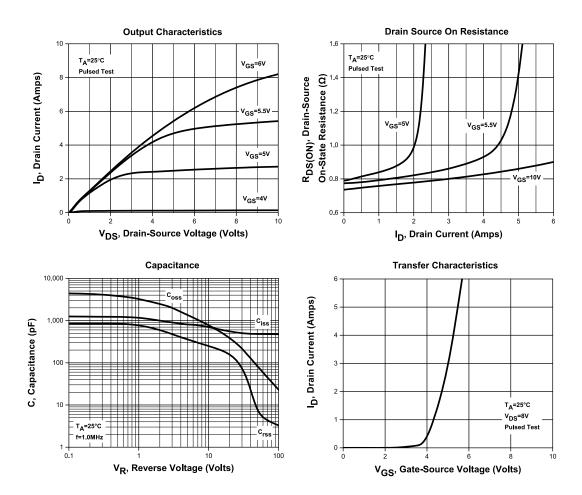
MARKING CODE: CDM06-800LR

R1 (14-June 2016)

### N-CHANNEL LR POWER MOSFET 6.0 AMP, 800 VOLT



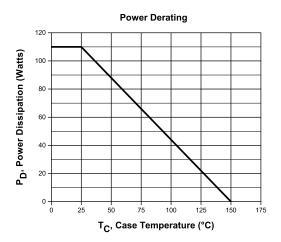
#### TYPICAL ELECTRICAL CHARACTERISTICS



N-CHANNEL LR POWER MOSFET 6.0 AMP, 800 VOLT



# TYPICAL ELECTRICAL CHARACTERISTICS



#### **OUTSTANDING SUPPORT AND SUPERIOR SERVICES**



#### PRODUCT SUPPORT

Central's operations team provides the highest level of support to insure product is delivered on-time.

- Supply management (Customer portals)
- · Inventory bonding
- · Consolidated shipping options

- · Custom bar coding for shipments
- · Custom product packing

#### **DESIGNER SUPPORT/SERVICES**

Central's applications engineering team is ready to discuss your design challenges. Just ask.

- Free guick ship samples (2<sup>nd</sup> day air)
- Online technical data and parametric search
- SPICE models
- · Custom electrical curves
- · Environmental regulation compliance
- · Customer specific screening
- · Up-screening capabilities

- Special wafer diffusions
- PbSn plating options
- · Package details
- Application notes
- · Application and design sample kits
- · Custom product and package development

#### REQUESTING PRODUCT PLATING

- 1. If requesting Tin/Lead plated devices, add the suffix "TIN/LEAD" to the part number when ordering (example: 2N2222A TIN/LEAD).
- 2. If requesting Lead (Pb) Free plated devices, add the suffix "PBFREE" to the part number when ordering (example: 2N2222A PBFREE).

#### **CONTACT US**

#### Corporate Headquarters & Customer Support Team

Central Semiconductor Corp. 145 Adams Avenue Hauppauge, NY 11788 USA

Main Tel: (631) 435-1110 Main Fax: (631) 435-1824

Support Team Fax: (631) 435-3388

www.centralsemi.com

Worldwide Field Representatives: <a href="https://www.centralsemi.com/wwreps">www.centralsemi.com/wwreps</a>

**Worldwide Distributors:** 

www.centralsemi.com/wwdistributors

For the latest version of Central Semiconductor's **LIMITATIONS AND DAMAGES DISCLAIMER**, which is part of Central's Standard Terms and Conditions of sale, visit: <a href="https://www.centralsemi.com/terms">www.centralsemi.com/terms</a>

www.centralsemi.com (001)



# Product End of Life Notification

| PDN ID:            | PDN01165   |
|--------------------|------------|
| Notification Date: |            |
| Last Buy Date:     | Stock Only |
| Last Shipment Date | Stock Only |

Please be advised that Central Semiconductor must immediately discontinue the product(s) listed in the attached PDN notice. We are unable to accept any further orders for these products **unless** we have available inventory on hand.

You may have purchased one or more of the products listed. Please do not hesitate to contact your local Central Semiconductor sales representative with any questions or needs you may have. Central regrets any inconvenience this may cause.

Sincerely,

Central Semiconductor Corp.

DISCLAIMER: This End of Life (EOL) notification is in accordance with JEDEC standard JESD48 - Product Discontinuance. Central Semiconductor Corp. will make every effort to offer life-time buy (LTB) opportunities and/or offer replacement devices to existing customers for discontinued devices, however, one or both may not be possible for all devices. Please contact your local Central Semiconductor sales representative for LTB opportunities/additional information.

CCC785 REV 002



# Product End of Life Notification

| PDN ID:            | PDN01165   |
|--------------------|------------|
| Notification Date: | 2/04/21    |
| Last Buy Date:     |            |
| Last Shipment Date | Stock Only |

Summary: The following MOSFETs in the TO-220 and TO-220FP packages are being discontinued are now classified as End of Life (EOL).

Although Central Semiconductor Corp. makes every effort to continue to produce devices that have been proclaimed EOL (End of Life) by other manufacturers, it is an accepted industry practice to discontinue certain devices when customer demand falls below a minimum level of sustainability. Accordingly, the following product(s) have been transitioned to End of Life status as part of Central's ongoing Product Management Process. Any replacement products are noted below. The effective date for placing last purchase orders will be six (6) months from the date of this notice and twelve (12) months from the notice date for final shipments, and minimum order quantities may apply. The last purchase and shipment dates may be extended if inventory is available.

# \* All Plating types (PBFREE,TIN/LEAD) for each item listed are included in this notice.

| Central Part Number | Replacement     |
|---------------------|-----------------|
| CDM22012-800LRFP    | N/A, Stock Only |
| CDM22012-800LRFP SL | N/A, Stock Only |
| CDM2206-800LR       | N/A, Stock Only |
| CDM2206-800LR SL    | N/A, Stock Only |
| CDM2208-800FP       | N/A, Stock Only |
| CDM2208-800FP SL    | N/A, Stock Only |

Central would be happy to assist you by providing additional information or technical data to help locate an alternate source if we have no replacement available. Please email your requests to engineering@centralsemi.com.

DISCLAIMER: This End of Life (EOL) notification is in accordance with JEDEC standard JESD48 - Product Discontinuance. Central Semiconductor Corp. will make every effort to offer life-time buy (LTB) opportunities and/or offer replacement devices to existing customers for discontinued devices, however, one or both may not be possible for all devices. Please contact your local Central Semiconductor sales representative for LTB opportunities/additional information.

CCC785 REV 002