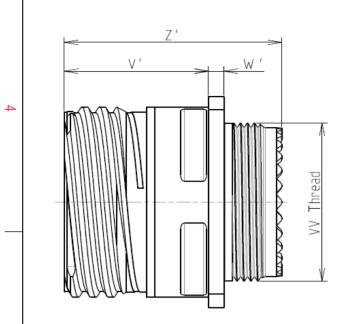

Ŧ	۵	н <b>п</b>	m	0







LAYOUT SHOWN AS

Keying Shown as example

## CHARACTERISTICS

-Mass

BASIC SERIES:

SHELL SIZE : 11

PLATING : M = Nickel

Н

SHELL TYPE : Square Flange Receptacle

CONTACT TYPE : Standard Crimp Contact

ယ

-Standard : Based on MIL-DTL-38999 Series III

/	-Shell Material	: Composite				
22	-Shell Plating	: Nickel				
	-Insulator	: Thermoplastic				
	-Contacts	: Copper Alloy				
	-Seals & Grommet	: Silicon Elastomer				
	-Contact Plating	: Gold over copper Alloy 0.8μm minimum				
	-Durability	: 500 Mating cycles				
	-Delivered without Souriau contacts					
	-Temperature Range	<ul> <li>-65°C to +200°C</li> </ul>				
	-Salt Spray	: 2000 hours				
	. ,					

8D 0

G

11

Μ

98

Ρ

F

D

L

: 9.3 g ± 10%

Connector dimension			
Dim	Nominal		
Р	3.25±0.2		
PP	4.93±0.2		
R1	20.62		
R2	18.26		
S	26.2±0.3		
V'	19.5+1.4/-0		
W'	2.1/3.65		
Ζ'	32 Max		
VV THREAD	M15x1-6g		

Delivered W/O Contacts


CONTACT LAYOUT : 11-98

CONTACT TYPE : PIN(500 Matings)

Е

ORIENTATION : D

SOURIAU shall not be liable for a due to a use of the Products the Specifications issued by either (professional recommend



Φ		А			
CC.				4	
C				3	
S EXAMPLE				0	
r any non-conformity or damage s which does not comply with er of the Parties or by a third party indation, technical notice.)					
FR	Not Listed				
M98PDL					
	CUSTOME	R DRAWING	MOD N°		
site Receptac	e Receptacle 8D series				
ar	NPRDS / PROJECT				
		59		1	
J.COM This document is the property of SOURIAU it must not be reproduced or communicated without permission					
UDRG N° SHEET					
M98PDL-C		A	1/2	J	
-	•				

		۵	<del>ار</del> (	m	D	0	
		Contact Layout					Panel Cutout
		A (D)				SQUARE FLANGE RECEPTACLE (TYPE 0) REAR MOUNTING	
4	-×				Å		
	Cont positi II A B C C D E F	tion         X-axis         Y-axis           (mm)         (mm)         (mm)           4         -0.00 (0.00)         +1.30 (3.30)           3         +1.30 (3.30)         +.000 (0.00)           2         +.065 (1.65)        113 (2.87)           2        065 (1.65)        113 (2.87)           2        130 (3.30)         +.000 (0.00)           4         +.000 (0.00)         +.000 (0.00)	1		الا ح		- <u>š</u>
	Shell         Arrangement         Numb           size         no.         conta           11         -98         6	acts contacts rating location				Dir	n
ω						ØA ØA R1 ØT	A A
						SOURIAU shall not be due to a use of the the Specifications issued (professional re	Products whi by either of
N							Country FR
						PN: 8	D011M
					A 07-10-20 ISS DATE	16 First Release	
					Designed By:	Date:	
					SCALE		omposite
-					NA		blerances:
					SOURIA	J WWW.SOU	JRIAU.C
					FORMAT A3		URIAU 011M9
l	Н	G	F	E	D	C	

