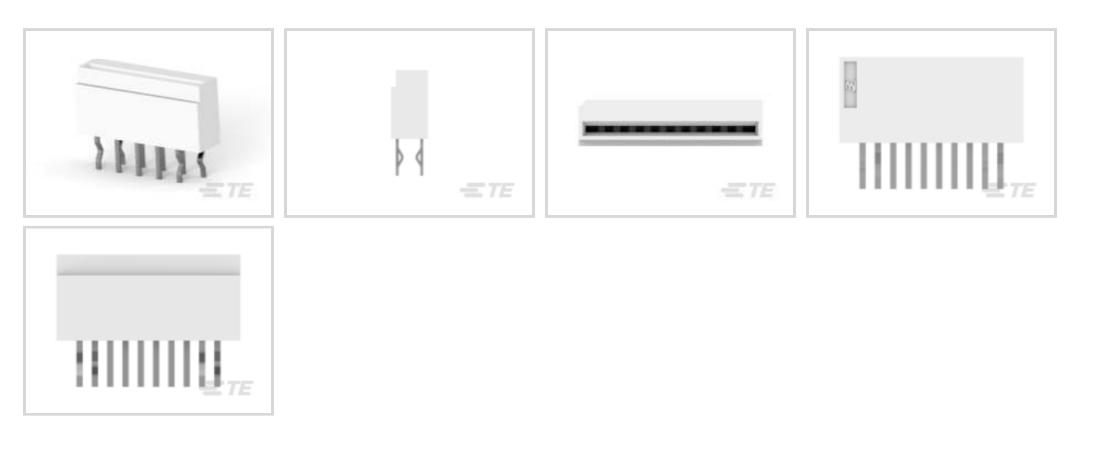


FPC

TE Internal #: 1-84984-0 FPC Connectors, Flex-to-Board, 10 Position, .039 in [1 mm] Centerline, Non-ZIF, Vertical, Through Hole - Solder, Height .22 in [5.6 mm]

View on TE.com >

Connectors > PCB Connectors > Wire-to-Board Connectors > FFC, FPC & Ribbon Connectors > FPC Connectors



Connector System: Flex-to-Board Number of Positions: 10 Centerline (Pitch): 1 mm [.039 in] Insertion Force Type: Non-ZIF

PCB Mount Orientation: Vertical

Features



Product Type Features

PCB Connector Assembly Type	PCB Mount Receptacle
Connector Product Type	Connector Assembly
Connector System	Flex-to-Board
Insertion Force Type	Non-ZIF
Connector & Contact Terminates To	Flexible Printed Circuit (FPC)
Configuration Features	
Compatible With Wire & Cable Type	FFC, FPC
Number of Rows	1
Number of Positions	10
PCB Mount Orientation	Vertical
Electrical Characteristics	
Operating Voltage	125 VAC
Body Features	
Primary Product Color	White

C For support call+1 800 522 6752

FPC Connectors, Flex-to-Board, 10 Position, .039 in [1 mm] Centerline, Non-ZIF, Vertical, Through Hole - Solder, Height .22 in [5.6 mm]



Contact Features

PCB Contact Termination Area Plating Material Thickness	1 μm[39.37 μin]
Contact Layout	Staggered Type A
Contact Type	Socket
Contact Mating Area Plating Material Thickness	1 μm[39.37 μin]
PCB Contact Termination Area Plating Material Finish	Matte
Contact Shape & Form	Single Beam
Contact Mating Area Plating Material Finish	Matte
PCB Contact Termination Area Plating Material	Tin
Contact Base Material	Phosphor Bronze
Contact Mating Area Plating Material	Tin
Contact Current Rating (Max)	1 A
Termination Features	
Termination Post & Tail Length	3 mm[.118 in]
Termination Method to Printed Circuit Board	Through Hole - Solder
Mechanical Attachment	
Mating Alignment	With
PCB Mount Retention Type	Kinked Solder Tails
PCB Mount Alignment	With
PCB Mount Retention	With
Connector Mounting Type	Board Mount
Housing Features	
Housing Material	PBT GF
Centerline (Pitch)	1 mm[.039 in]
Dimensions	
Connector Length	12 mm[.472 in]
PCB Thickness (Recommended)	1.6 mm[.063 in]
Connector Height	5.6 mm[.22 in]
Connector Width	3 mm[.118 in]
Accepts Flex Cable Thickness	.3 mm[.012 in]
Usage Conditions	
Operating Temperature Range	-20 – 85 °C[-4 – 185 °F]
	07/27/2023 08

C For support call+1 800 522 6752

FPC Connectors, Flex-to-Board, 10 Position, .039 in [1 mm] Centerline, Non-ZIF, Vertical, Through Hole - Solder, Height .22 in [5.6 mm]



Operation/Application

Circuit Application	Signal
Identification Marking	
Circuit Identification Feature	With
Packaging Features	
Packaging Quantity	39
Packaging Method	Box & Tube, Tube
Product Compliance For compliance documentation, visit the product page on TE.com> EU RoHS Directive 2011/65/EU	Compliant
EU RoHS Directive 2011/65/EU	Compliant
EU ELV Directive 2000/53/EC	Compliant
China RoHS 2 Directive MIIT Order No 32, 2016	No Restricted Materials Above Threshold
EU REACH Regulation (EC) No. 1907/2006	Current ECHA Candidate List: JUNE 2023 (235) Candidate List Declared Against: JAN 2023 (233)
	Does not contain REACH SVHC

Solder Process Capability

ppm.

Wave solder capable to 265°C


Product Compliance Disclaimer

This information is provided based on reasonable inquiry of our suppliers and represents our current actual knowledge based on the information they provided. This information is subject to change. The part numbers that TE has identified as EU RoHS compliant have a maximum concentration of 0.1% by weight in homogenous materials for lead, hexavalent chromium, mercury, PBB, PBDE, DBP, BBP, DEHP, DIBP, and 0.01% for cadmium, or qualify for an exemption to these limits as defined in the Annexes of Directive 2011/65/EU (RoHS2). Finished electrical and electronic equipment products will be CE marked as required by Directive 2011/65/EU. Components may not be CE marked. Additionally, the part numbers that TE has identified as EU ELV compliant have a maximum concentration of 0.1% by weight in homogenous materials for lead, hexavalent chromium, and mercury, and 0.01% for cadmium, or qualify for an exemption to these limits as defined in the Annexes of Directive 2000/53/EC (ELV). Regarding the REACH Regulation, the information TE provides on SVHC in articles for this part number is based on the latest European Chemicals Agency (ECHA) 'Guidance on requirements for substances in articles' posted at this URL: https://echa.europa.eu/guidance-documents/guidance-onreach

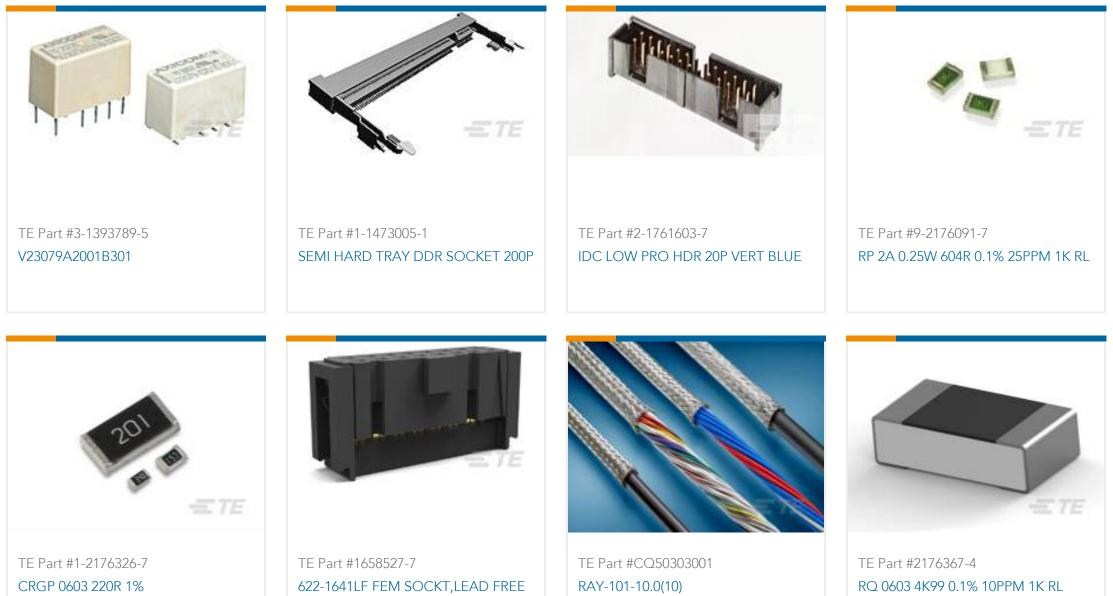
Compatible Parts

FPC Connectors, Flex-to-Board, 10 Position, .039 in [1 mm] Centerline, Non-ZIF, Vertical, Through Hole - Solder, Height .22 in [5.6 mm]





Customers Also Bought





Documents

Product Drawings 1mm FFC DIP V ASSY 10P TUBE

English

CAD Files

Customer View Model ENG_CVM_CVM_1-84984-0_D.2d_dxf.zip

English

3D PDF

C For support call+1 800 522 6752

FPC Connectors, Flex-to-Board, 10 Position, .039 in [1 mm] Centerline, Non-ZIF, Vertical, Through Hole - Solder, Height .22 in [5.6 mm]



3D

Customer View Model ENG_CVM_CVM_1-84984-0_D.3d_igs.zip

English

Customer View Model

ENG_CVM_CVM_1-84984-0_D.3d_stp.zip

English

By downloading the CAD file I accept and agree to the **Terms and Conditions** of use.

Datasheets & Catalog Pages 1-1773959-6-flexible-printed-circuit-con

English

1-1773959-7-FPC-Connectors-CN

FPC Connector Family

English

5-1773461-0_Standard_FPC_Connector_Quick_Reference_Guide

English

Product Specifications

Product Specification

English