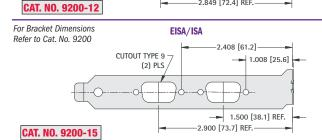
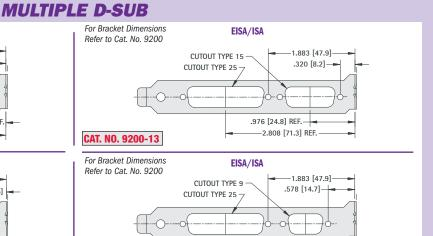
## For Bracket Dimensions Refer to Cat. No. 9200 CUTOUT TYPE 15 (2) PLS 1.249 [31.8] REF. 2.849 [72.4] REF.



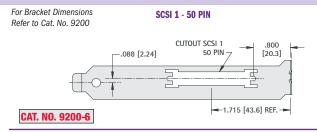


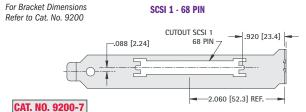
1.070 [27.2] REF.

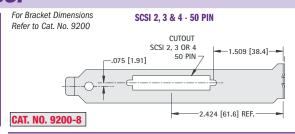
-2.809 [71.4] REF.

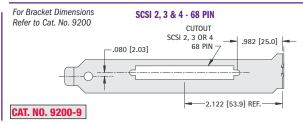
## SCSI

CAT. NO. 9200-17

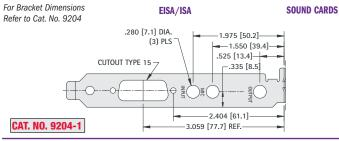


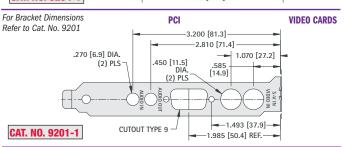


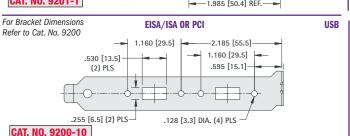


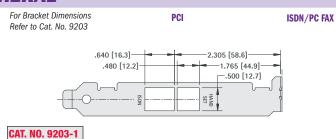


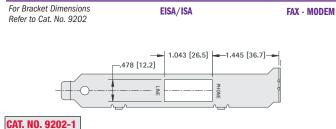
## **PERIPHERAL**

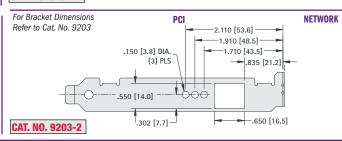












ROHS COMPLIANT ~ ISO 9001 CERTIFIED