

Features

- Halogen Free Available Upon Request By Adding Suffix "-HF"
- Metal of Silicon Rectifier, Majority Carrier Conduction
- Guard Ring For Transient Protection
- · Low Power Loss and High Efficiency
- · High Surge Capacity, High Current Capability
- Lead Free Finish/RoHS Compliant(Note 1) ("P" Suffix Designates Compliant. See Ordering Information)
- Epoxy Meets UL 94 V-0 Flammability Rating

Maximum Ratings

- Operating Junction Temperature Range: -55°C to +125°C
- Storage Temperature Range: -55°C to +150°C
- Mounting Torgue: 5 in-lbs Maximum

MCC Part Number	Device Marking	Maximum Recurrent Peak Reverse Voltage	Maximum RMS Voltage	Maximum DC Blocking Voltage
MBR545	MBR545	45V	31.5V	45V

Electrical Characteristics @ 25°C Unless Otherwise Specified

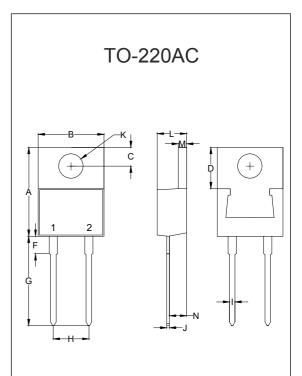
Average Forward Current	I _{F(AV)}	5A	T _C =95°C
Peak Forward Surge Current	I _{FSM}	150A	8.3ms,Half Sine
Maximum Forward Voltage Drop Per Element	V _F	0.60V	I _{FM} =5 Amper T _J =25°C (Note 2)
Maximum DC Reverse Current at Rated DC Blocking Voltage	I _R	0.01mA 10mA	T _J =25°C; T _J =100°C
Typical Junction Capacitance	С	350pF	Measured at 1.0MHz, V _R =4.0V

Note :1. High Temperature Solder Exemption Applied, see EU Directive Annex 7a.

Internal Structure



5 Amp Schottky Barrier Rectifier 45 Volts



DIMENSIONS							
DIM	INCHES		MM		NOTE		
Dilvi	MIN	MAX	MIN	MAX	NOTE		
Α	0.560	0.625	14.22	15.88			
В	0.380	0.420	9.65	10.67			
С	0.100	0.135	2.54	3.43			
D	0.230	0.270	5.84	6.86			
F		0.250		6.35			
G	0.500	0.580	12.70	14.73			
Н	0.190	0.210	4.83	5.33			
I	0.020	0.045	0.51	1.14			
J	0.012	0.025	0.30	0.64			
K	0.139	0.161	3.53	4.09	Ф		
L	0.140	0.190	3.56	4.83			
М	0.045	0.055	1.14	1.40			
N	0.080	0.115	2.03	2.92			

^{2.} Pulse test: Pulse width 300 μ sec, Duty cycle 2%



Curve Characteristics

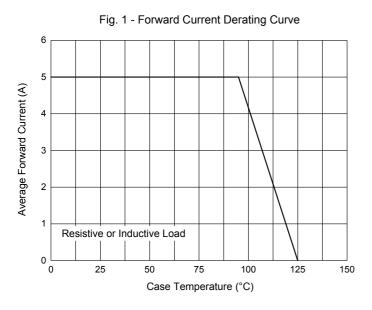
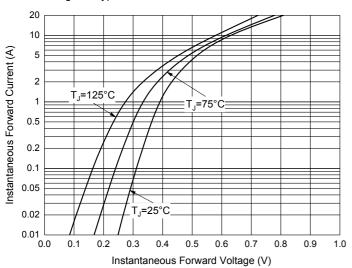


Fig. 3 - Typical Instantaneous Forward Characteristics



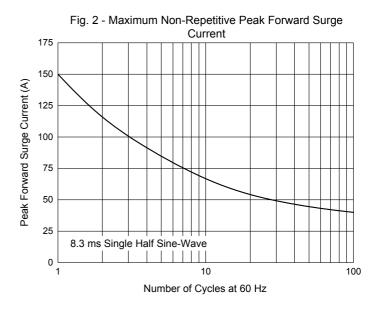
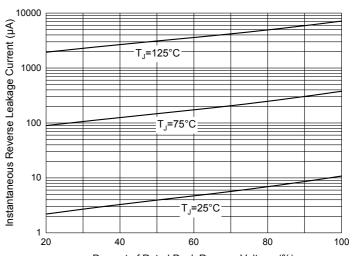


Fig. 4 - Typical Reverse Leakage Characteristics



Percent of Rated Peak Reverse Voltage (%)



Ordering Information

Device	Packing	
Part Number-BP	Bulk:50pcs/Tube,1Kpcs/Box,5Kpcs/Carton	

Note: Adding "-HF" Suffix For Halogen Free, eg. Part Number-BP-HF

IMPORTANT NOTICE

Micro Commercial Components Corp. reserves the right to make changes without further notice to any product herein to make corrections, modifications, enhancements, improvements, or other changes. *Micro Commercial Components Corp*. does not assume any liability arising out of the application or use of any product described herein; neither does it convey any license under its patent rights, nor the rights of others. The user of products in such applications shall assume all risks of such use and will agree to hold *Micro Commercial Components Corp*, and all the companies whose products are represented on our website, harmless against all damages. *Micro Commercial Components Corp*, products are sold subject to the general terms and conditions of commercial sale, as published at

https://www.mccsemi.com/Home/TermsAndConditions.

LIFE SUPPORT

MCC's products are not authorized for use as critical components in life support devices or systems without the express written approval of Micro Commercial Components Corporation.

CUSTOMER AWARENESS

Counterfeiting of semiconductor parts is a growing problem in the industry. Micro Commercial Components (MCC) is taking strong measures to protect ourselves and our customers from the proliferation of counterfeit parts. MCC strongly encourages customers to purchase MCC parts either directly from MCC or from Authorized MCC Distributors who are listed by country on our web page cited below. Products customers buy either from MCC directly or from Authorized MCC Distributors are genuine parts, have full traceability, meet MCC's quality standards for handling and storage. MCC will not provide any warranty coverage or other assistance for parts bought from Unauthorized Sources. MCC is committed to combat this global problem and encourage our customers to do their part in stopping this practice by buying direct or from authorized distributors.