# BSP3 (LC) Series BSP3-120(LC) / BSP3-208-240(LC) BSP3-277(LC) / BSP3-347(LC) / BSP3-480(LC)

Compact 3-Pole LED Driver Surge Protectors

### **Features**

BSP3(LC) series products are designed for use in conjunction with LED Drivers and electronic fluorescent and HID ballasts to provide an additional level of protection against powerline disturbances in industrial and commercial applications. The main product feature of the LC series is being smaller and lower cost than our standard BSP3 series. TheLC series also protect electronic fluorescent and HID ballasts.

- The BSP3 LC Series are 3-leaded devices that protect: Line-Ground, Line-Neutral, and Neutral-Ground connections
- Protects against surges and transients per ANSI C62.41-2002 category C low (6KV, 1.2/50 $\mu$ S & 3KA, 8/20 $\mu$ S) standard Combo waves and (6KV, 100KHz) Ring wave
- UL Recognized Component in the United States and Canada (UL935, UL1029), Some models Recognized to UL1449 (see below)
- $\bullet$  High temperature, flameproof plastic enclosure, -40°C to 85°C max surface temp rating
- I20V Model: Protection for LED drivers capable of operating at I20V nominal input voltage
- 240V Model: Protection for LED drivers capable of operating at 240V nominal input voltage or with universal input range of 120V through 240V
- 347V Model: Protection for LED drivers capable of operating at 347V nominal input voltage or with universal input range of 277V through 347V
- 277V Model: Protection for LED drivers capable of operating at 277V input voltage or with universal input range of 120V through 277V
- 480V Model: Protection for LED drivers capable of operating at 480V input voltage or with universal input ranges of 277V through 480V or 347V through 480V
- Meets CSA22.2 No. 269.5-17 Surge Protection Devices
- No serviceable parts (Aucune pièce remplaçable ou réparable)



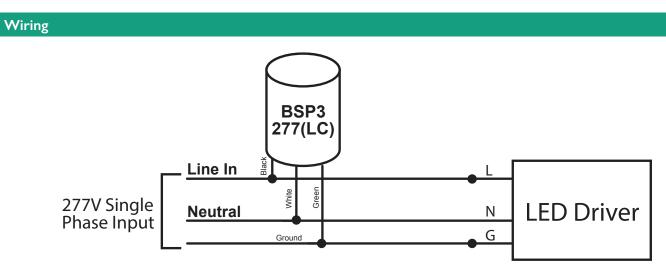
Rev 09-30-2019

Model	Mains Voltage	Continuous Max Voltage Rating		Measured Limiting Voltage	Nominal Current	Max Clamping Voltage	UL1449	UL935/ UL1029
		AC	DC	Mode: (MLV)	(In)	8/20 μS @ I0kA		OLT029
BSP3-120 (LC)	120V	150	200	L-N: 610V L-G: 610V N-G: 610V	3kA	600		٠
BSP3-208-240 (LC)	240V	270	350	L-N: 1050V L-G: 1050V N-G: 1050V	3kA	1000		•
BSP3-277 (LC)	277V	320	420	L-N: 1490V L-G: 1490V N-G: 1490V	3kA	1500	٠	٠
BSP3-347 (LC)	347V	420	560	L-N: 1410V L-G: 1410V N-G: 1410V	3kA	1900		٠
BSP3-480 (LC)	480V	550	715	L-N: 1950V L-G: 1950V N-G: 1950V	3kA	2500	٠	•

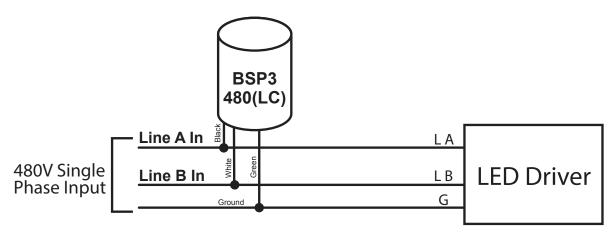
Note: While the standard BSP3-277 is Recognized to UL1449, the BSP3-277(LC) is not

#### currentlighting.com

## BSP3 (LC) Series BSP3-120(LC) / BSP3-208-240(LC) BSP3-277(LC) / BSP3-347(LC) / BSP3-480(LC) Compact 3-Pole LED Driver Surge Protectors

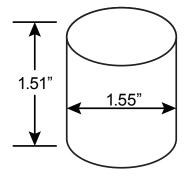


BSP3 and driver voltage must match input voltage



A single phase input from a 3-phase system uses only 2 phase line connections (A-B, B-L or C-A)

## Dimensions



Leads: 12", stripped 0.63"
Leadwire: AWG#18 solid
Weight: 0.22 lbs / 87g

<b>Pulse rating</b> (8 x 20 μSec)					
Strikes	Surge				
1	10,000 A				
2	6,500 A				
10	3,000 A				
100	I,500 A				
1.000	700 A				



#### currentlighting.com

© 2022 HLI Solutions, Inc. All rights reserved. Information and specifications subject to change without notice. All values are design or typical values when measured under laboratory conditions.