

PKG.M1.0GL.VZ

SUMMARY

Wires

Low voltage

10



Image is for illustrative purpose only

Series	1P
Termination type	Female print 90 $^{\circ}$ PCB
IP rating	50
AWG wire size	0.00 - 0.00
Cable Ø	0.00 - 0.00 mm
Status	active
Matching parts	PAG.M1.0GL.AC39Z

Download <u>Request a quote</u> <u>PCB Eagle Pattern</u> <u>PCB Altium Pattern</u> PCB KiCad Pattern

Catalog

TECHNICAL DETAILS

Mechanics

orformanco	
Weight	5.90 g
Variant	Z : without front nut
Housing Material	PSU (Polysulfone), gray
Keying	1 key (alpha=0; Plug: male contact; Receptacle: female contact)
Shell Style/Model	PK*: Fixed receptacle with two nuts (back panel mounting), 90 $^{\circ}$ print contacts

Performance

Configuration	1P.M10 : 10 Low Voltage
Insulator	L: PEEK (UL 94 / V-0/1.5)
Rated Current	3 Amps

Specifications

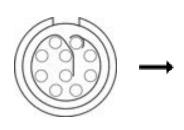
Contact Type: Print (elbow) Contact Dia.: 0.5 mm (0.0201in) R (max): 8.5 mOhm Test voltage (kV rms) Contact-contact: 0.85 Air clearance min.: 0.45 mm Creepage distance min.: 0.45 mm

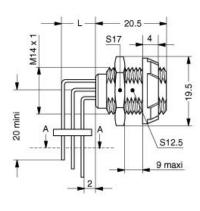
LEMO products and services are provided "as is". LEMO makes no warranties or representations with regard to LEMO product & services or use of them, express, implied or statutory, including for accuracy, completeness, or security. The user is fully responsible for his products and applications using LEMO components.

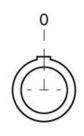
Others

Endurance (Shell): >2000 mating cycles Temp (min / max): -50°C / +150°C F ret (min): 50 N F ret (max): 150 N Steam sterilization: > 100 times (with potting on rear connection)

DRAWINGS







Dimensions

	А	L	Ν
mm.	19.5	5.2- 12.9	20.5
in.	0,77	0,20	0,81

RECOMMENDED BY LEMO

Tools

LEMO products and services are provided "as is". LEMO makes no warranties or representations with regard to LEMO product & services or use of them, express, implied or statutory, including for accuracy, completeness, or security. The user is fully responsible for his products and applications using LEMO components.