

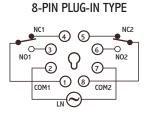
1/16 DIN ON Delay/Interval Timer

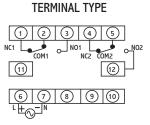
- ON Delay / Interval Mode of Operation
- 12 Timing Ranges
- · Universal Supply Voltage
- LED Status Indicator Power ON, Relay ON
- Compact Size
- Face Plate IP40

SPECIFICATIONS

	114114			
OUTPUT CONTACT	DPDT			
DELAY MODES	ON Delay / Interval			
TIME RANGES	1 / 3 / 10 / 30 SEC / MIN / HR			
RELAY RATING				
Model S2X	10A @ 230 VAC/24 VDC, resistive			
Model S5TX	5A @ 230 VAC/24 VDC, resistive			
ACCURACY	Setting: ± 5% of full scale. Repeat: ±0.5% or 50 msec (whichever is greater).			
RESET	On interruption of power.			
OPERATING	32° to 122°F			
TEMPERATURE	(0° to 50°C)			
STORAGE	-4° to 167°F			
TEMPERATURE	(-20° to 75°C)			
000-825-90-00	Back Connections Socket			

LOAD CONNECTIONS





ON DELAY / TIMING MODES:

The 405AR has a selectable ON-Delay or Interval Mode of operation. The unit has a DPDT 10A contact output. When in the On-Delay mode, the contacts transfer at time out. When in the Interval mode, the contacts transfer when power is applied and released at time out.

1/16 DIN HOUSING:

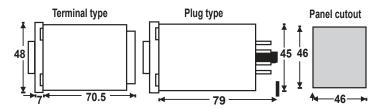
The 48mm² housing is compact and IP40 rated front cover. The 405AR100SZX is mounted in an 8-pin round socket (PF083A or OT-08). The 405AR100S5TX is a terminal unit (no socket required). The 405AR can also be panel mounted.

The MODE/Range select dip switches are located on the front under a clear cover.

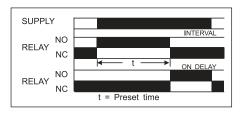
UNIVERSAL POWER:

The 405AR is universal powered and can be powered by 20 to 240 VAC or 12 to 240 VDC, greatly reducing inventory management of replacement units.

DIMENSIONS (MILLIMETERS)



OPERATING MODE



MODE AND RANGE SELECTION

Dip switch settings for time range selection						
	RANGE	SW 1	SW 2	SW 3	SW 4	
	1 SEC	OFF	OFF	OFF	OFF	
	3 SEC	OFF	ON	OFF	OFF	
	10 SEC	ON	OFF	OFF	OFF	
	30 SEC	ON	ON	OFF	OFF	
	1 MIN	OFF	OFF	OFF	ON	
	3 MIN	OFF	ON	OFF	ON	
	10 MIN	ON	OFF	OFF	ON	
	30 MIN	ON	ON	OFF	ON	
	1 HR	OFF	OFF	ON	OFF/ON	
	3 HR	OFF	ON	ON	OFF/ON	
	10 HR	ON	OFF	ON	OFF/ON	
	30 HR	ON	ON	ON	OFF/ON	
Dip switch settings for mode selection						
M	MODE		5			
0	ON DELAY		F			
IN	INTERVAL O					

INTERVAL		ON			
Switch	setting	exam	ple:		
		S Sw4 Mode		ange ode	e: 30sec :On delay

► ORDERING CODE

MODEL NUMBER	DESCRIPTION			
405AR100S2X	8-PIN socket with 10 amp relay			
405AR100S5TX	Terminal with 5 amp relay			