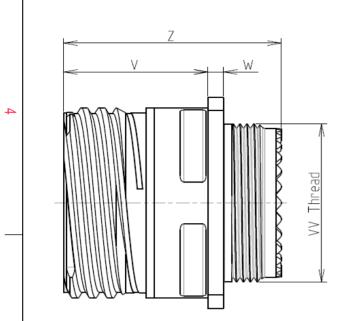
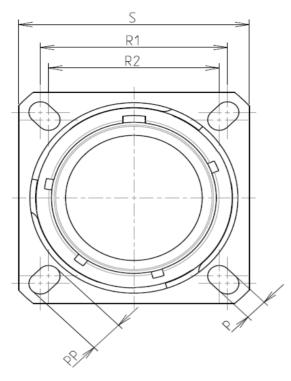

<b>—</b>	G	нт. П	m	D	0







Keying Shown as example

## CHARACTERISTICS

-Salt Spray

BASIC SERIES:

SHELL SIZE : 11

SHELL TYPE : Square Flange Receptacle

PLATING : K = Passivated

Н

CONTACT TYPE : Standard Crimp Contact

-Mass

ω

 $\sim$ 

-Standard : Based on MIL-DTL-38999 Series III

-Shell Material : Stainless Steel -Shell Plating : Passivated -Insulator : Thermoplastic -Contacts : Copper Alloy : Silicon Elastomer -Seals & Grommet -Contact Plating : Gold over copper Alloy  $0.8 \mu m$  minimum : 500 Mating cycles -Durability -Delivered with Souriau contacts and Accessories -Temperature Range : -65°C to +200°C

: 500 hours

: 32.01 g ± 10%

8D 0

G

11

-

Κ

98

S

F

В

Connector dimension					
Dim	Nominal				
Р	3.25±0.2				
PP	4.93±0.2				
R1	20.62				
R2	18.26				
S	26.2±0.3				
V	20.83+0/-1.25				
W	2.1/2.5				
Z	31.5 Max				
VV THREAD	M15x1-6g				

т	t	J		0		Φ		≻
~					YOUT SHOWN AS			
ple Connector dimension im Nominal	]							
P         3.25±0.2           P         4.93±0.2           1         20.62           2         18.26           5         26.2±0.3           V         20.83+0/-1.25	0.2       SOURIAU shall not be liable for any non-conformity or damage         0.2       due to a use of the Products which does not comply with         0.3       the Specifications issued by either of the Parties or by a third party         0.3       (professional recommendation, technical notice.)							
V 2.1/2.5 Z 31.5 Max	-				Coun		diction & Control List Not Listed	
IREAD M15x1-6g	]	PN: 8D011K98SB						
		A 07-10	-2016	First Release				
		ISS DA Designed By:	TE	Latest modification	on - by			MOD N°
		TITLE Stainless Steel Receptacle 8D series						
		SCALE NA		$\exists \bigoplus$	General linear Tolerances: ±		NPRDS / PROJECT <b>859</b>	
ORIENTATION : B SOURIAU CONTACT TYPE : SOCKET(500 Matings)		AU	WWW.SOURIAU.COM This document is the pu SOURIAU it must not be reprod communicated without			U produced or		
CONTACT LA	YOUT : 11-98					J DRG N°	1	SHEET
E	1	A3		С	80011	(98SB-C B		1/2 A
	$\bigvee$		1	U	I	D	I	

-	I	۵	וד	m	D	0	
		Contact Layout				Panel Cut	tout
4	-×(	$ \begin{array}{c} & & & \\ & & & & \\ & & & \\ & & & & \\ & & & & \\ & & & & \\ & & & & \\ & & & & \\ & & & & \\ & & & & \\ & & & & \\ & & & & \\ & & & & \\ & & & & \\ & & & & \\ & & & & \\ & & & & \\ & & & & \\ & & & & \\ & & & & \\ & $			ţ.	SQUARE FLANGE RECEPTACLE (TYPE 0) REAR MOUNTING	
	Cont positi A B C D E F Shell Arrangement Numb	A         +.000 (0.00)         +.130 (3.30)           8         +.130 (3.30)         +.000 (0.00)           2         +.065 (1.65)        113 (2.87)           0        065 (1.65)        113 (2.87)           -        130 (3.30)         +.000 (0.00)           +         +.000 (0.00)         +.000 (0.00)	1		₩ ₩ ₩		50
	Shell     Arrangement     Numbrick       size     no.     conta       11     -98     6	acts contacts rating location				Dim	
ယ						ØA ØAA R1 ØT	
	I						
						SOURIAU shall not be liable for due to a use of the Products the Specifications issued by either (professional recommend	whi r of
N							R
					A 07-10-202	PN: 8D01	1K
					ISS DATE Designed By:	Latest modification - by Date:	
					TITLE	Stainless S	ite
_ <b>_</b>					SCALE	General linear Tolerances:	ŕ
					SOURIAU	J WWW.SOURIAU	.C(
					FORMAT A3	SOURIA 8D011	
L	Н	G	F	E	D	C	

