# COVER-120-XBC Cover Kit for ABC/MBC75 & ABC/MBC120 Series

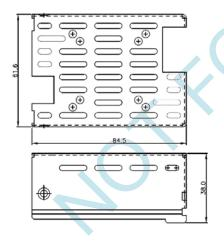
## Not For New Design Please refer to exact equivalent product series LFWLP120-CK

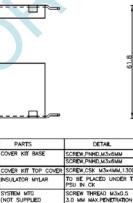
### **Features**

- Cover Kit for use with ABC/MBC75 • and ABC/MBC120 Series
- Non-corrosive
- Easy assembly
- Low weight
- Fully safe
- Access for AC and DC connector

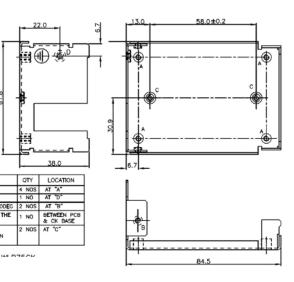
SPECIFICATIONS FOR COVER-120-XBC	
Derating Guidelines	ABC/MBC120 & ABC/MBC75 Series: De-rate to 70% of values mentioned in temperature de-rating curves of open frame models at all load and ambient conditions
Kit Contents	Mounting Base, Cover, Insulator, Fixing Screws
Mechanical Dimensions	84.5 x 61.6 x 38 mm
Cover and Base Material	EG(Zintec)/CRCA/GI 1.0mm thick (Powder coating/ Passivation/ ED coating black)
Marked	A: PCB MTG; B: COVER MTG; C: SYSTEM MTG, M3 Thread; D: EARTH CONNECTION

All dimensions are in mm. General tolerance: +/-1.0





NOT SUPPLIED





Asia-Pacific +86 755 298 85888 Europe, Middle East +353 61 49 8941

North America +1 866 513 2839

#### belfuse.com/power-solutions

