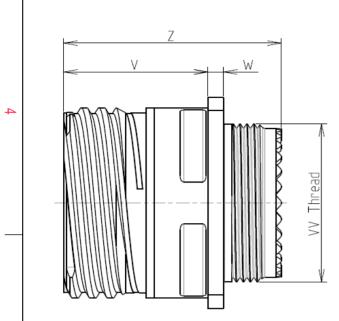

<b>—</b>	G	нт. П	m	D	0







LAYOUT SHOWN AS

Keying Shown as example

## CHARACTERISTICS

ယ

 $\sim$ 

-Mass

BASIC SERIES:

SHELL SIZE : 11

SHELL TYPE : Square Flange Receptacle

PLATING : K = Passivated

Н

CONTACT TYPE : Standard Crimp Contact

-Standard : Based on MIL-DTL-38999 Series III

-Shell Material : Stainless Steel -Shell Plating : Passivated -Insulator : Thermoplastic -Contacts : Copper Alloy -Seals & Grommet : Silicon Elastomer : Gold over copper Alloy 0.8µm minimum -Contact Plating -Durability : 500 Mating cycles -Delivered with Souriau contacts and Accessories : -65°C to +200°C -Temperature Range : 500 hours -Salt Spray

: 32.01 g ± 10%

8D 0

G

11

Κ

98

S

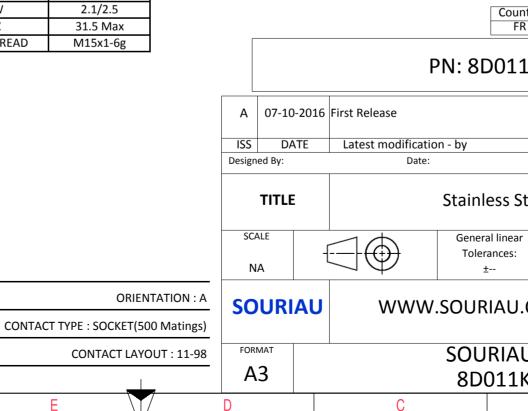
F

А

Connector dimension Dim Nominal 3.25±0.2 Р PP 4.93±0.2 20.62 R1 18.26 R2 S 26.2±0.3 V 20.83+0/-1.25 W 2.1/2.5 31.5 Max Ζ VV THREAD M15x1-6g

Е

SOURIAU shall not be liable for due to a use of the Products the Specifications issued by either (professional recomment



	Φ		A		
					4
S EXA	MPLE				3
whick of the dation untry R	non-conformit h does not co ne Parties or b n, technical no Jurisd	mply with by a third part			2
				MOD N°	
Stee	customer drawing				
ar		8	PROJECT 59		1
	COM This document is the property of SOURIAU it must not be reproduced or communicated without permission				
	DRG N° 8SA-C			SHEET 1/2	
	В		А		I

		۵	٣	m	D	0	
		Contact Layout					Panel Cutout
4	-×(	$ \begin{array}{c} & & & \\ & & & & \\ & & & \\ & & & & \\ & & & & \\ & & & & \\ & & & & \\ & & & & \\ & & & & \\ & & & & \\ & & & & \\ & & & & \\ & & & & \\ & & & & \\ & & & & \\ & & & & \\ & & & & \\ & & & & \\ & & & & \\ & & & & \\ & $			1	SQUARE FLANGE RECEPTACLE (1 REAR MOUNTING	
	Cont post ID A B C C D E F Sheli Arrangement Numb	tion         X-axis         Y-axis           (mm)         (mm)         (mm)           4         -0.00 (0.00)         +1.30 (3.30)           3         +1.30 (3.30)         +.000 (0.00)           2         +.065 (1.65)        113 (2.87)           2        065 (1.65)        113 (2.87)           2        130 (3.30)         +.000 (0.00)           4         +.000 (0.00)         +.000 (0.00)	1		¥ ∑ –		ØA ØI
	Shell         Arrangement         Numbrick           size         no.         conta           11         -98         6	acts contacts rating location					Dim
ى ن							ØA ØAA R1 ØT
						due to a use of the Specifications	ot be liable for any of the Products whi issued by either of onal recommendati
N							Country FR
						Р	N: 8D011K
					A 07-10-20 ISS DATE Designed By:	16 First Release Latest modification Date:	n - by
					TITLE		Stainless Ste
<u> </u>					SCALE NA		General linear Tolerances: ±
					SOURIA	U www.	SOURIAU.C
					FORMAT A3		SOURIAU 8D011K9
	Н	G	F	E	D	С	

