

- Precision engineered and manufactured
- Space saving design for high density packaging
- Micro pins are available in .017 (.43) to .080 (2.03) diameters
- · Ideal for mating with our standard line of micro jacks
- · Available for press-fit, swage or solder mounting
- · Custom micro pins manufactured to your specifications
- Other platings available upon request

SPECIFICATIONS

Material: Brass, ASTM-B16

Plating:

Gold: .000005 per MIL-G-45204 **Tin:** .000200 to .000300 per

MIL-T-10727, Type 1

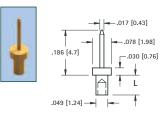
RoHS (RoHS Compliant)

DASH NUMBERS (L Dimension)

- -1 for .032 (.81) thick Board
- -2 for .062 (1.57) thick Board
- -3 for .093 (2.36) thick Board
- -4 for .125 (3.2) thick Board

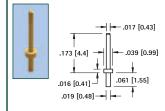
Example: 1967-1 for .032 (.81) thick Board 1967-2 for .062 (1.57) thick Board





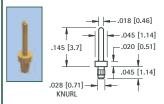
GOLD	TIN	L	Mtg. Hole
CAT. NO.	CAT. NO.	Length	Dia.
1967-1	1968-1	.051 (1.3)	.052
1967-2	1968-2	.082 (2.0)	(1.32)

.017 (.43) PIN - SOLDER MOUNT



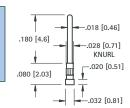
GOLD	TIN	Mtg. Hole
CAT. NO.	CAT. NO.	Dia.
1378-1	1379-1	.022 (.56)

.018 (.46) PIN - PRESS-FIT



GOLD	TIN	Mtg. Hole
CAT. NO.	CAT. NO.	Dia.
1986-1	1987-1	.026 (.66)

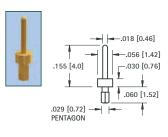
.018 (.46) PIN- PRESS-FIT



MATERIAL: Phosphor Bronze

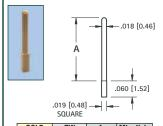
GOLD	TIN	Mtg. Hole
CAT. NO.	CAT. NO.	Dia.
1990-2	1991-2	.026 (.66)

.018 (.46) PIN - PRESS-FIT



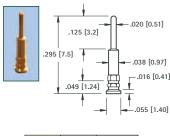
GOLD	TIN	Mtg. Hole
CAT. NO.	CAT. NO.	Dia.
1988-2	1989-2	.026 (.66)

.018 (.46) PIN - PRESS-FIT



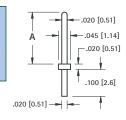
GULD	IIN	A	IVITG. Hole
CAT. NO.	CAT. NO.	Dim.	Dia.
	1994-2		
1993-2	1995-2	.140 (3.6)	(.56)

.020 (.51) PIN - PRESS-FIT



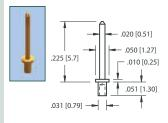
GOLD	TIN	Mtg. Hole
CAT. NO.	CAT. NO.	
1996-2	1997-2	.040 (1.01)

.020 (.51) PIN - SOLDER MOUNT



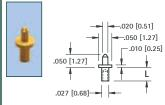
GULD	IIN	A	IVITG. Hole	
CAT. NO.	CAT. NO.	Dim.	Dia.	
1998-3	2000-3	.250 (6.4)	.024	
1999-3	2001-3	.425 (10.8)	(.61)	
				_

.020 (.51) PIN - SWAGE MOUNT



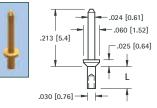
GOLD	TIN	Mtg. Hole
CAT. NO.	CAT. NO.	Dia.
1366-1	1367-1	.035 (.89)

.020 (.51) PIN - SWAGE MOUNT



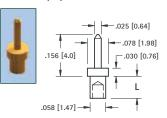
GOLD	TIN		Mtg. Hole
CAT. NO.	CAT. NO.	Length	Dia.
1372-1	1373-1	.051 (1.3)	.031
1372-2	1373-2	.082 (2.1)	(.78)

.024 (.61) PIN - SWAGE MOUNT



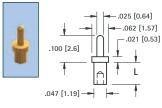
GOLD	TIN	L	Mtg. Hole
CAT. NO.	CAT. NO.	Length	Dia.
	1426-1		
1406-2	1426-2	.078 (1.9)	(.89)

.025 (.64) PIN - SWAGE MOUNT



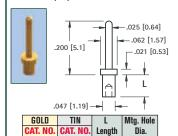
GOLD	TIN	L	Mtg. Hole
CAT. NO.			Dia.
1408-1	1428-1	.062 (1.6)	.062
1408-2	1428-2	.094 (2.4)	(1.57)

.025 (.64) PIN - SWAGE MOUNT



A		
CAT. NO. CAT. NO		Dia.
	.051 (1.3)	
1404-2 1424-2	.082 (2.1)	(1.32)

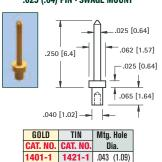
.025 (.64) PIN - SWAGE MOUNT



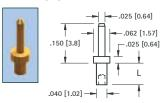
1407-1 1427-1 .051 (1.3)

1407-2 1427-2 .082 (2.1) (1.32)

.025 (.64) PIN - SWAGE MOUNT



.025 (.64) PIN - SWAGE MOUNT



GOLD	TIN		Mtg. Hole
CAT. NO.	CAT. NO.	Length	Dia.
1368-1	1369-1	.051 (1.3)	040
1368-2	1369-2	.082 (2.1)	.043 (1.09)
1368-3	1369-3	.113 (2.9)	(1.08)



(800) 221-5510 • kec@keyelco.com

.052