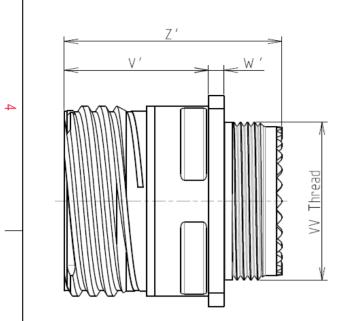
т	۵	н т	т	D	0







LAYOUT SHOWN AS

Keying Shown as example

L

С

CHARACTERISTICS

BASIC SERIES:

SHELL SIZE : 13

Н

SHELL TYPE : Square Flange Receptacle

CONTACT TYPE : Standard Crimp Contact

PLATING : J = Olive drab Cadmium

ယ

 \sim

-Standard : Based on MIL-DTL-38999 Series III

-Shell Material	: Composite			
-Shell Plating	: Olive drab Cadmium			
-Insulator	: Thermoplastic			
-Contacts	: Copper Alloy			
-Seals & Grommet	: Silicon Elastomer			
-Contact Plating	: Gold over copper Alloy 0.8µm minimum			
-Durability	: 500 Mating cycles			
-Delivered without Souriau contacts				
-Temperature Range	: -65°C to +175°C			
-Salt Spray	: 2000 hours			

8D 0

G

13

J

03

S

F

Connector	dimension
Dim	Nominal
Р	3.25±0.2
PP	4.93±0.2
R1	23.01
R2	20.62
S	28.6±0.3
V'	19.5+1.4/-0
W'	2.1/3.65
Ζ'	32 Max
/V THREAD	M18x1-6g

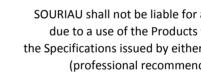
Delivered W/O Contacts


CONTACT LAYOUT : 13-03

CONTACT TYPE : SOCKET(500 Matings)

Е

ORIENTATION : C





	œ		A		
		1			
1		0			4
	k a				
					3
S EXA	AMPLE				J
s whic	non-conformit ch does not co	mply with			
	he Parties or b on, technical n		ty		
untry					
FR		Not Listed			2
310)3SCL				
				·	
	1			MOD N°	
		CUSTOME	R DRAWING		
site	Receptacl	e 8D seri	es		
ar :	NPRDS / PROJECT				
	859 This document is the property of				
J.CC	.COM SOURIAU it must not be reproduced or communicated without permission				
	DRG N°	commun		SHEET	
	SCL-C			1/2	
	В		А		-

	Ŧ	G	г	m	D	0	
		Contact Layout				Pa	anel Cutou
4		03 () () () () () () () () () () () () ()			ž	SQUARE FLANGE RECEPTACLE (TYPE 0) REAR MOUNTING	
	Ctc A B C	13-03 X Y 2.39 1.47 0 -2.79 -2.39 1.47				Dim	ØT
ω						ØA ØAA R1 ØT	
	+					SOURIAU shall not be lia due to a use of the Pr the Specifications issued b (professional reco	roducts wh by either of
N						PN: 81	Countr FR D013J
					A 14-10 ISS DA Designed By:	-2016 First Release TE Latest modification - by Date:	
					SCALE	Gene	mposite
-					SOURI		± RIAU.C
					FORMAT A3	8D	JRIAU 013J0
	Н	G	F	E \	D	C	

