

Please be informed that the data shown in this PDF Document is generated from our Online Catalog. Please find the complete data in the user's documentation. Our General Terms of Use for Downloads are valid (http://phoenixcontact.com/download)



Cable connector, straight, Screw locking, M17, Number of positions: 17, Type of contact: Socket, Crimp connection, shielded: yes, Cable diameter: 10 mm...12.5 mm

#### **Product Features**

- Consistent EMC protection for reliable connection solutions in the industrial environment
- Crimping connection: vibration- and temperature-resistant assembly
- Flexible use: reliably connect various cable diameters
- Molded designs with pre-assembled cables on one or both sides



## **Key Commercial Data**

Packing unit	1 pc
Custom tariff number	85366990
Country of origin	Germany

#### Technical data

#### General

Note	Order information: Order crimp contacts Ø 0.6 mm separately
Type of locking	Screw locking
Direction of rotation of contact chamber numbering	Standard
Coding	N
Contact connection method	Crimp connection
Type of contacts	Socket
Number of positions	17
Contact diameter of power contacts	0.6 mm
Nominal current per power contact at 25°C	3.6 A
Conductor entry	10 mm 12.5 mm
Pg housing screw connection	none



## Technical data

### Ambient conditions

Ambient temperature	-40 °C 125 °C
Degree of protection	IP67

## Specifications according to DIN EN 61984:2001

Installation height max.	3000 m
Nominal / operating voltage of power contacts	60 V
Rated surge voltage of power contacts	1.5 kV
Overvoltage category of power contacts	III
Degree of pollution of power contacts	3
Rated surge voltage of signal contacts	60 V
Overvoltage category of signal contacts	II
Degree of pollution of signal contacts	3

# Classifications

## eCl@ss

eCl@ss 4.0	272607xx
eCl@ss 4.1	27260701
eCl@ss 5.0	27260701
eCl@ss 5.1	27260701
eCl@ss 6.0	27260708
eCl@ss 7.0	27440312
eCl@ss 8.0	27440102

### **ETIM**

ETIM 3.0	EC001121
ETIM 4.0	EC001121
ETIM 5.0	EC002641

### UNSPSC

UNSPSC 6.01	43172015
UNSPSC 7.0901	43201404
UNSPSC 11	43172015
UNSPSC 12.01	43201404
UNSPSC 13.2	43201404

# Approvals

## Approvals



Approvals		
Approvals		
UL Recognized / cUL Recognized / EAC / cULus Rec	ognized	
Ex Approvals		
Approvals submitted		
Approval details		
UL Recognized <b>\$\)</b>		
	0.44.00	
mm²/AWG/kcmil Nominal current IN	0.14-0.6 1 A	
Nominal current in Nominal voltage UN	60 V	
TVOTTITIEST VOITAGE OTV		
cUL Recognized		
mm²/AWG/kcmil	0.14-0.6	
Nominal current IN	1 A	
Nominal voltage UN	60 V	
EAC		
cULus Recognized c Sus		

Drawings

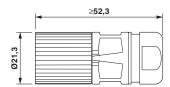


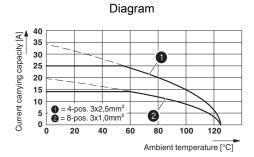
Schematic diagram

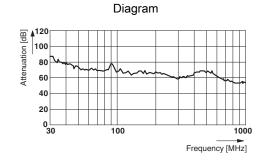


Connector pin assignment

Dimensional drawing







Phoenix Contact 2016 © - all rights reserved http://www.phoenixcontact.com