## SIEMENS

## Data sheet

## 3VA5195-6ED36-1AA0



circuit breaker 3VA5 UL frame 125 breaking capacity class H 65kA @ 480 V 3-pole, line protection TM210, FTFM, In=15A overload protection Ir=15A fixed short-circuit protection Ii=20 x In UL489 SB (naval), 50 deg. cel. cable connection on both sides

Model	
product brand name	SENTRON
product designation	Molded-case circuit breaker
product designation / according to UL file	HEAM
Product version	System protection
design of the load switch / according to UL 489 / Heating, Air Conditioning, and Refrigeration circuit breaker (HACR Type)	Yes
design of the load switch / according to UL 489 / High- Intensity-Discharge circuit breaker (HID Type)	Yes
design of the load switch / according to UL 489 / Switching Duty circuit breaker (SWD Type)	Yes
design of the overcurrent release	TM210
protection function of the overcurrent release	LI
number of poles	3
General technical data	
operating voltage / at AC / rated value	690 V
power loss [W] / maximum	10.6 W
Active power loss / for rated value of the current / at AC / in hot operating state / per pole	3.53 W
mechanical service life (switching cycles) / typical	20 000
Electrical endurance (switching cycles) / at AC-1 / at 380/415 V 50/60 Hz	8 000
Electrical endurance (switching cycles) / at AC-1 / at 690 V 50/60 Hz	4 000
electrical endurance (switching cycles) / at 480 V	8 000
electrical endurance (switching cycles) / at 600 V	4 000
Neutral conductors / upgradeable/retrofittable	No
ground-fault monitoring version	without
product function	
<ul> <li>communication function</li> </ul>	No
<ul> <li>other measurement function</li> </ul>	No
Net Weight	0.934 kg
Current	
marking / according to UL 489 / 100%-rated breaker	No
operational current	
• at 40 °C	15 A
• at 45 °C	15 A
● at 50 °C	14 A
● at 55 °C	14 A
● at 60 °C	14 A
• at 65 °C	14 A
• at 70 °C	14 A

Switching capacity according to IEC 60947	
switching capacity class of the circuit breaker	Н
design of short-circuit protection	For switching power values in DC networks, see the 3VA molded case
	circuit breaker device manual; link to be found under Service & Support
	in the last chapter
Switching capacity according to UL 489	
breaking capacity current	
● at 240 V ● at 480 V	150 kA 65 kA
• at 600 Y/347 V	25 kA
Adjustable parameters	20 MA
product feature / for L-tripping / selectable characteristic	No
function	
type of value list setting current (Ir) / for L-tripping / with I2t characteristic	Fest
reference value setting current (Ir) / for L-tripping / with I2t characteristic	x In
set values setting current (Ir) / for L-tripping / with I2t characteristic	1
adjustable response factor setting current (Ir) / for L- tripping / with I2t characteristic / minimum	1
adjustable response factor setting current (Ir) / for L- tripping / with I2t characteristic / maximum	1
adjustable response value setting current (Ir) / of the L-trip / with I2t characteristic / minimum	15 A
adjustable response value setting current (Ir) / of the L-trip / with I2t characteristic / maximum	15 A
type of value list delay time (tr) / for L-tripping / with I2t characteristic	Fest
reference value delay time (tr) / for L-tripping / with I2t characteristic	S
set values delay time (tr) / for L-tripping / with I2t characteristic	1
adjustable response value delay time (tr) / for L-tripping / with I2t characteristic / minimum	1 s
adjustable response value delay time (tr) / for L-tripping / with I2t characteristic / maximum	1 s
product feature / for S-tripping / independent of direction / selectable characteristic function	No
product feature / for I-tripping / can be switched on/off	No
design of I-trip / adjustable	No
reference value setting current (li) / for I-tripping	x In
set values setting current (li) / for I-tripping	20
adjustable response factor setting current (li) / for l- tripping / minimum	20
adjustable response factor setting current (li) / for l- tripping / maximum	20
adjustable response value setting current (li) / for I-tripping / minimum	300 A
adjustable response value setting current (li) / for I-tripping / maximum	300 A
product feature / for G-tripping / selectable characteristic function	No
product feature / with neutral conductor protection / can be switched on/off	No
product feature / with neutral conductor protection / adjustable	Yes
type of value list setting current (InN) / for N-tripping	St
reference value setting current (InN) / for N-tripping	x In
adjustable absolute value setting current (InN) / for N- tripping / minimum	0 A
adjustable absolute value setting current (InN) / for N- tripping / maximum	0 A
tripping characteristic / of the lower tolerance band	AK_3VA5_1_15A_TM2_SuMuH_uT
tripping characteristic / of the upper tolerance band	AK_3VA5_1_15A_TM2_SuMuH_oT
let-through energy characteristic / at 240 V	DE_3VA5_1_15A_TM_line u starter_3u4p_240V
let-through energy characteristic / at 415 V	DE_3VA5_1_15A_TM_line u starter_3u4p_415V
let-through energy characteristic / at 690 V	DE_3VA5_1_15A_TM_line u starter_3u4p_690V

EMC Declaration of Conformity $\widetilde{EKCM}$ $\widetilde{EG-Konf.}$ Marine / Shipping other	Marine / Shipping
EMC Declaration of Conformity	Marine / Shipping
Confirmation	Miscellaneous
combat vessels) / supplement SB General Product Approval	
certificate of suitability / as approval for NAVAL (no	Yes
during storage / maximum Certificates	80 °C
during operation / maximum     during storage / minimum	-40 °C
<ul> <li>during operation / minimum</li> <li>during operation / maximum</li> </ul>	-25 °C 70 °C
ambient temperature	
protection class IP / on the front	IP40
Environmental conditions	
product extension / optional / motor drive	Yes
number of CO contacts / for auxiliary contacts Accessories	0
Auxiliary circuit	0
type of electrical connection / for main current circuit	circular conductor terminal on both sides
arrangement of electrical connectors / for main current circuit	Front connection
Connections	Front connection
depth	70.5 mm
depth [in]	3.01 in 76.5 mm
Width	76.2 mm
conductor terminal, stranded	
width [in] Type of connectable conductor cross-section, round	3 in 1 x (14 AWG - 8 AWG)
Height	140 mm
height [in]	5.51 in
• trip indicator	No
voltage trigger	No
<ul><li>product component</li><li>undervoltage release</li></ul>	No
Mechanical Design	
Ground fault protection / tripping switchable / I2t=ON/OFF	No
dependent overload release / full-scale value	13 A
Adjustable response value current / Ig min. adjustable current response value current / of the current-	15 A 15 A
characteristic / at 690 V	
characteristic / at 415 V tripping characteristic / of the let-through current	DS_3VA5_1_15A_TM_line u starter_3u4p_690V
tripping characteristic / of the let-through current	DS_3VA5_1_15A_TM_line u starter_3u4p_415V
characteristic / at 240 V	
type of value list setting current (li) / for I-tripping tripping characteristic / of the let-through current characteristic / at 240 V	Fest DS_3VA5_1_15A_TM_line u starter_3u4p_240V





Information- and Downloadcenter (Catalogs, Brochures,...)

http://www.siemens.com/lowvoltage/catalogs

Industry Mall (Online ordering system)

https://mall.industry.siemens.com/mall/en/en/Catalog/product?mlfb=3VA5195-6ED36-1AA0

Service&Support (Manuals, Certificates, Characteristics, FAQs,...)

https://support.industry.siemens.com/cs/ww/en/ps/3VA5195-6ED36-1AA0

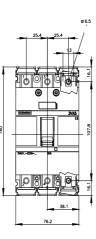
Image database (product images, 2D dimension drawings, 3D models, device circuit diagrams, ...) http://www.automation.siemens.com/bilddb/cax\_en.aspx?mlfb=3VA5195-6ED36-1AA0

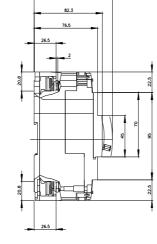
CAx-Online-Generator

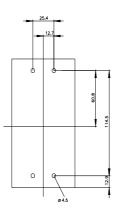
http://www.siemens.com/cax

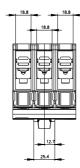
**Tender specifications** 

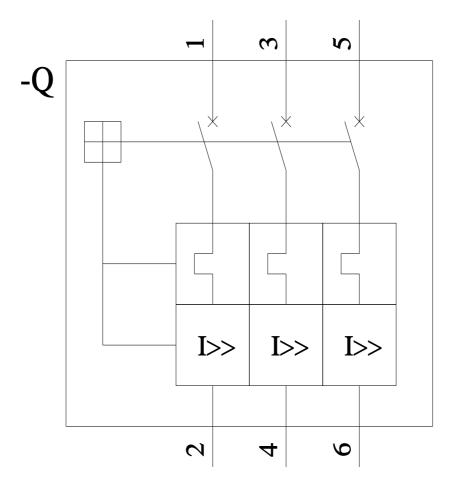
http://www.siemens.com/specifications

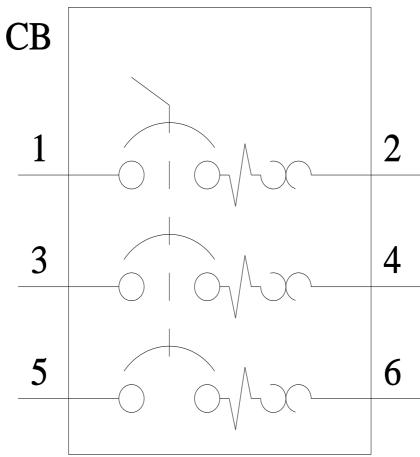












last modified:

7/15/2022 🖸