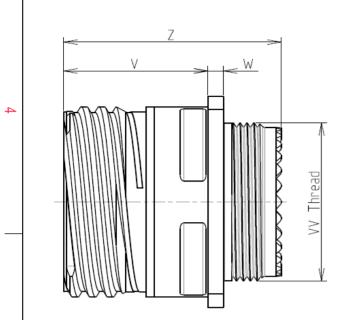
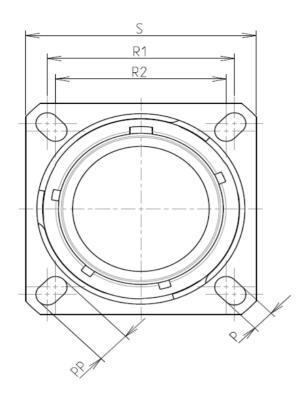

т	Ω	н п		0







LAYOUT SHOWN AS

Keying Shown as example

## CHARACTERISTICS

ယ

 $\sim$ 

-Mass

BASIC SERIES:

SHELL SIZE : 11

PLATING : S = Nickel

Н

SHELL TYPE : Square Flange Receptacle

CONTACT TYPE : Standard Crimp Contact

-Standard : Based on MIL-DTL-38999 Series III

-Shell Material : Stainless Steel : Nickel -Shell Plating -Insulator : Thermoplastic -Contacts : Copper Alloy : Silicon Elastomer -Seals & Grommet -Contact Plating : Gold over copper Alloy 0.8µm minimum -Durability : 500 Mating cycles -Delivered with Souriau contacts and Accessories : -65°C to +200°C -Temperature Range : 500 hours -Salt Spray

: 28.9 g ± 10%

8D 0

G

11

S

22

А

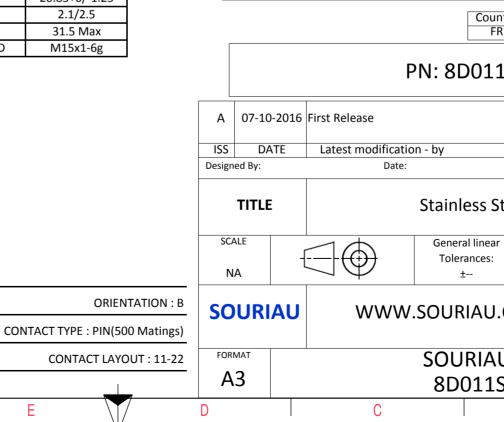
F

В

Connector dimension			
Dim	Nominal		
Р	3.25±0.2		
РР	4.93±0.2		
R1	20.62		
R2	18.26		
S	26.2±0.3		
V	20.83+0/-1.25		
W	2.1/2.5		
Z	31.5 Max		
VV THREAD	M15x1-6g		

Е

SOURIAU shall not be liable for due to a use of the Products the Specifications issued by either (professional recomment



ω		А			
				4	
AS EXAMPLE				3	
r any non-conformi s which does not co er of the Parties or I ndation, technical n untry Jurisc FR 1S22AB	mply with by a third part			2	
			MOD N°		
Steel Recepta	CUSTOMER DRAWING el Receptacle 8D series NPRDS / PROJECT 859				
J.COM	communicated without permission				
U DRG N° S22AB-C			SHEET 1/2		
B		A		J	
_					

		Contact Layout						Panel Cuto
		22*				SQUI	ARE FLANGE RECEPTACLE (TYP) REAR MOUNTING	
4	(	0 0 0						
	Ctc A B	4#22D 11-22 X Y 1.905 1.905 1.905						øt_
	C D	-1.905 -1.905						Dim ØA
ယ		-1.905 1.905	]					ØAA R1
								ØТ
							SOURIAU shall not due to a use of t the Specifications iss (professiona	he Products w
N								Coun <sup>®</sup> FR
							PN	:8D011
					A ISS		First Release Latest modification - Date:	by
						TITLE		tainless St
<u> </u>						CALE	$\exists \bigoplus$	General linear Tolerances: ±
					SC	DURIAU	WWW.So	
					A	RMAT <b>\3</b>		OURIAU 8D0115
	Н	G	F	E	D		С	

Т

ш

т

G

0

