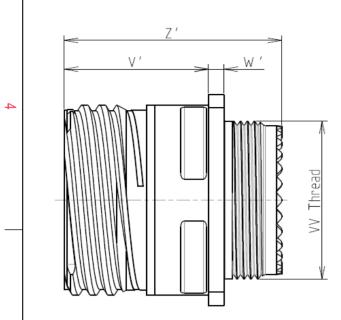
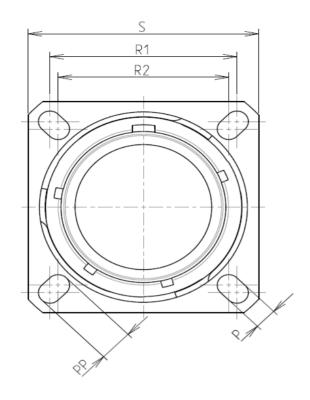
т	۵	н п	m	O







LAYOUT SHOWN AS

Keying Shown as example

CHARACTERISTICS

ယ

 \sim

-Mass

BASIC SERIES:

SHELL SIZE : 11

Н

SHELL TYPE : Square Flange Receptacle

CONTACT TYPE : Standard Crimp Contact

PLATING : J = Olive drab Cadmium

-Standard : Based on MIL-DTL-38999 Series III

1	-Shell Material	: Composite		
	-Shell Plating	: Olive drab Cadmium		
	-Insulator	: Thermoplastic		
	-Contacts	: Copper Alloy		
	-Seals & Grommet	: Silicon Elastomer		
	-Contact Plating	: Gold over copper Alloy 0.8µm minimum		
	-Durability	: 500 Mating cycles		
	-Delivered without Souriau contacts			
	-Temperature Range	: -65℃ to +175℃		
	-Salt Spray	: 2000 hours		

: 9.5 g ± 10%

8D 0

G

11

J

05

Ρ

F

E L

Connector dimension		
Dim	Nominal	
Р	3.25±0.2	
PP	4.93±0.2	
R1	20.62	
R2	18.26	
S	26.2±0.3	
۷'	19.5+1.4/-0	
W'	2.1/3.65	
Ζ'	32 Max	
VV THREAD	M15x1-6g	

Delivered W/O Contacts


CONTACT LAYOUT : 11-05

CONTACT TYPE : PIN(500 Matings)

Е

ORIENTATION : E

SOURIAU shall not be liable for due to a use of the Products the Specifications issued by either (professional recommend



any non-conformity or damage swhich does not comply with er of the Parties or by a third party idation, technical notice.) <u>intry Jurisdiction & Control List</u> R Not Listed 1JO5PEL CUSTOMER DRAWING Site Receptacle 8D series
any non-conformity or damage 3 sexAMPLE 3 any non-conformity or damage 3 which does not comply with 3 er of the Parties or by a third party 3 mtry Jurisdiction & Control List TR Not Listed 1J05PEL MOD N° Customer Drawing MOD N° Site Receptacle 8D series 359 ar NPRDS / PROJECT 859 1
any non-conformity or damage 3 sexAMPLE 3 any non-conformity or damage 3 which does not comply with 3 er of the Parties or by a third party 3 mtry Jurisdiction & Control List TR Not Listed 1J05PEL MOD N° Customer Drawing MOD N° Site Receptacle 8D series 359 ar NPRDS / PROJECT 859 1
S EXAMPLE any non-conformity or damage s which does not comply with er of the Parties or by a third party adation, technical notice.) antry Jurisdiction & Control List TR Not Listed 1J05PEL MOD N° CUSTOMER DRAWING Site Receptacle 8D series ar NPRDS / PROJECT 859
S EXAMPLE any non-conformity or damage s which does not comply with er of the Parties or by a third party adation, technical notice.) antry Jurisdiction & Control List TR Not Listed 1J05PEL MOD N° CUSTOMER DRAWING Site Receptacle 8D series ar NPRDS / PROJECT 859
s which does not comply with er of the Parties or by a third party indation, technical notice.) <u>untry Jurisdiction & Control List</u> <u>FR Not Listed</u> 2 1JO5PEL <u>MOD N°</u> <u>CUSTOMER DRAWING</u> Site Receptacle 8D series ar NPRDS / PROJECT 859 1
IJO5PEL 2 MOD N° MOD N° CUSTOMER DRAWING Site Receptacle 8D series ar NPRDS / PROJECT 859
MOD N° CUSTOMER DRAWING Site Receptacle 8D series ar NPRDS / PROJECT 859
CUSTOMER DRAWING Site Receptacle 8D series ar NPRDS / PROJECT 859 1
site Receptacle 8D series
859
1
THIS OCCUMENT IS THE MONENTY OF
J.COM it must not be reproduced or communicated without permission
UDRG N° SHEET
J05PEL-C 1/2
BA

	τ	Q	г п	m	D	0	
		Contact Layout				F	anel Cutou
4	x-	$ \begin{array}{c} \bullet & \bullet \\ \bullet \\$			ī	SQUARE FLANGE RECEPTACLE (TYPE 0) REAR MOUNTING	
	Cont positi ID A B B C C D E Shell Arrangement Num size no. con	Jon (mm) X-axis (mm) Y-axis (mm) +.065 (1.65) +.056 (1.42) +.113 (2.87) 065 (1.65) 000 (0.00) 130 (3.30) 113 (2.87) 065 (1.65) 065 (1.65) +.056 (1.42)]		2		ØT_
ى	11 -5]			Dim ØA ØAA R1 ØT	
						SOURIAU shall not be lia due to a use of the P the Specifications issued b (professional reco	roducts wh by either of
N							Country FR D011J
					A 06-10	-2016 First Release	
					ISS DA Designed By:	TE Latest modification - by Date:	
					TITLE		mposite
<u> </u>					SCALE NA	-[- (-[-]) Tole	eral linear erances: ±
					SOURI	AU WWW.SOU	RIAU.C
					FORMAT A3		JRIAU 011J0
l	Н	G	F	E	D	С	

